Technical sheet:

MLA-T 516-75 H





	MLA-T 516-75 H Gleated off July 31, 2025 at 9.25	/ I IVI C
Capacities	Metric	
Static tipping load with bucket (straight)	3535 kg	
Static tipping load with forks (straight)	2732 kg	
Static tipping load with forks (full turn)	2000 kg	
Max. payload with forks as per EN 474-3 (80%)	1600 kg	
Max. height of bucket pivot point	h35 5.03 m	
Max. lifting height (below forks)	h3 4.84 m	
Maximum outreach	3.30 m	
Weight and dimensions		
Jnladen weight (with forks) with 4-post canopy	5543 kg	
Overall width of 4 posts canopy	b22 1.28 m	
Overall cab width	b4 1.28 m	
Overall height with 4 posts canopy	h38 2.48 m	
Articulation angle	a19 44°	
Overall width less bucket	b1 1.74 m	
Overall length - Less Bucket	12 4.95 m	
Ground clearance	m4 0.31 m	
Engine		
Engine brand	Deutz	
Engine model	TD 3.6 L4	
Engine norm	Stage V, Tier 4	
Number of cylinders / Capacity of cylinders	4 - 3600 cm ³	
.C. Engine power rating / Power	74.30 Hp / 55.40 kW	
Max. torque / Engine rotation	330 Nm / 1600 rpm	
Engine cooling system	2 radiators water + hydraulic oil	
Transmission	2 idulation industry injuration on	
Fransmission type	Hydrostatic	
Number of gears (forward / reverse)	2/2	
Max. travel speed (may vary according to applicable regulations)	30 km/h	
Travel speed (laden)	20 km/h	
Differential lock	Front and rear locking of the mach	ine
Parking brake	Manual	
	Hydraulic drum brake on front axle, acting on al	
Service brake	wheels	g 0 u
lydraulics		
lydraulic pump type	Gear pump	
Hydraulic flow - Pressure	70 I/min / 200 bar	
ligh-Flow Option (I/min)	110 l/min	
Orive hydraulic system pressure	380 bar	
Fank capacities		
tydraulic oil	741	
- Fuel tank	102	
Noise and vibration		
Vibration on hands/arms	< 2.50 m/s²	
Miscellaneous		
Cab certification	ROPS - FOPS cab (level 1)	

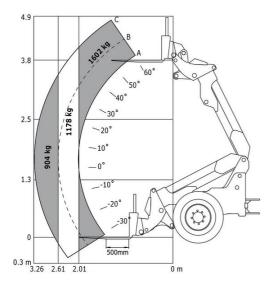
Options / Finishing

S: Standard / O: Optional / -: Not available

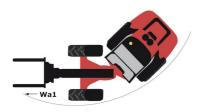
	Essential	Classic	Premium
Lifting function			
Attachment hydraulic line	S	S	S
Boom suspension	0	0	S
Easy Connect System (ECS)	S	-	-
Hydraulic attachment locking	S	S	S
Operator station			
Adjustable and telescopic steering column	S	S	S
Air conditioning with manual adjustment	-	-	S
Air prefilter	S	-	-
Air suspension seat	<u> </u>	0	S
Canopy	S	-	-
Closed cab with heating			S
Floor mat	S	S	S
Manual air conditioning		0	
Suspension Seat - Mechanical	S		-
Tuner car radio - 50W		S	S
Motorization/Power			
Continuous flow hydraulics	S	S	S
Hand throttle	S	S	S
Self cleaning air prefilter	-	S	S
Speed control	0	0	S
Third speed	0	0	S
Lighting			
Complete road lighting	0	-	S
Front and rear LED work lights on cab (x4 : 2 front + 2 rear)	0	0	S
Front and rear work lights on cab (x4)	S/0**	S	-

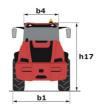
MLA-T 516-75 H - Load chart

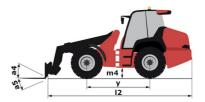
Machine on tires with forks - Load chart compliant with EN 474-3 (80%) Metric



MLA-T 516-75 H - Dimensional drawing











Head Office

B.P. 249 - 430 rue de l'Aubinière 44150 Ancenis Cedex - France Tel: +33 (0)2 40 09 10 11 - Fax: +33 (0)2 40 09 10 97 www.manitou.com



This publication provides a description of the configuration versions and options for Manitou products, which may differ for equipment. The equipment presented in this brochure may be part of a series, as an option, or it may not be available, depending on the versions. Manitou reserves the right, at any time and without notice, to amend the specifications described and represented. The specifications provided do not bind the manufacturer. For more details, please contact your Manitou agent. This is not a contractually binding document. The presentation of the products is not contractually binding. List of specifications non-exhaustive. The logos as well as the visual identity of the company are owned by Manitou and cannot be used without authorisation. All rights reserved. The photos and diagrams contained in this brochure are only provided for consultation and information purposes.

MANITOU BF SA - Limited company with board of directors - Share capital: 39,668,399 euros - 857 802 508 RCS Nantes