Technical sheet:

MLA-T 516-75 H





	MLA-T 516-75 H UI	eated on 13 May 2024 at 4:45:47 PM	
Capacities		Metric	
Static tipping load with bucket (straight)		3535 kg	
Static tipping load with forks (straight)		2732 kg	
Static tipping load with forks (full turn)		2000 kg	
Max. payload with forks as per EN 474-3 (80%)		1600 kg	
fax. height of bucket pivot point	h35	5.03 m	
flax. lifting height (below forks)	h3	4.84 m	
Max. outreach		3.30 m	
/eight and dimensions			
nladen weight (with forks) with 4-post canopy		5543 kg	
verall width of 4 posts canopy	b22	1.28 m	
verall cab width	b4	1.28 m	
verall height with 4 posts canopy	h38	2.48 m	
rticulation angle	a19	44 °	
verall width less bucket	b1	1.74 m	
verall length - Less Bucket	12	4.95 m	
round clearance	m4	0.31 m	
ngine		0.51111	
ngine brand		Deutz	
ngine model		TD 3.6 L4	
ngine model		Stage V, Tier 4	
umber of cylinders / Capacity of cylinders		4 - 3600 cm ³	
C. Engine power rating / Power		74.30 Hp / 55.40 kW	
fax. torque / Engine rotation		330 Nm / 1600 rpm	
ngine cooling system ransmission		2 radiators water + hydraulic oil	
		Undrostotio	
ransmission type		Hydrostatic	
umber of gears (forward / reverse)		2 / 2	
lax. travel speed (may vary according to applicable regulations)		30 km/h	
ravel speed (laden)		20 km/h	
ifferential lock		Front and rear locking of the machine	
arking brake		Manual	
ydraulics			
ydraulic pump type		Gear pump	
lydraulic flow - Pressure		70 l/min / 200 bar	
igh-Flow Option (I/min)		110 l/min	
rive hydraulic system pressure		380 bar	
ank capacities			
ydraulic oil		74 I	
uel tank		102 l	
oise and vibration			
ibration to whole hand/arm		< 2.50 m/s²	
Miscellaneous			
Safety cab homologation		ROPS - FOPS level 1 cab	

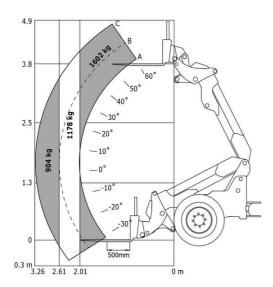
Options / Finishing

S : Standard / O : Optional / - : Not available

	Essential	Classic	Premium
Lifting function			
Attachment hydraulic line	S	S	S
Boom suspension	0	0	S
Easy Connect System (ECS)	S	-	
Hydraulic attachment locking	S	S	S
Operator station			
Adjustable and telescopic steering column	S	S	S
Air conditioning with manual adjustment	-	-	S
Air prefilter	S	-	-
Air suspension seat	-	0	S
Canopy	S	-	-
Closed cab with heating	-	•	S
Floor mat	S	S	S
Manual air conditioning	-	0	-
Suspension Seat - Mechanical	S	-	-
Tuner car radio (50 W)	-	S	S
Motorization/Power			
Continuous flow hydraulics	S	S	S
Hand throttle	S	S	S
Self cleaning air prefilter	-	S	S
Speed control	0	0	S
Third speed	0	0	S
Lighting			
Complete road lighting	0	-	S
Front and rear LED work lights on cab (x4: 2 front + 2 rear)	0	0	S
Front and rear work lights on cab (x4)	S/0**	S	-

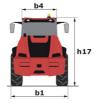
MLA-T 516-75 H - Load chart

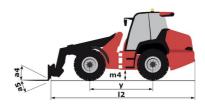
Machine on tyres with forks - Load chart compliant with EN 474-3 (80%) Metric



MLA-T 516-75 H - Dimensional drawing











Head Office

B.P. 249 - 430 rue de l'Aubinière 44150 Ancenis Cedex - France Tel: +33 (0)2 40 09 10 11 - Fax: +33 (0)2 40 09 10 97 www.manitou.com



This publication provides a description of the configuration versions and options for Manitou products, which may differ for equipment. The equipment presented in this brochure may be part of a series, as an option, or it may not be available, depending on the versions. Manitou reserves the right, at any time and without notice, to amend the specifications described and represented. The specifications provided do not bind the manufacturer. For more details, please contact your Manitou agent. This is not a contractually binding document. The presentation of the products is not contractually binding. List of specifications non-exhaustive. The logos as well as the visual identity of the company are owned by Manitou and cannot be used without authorisation. All rights reserved. The photos and diagrams contained in this brochure are only provided for consultation and information purposes.

MANITOU BF SA - Limited company with board of directors - Share capital: 39,668,399 euros - 857 802 508 RCS Nantes