Technical sheet:

260 TJ+ ST5



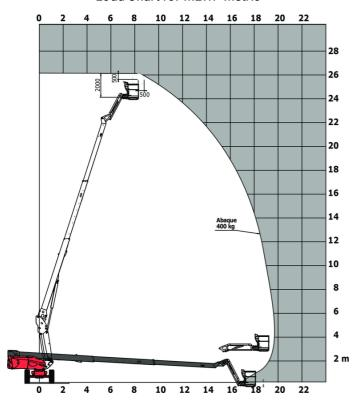


	260 TJ+ ST5	Created on May 4, 2024 at 10:31:08 PM UTC
Capacities		Metric
Working height	h21	25.89 m
Floor height (access)	h20	0.48 m
Platform height	h7	23.89 m
Max. outreach		19.70 m
Pendular arm rotation (top / bottom)		+70.30 ° / -63 °
Platform capacity	Q	408 kg
Turret rotation		360 °
Platform rotation (right / left)		90 ° / 90 °
Number of people (indoor / outdoor)		3 / 3
Weight and dimensions		
Platform weight*		16400 kg
Platform dimensions (length x width)	lp / ep	2.30 m x 0.90 m
Overall length	I1	10.84 m
Overall width	b1	2.48 m
Overall height	h17	2.71 m
Overall length (stowed)	19	7.88 m
Overall height (stowed)	h18	2.80 m
Jib length	l13	2.40 m
Counterweight offset (turret at 90°)	a7	1.43 m
External turning radius	Wa3	4.35 m
Ground clearance at centre of wheelbase	m2	0.42 m
Wheelbase	y	2.80 m
Performances	y	2.00 111
Drive speed - stowed		4.50 km/h
Drive speed - raised		0.80 km/h
Gradeability		35 %
Permissible leveling		4°
Wheels		4
		Solid Tires Cured-On
Tires type Standard tires		1025 x 365 mm
Drive wheels (front / rear)		2 / 2 2 / 2
Steering wheels (front / rear)		
Braking wheels (front / rear)		2 / 2
Engine/Battery Engine brand / model		Yanmar - 4TNV88C
5		
Engine norm		Stage V
I.C. Engine power rating / Power		46 Hp / 34.30 kW
Miscellaneous		
Ground Pressure		21.30 dan/cm2
Hydraulic Pressure		400 bar
Hydraulic tank capacity		941
Fuel tank		76 I
Noise to environment (LwA)		< 105 dB
Standards compliance This machine is in compliance with:		European directives: 2006/42/EC- Machinery (revised EN280:2013) - 2004/108/EC (EMC) - 2006/95/EC (Low voltage)
		2000/93/EU (Low voitage)

^{*}Varies according to options and standards of the country to which the machine is delivered ** According to "REDUCE cycle" $\,$

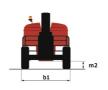
260 TJ+ ST5 - Load chart

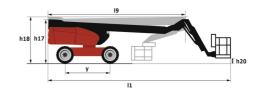
Load Chart for MEWP Metric



260 TJ+ ST5 - Dimensional drawing







Equipment

230V Predisposition

4 simultaneous movements

4 wheel drive

4 wheel steer with crab mode

Audible alarm and illuminated indicator lamp (leveling, overload, lowering)

Backup electrical pump

Connected machine

Continuous turret rotation

Differential locking on rear axle

Easy Manager

Electronic platform compensation

Emergency stop button in platform and on frame

Engine mounted on sliding platform

Engine with DPF

Front axle with limited slip

Fuel gauge with low level indicator

Hour meter

Integrated diagnostic assistance

LED rotating beacon

Large basket with three entries

Operator presence pedal

Oscillating front axle

Remote control for transport

Stop & Go system

Turret orientation information

X Y function

Optional

Additional storage boxes

Battery blanket

Battery charger

Battery cut-off Biodegradable hydraulic oil - Grade 32

Engine Block Heater

Hydraulic oil heater

Key lock on fuel tank

Large basket 2.30m with lateral door

Narrow basket 1.80m

Non-marking tyres

On-board generator (3,5 or 5 kW)

Panel cradle

Pipe cradle

Safety kit - Hamess + helmet

Safety valve

Secondary Protection System (SPS)

Socket 230 V + differential circuit breaker

Spark arrester

Working light





Head Office

B.P. 249 - 430 rue de l'Aubinière 44150 Ancenis Cedex - France Tel: +33 (0)2 40 09 10 11 - Fax: +33 (0)2 40 09 10 97 www.manitou.com



This publication provides a description of the configuration versions and options for Manitou products, which may differ for equipment. The equipment presented in this brochure may be part of a series, as an option, or it may not be available, depending on the versions. Manitou reserves the right, at any time and without notice, to amend the specifications described and represented. The specifications provided do not bind the manufacturer. For more details, please contact your Manitou agent. This is not a contractually binding document. The presentation of the products is not contractually binding. List of specifications non-exhaustive. The logos as well as the visual identity of the company are owned by Manitou and cannot be used without authorisation. All rights reserved. The photos and diagrams contained in this brochure are only provided for consultation and information purposes.

MANITOU BF SA - Limited company with board of directors - Share capital: 39,668,399 euros - 857 802 508 RCS Nantes