Technical sheet:

# MT-X 1840 A



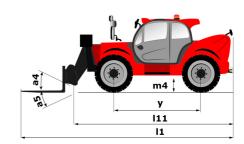


	мт-х 1840 A Created on August 12, 2025 at 8:51 PM L
Capacities	Metric
Max. capacity	4000 kg
Max. lifting height	17.55 m
Maximum outreach	9.60 m
Breakout force with bucket	8400 daN
Veight and dimensions	
Overall length to carriage	l11 6.16 m
ength to face of forks	l2 6.27 m
verall width	b1 2.42 m
Overall height	h17 2.45 m
Vheelbase	y 3.07 m
Fround clearance	m4 0.37 m
Overall cab width	b4 0.89 m
Tilt-up angle	a4 12 °
Tilt-down angle	a5 114°
external turning radius (over tyres)	Wa1 3.94 m
	12560 kg
Overall weight	
Inladen weight (with man basket)	12560 kg
ires type	Pneumatic
Standard tires	Alliance 400/80 - 24 - 162A8
orks length / width / section	I / e / s 1200 mm x 125 mm x 50 mm
Performances	
ifting	18 s
owering	14.40 s
extension	17.90 s
Retraction	16.50 s
Crowd	5.10 s
Dump	4 s
Engine	
ingine brand	Perkins
Engine norm	Stage IIIA
Max. fuel sulphur content	5000 ppm
Engine model	1104D-44TA
Number of cylinders / Capacity of cylinders	4 - 4400 cm <sup>3</sup>
.C. Engine power rating - Power	101 Hp / 74.50 kW
Max. torque / Engine rotation	400 Nm @ 1400 rpm
Orawbar pull (Laden)	10000 daN
Transmission	10000 duit
Fransmission type	Torque converter
Number of gears (forward / reverse)	4 / 4
	4 / 4 24.90 km/h
Max. travel speed	
Parking brake	Automatic Negative Hand-brake
Service brake	Oil-immersed multi-discs braking on front & rea axles
lydraulics	
lydraulic pump type	Gear pump
Hydraulic flow / Pressure	167 l/min-265 bar
Fank capacities	107 I/IIIII-203 Dai
ingine oil	11.40
Hydraulic oil	1351
Hydraulic tank capacity	1751
uel tank	140
loise and vibration	
loise at driving position (LpA)	82 dB
loise to environment (LwA)	105 dB
fibration on hands/arms	< 2.50 m/s <sup>2</sup>
Compatible platform	
Platform capacity	Q 1000 kg
lumber of people	3
Platform dimensions (length x width)	lp / ep 5000 m x 1200 m
Platform weight*	1150 kg
Miscellaneous	
Steering wheels (front / rear)	2/2
Drive wheels (front / rear)	2/2
Cab certification	Cabin ROPS - FOPS level 2

## MT-X 1840 A - Dimensional drawing

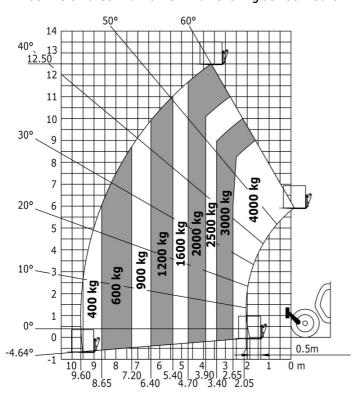




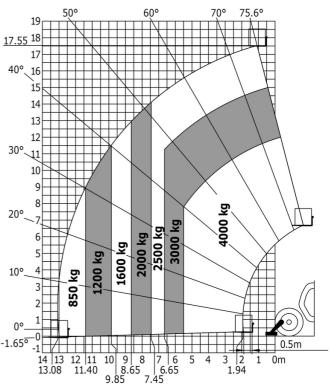


### MT-X 1840 A - Load chart

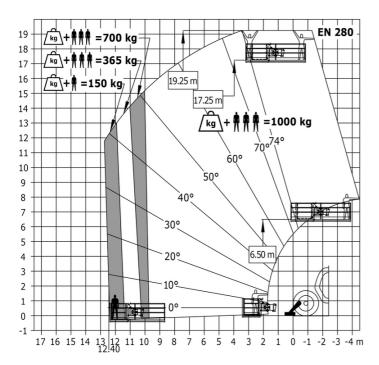
Machine on tires with forks - with levelling device Metric



#### Machine on lowered stabilisers with forks Metric



## Machine on stabilisers with Man basket Metric







#### **Head Office**

B.P. 249 - 430 rue de l'Aubinière 44150 Ancenis Cedex - France Tel: +33 (0)2 40 09 10 11 - Fax: +33 (0)2 40 09 10 97 www.manitou.com



This publication provides a description of the configuration versions and options for Manitou products, which may differ for equipment. The equipment presented in this brochure may be part of a series, as an option, or it may not be available, depending on the versions. Manitou reserves the right, at any time and without notice, to amend the specifications described and represented. The specifications provided do not bind the manufacturer. For more details, please contact your Manitou agent. This is not a contractually binding document. The presentation of the products is not contractually binding. List of specifications non-exhaustive. The logos as well as the visual identity of the company are owned by Manitou and cannot be used without authorisation. All rights reserved. The photos and diagrams contained in this brochure are only provided for consultation and information purposes.

MANITOU BF SA - Limited company with board of directors - Share capital: 39,668,399 euros - 857 802 508 RCS Nantes