Technical sheet:

# MT-X 1840 A

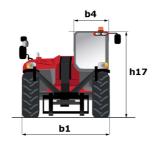


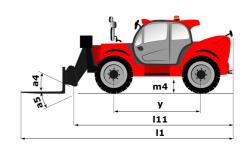


	MT-X 1840 A Created on August 13, 2025 at 12:28 AM
Capacities	Metric
Max. capacity	4000 kg
Max. lifting height	17.55 m
Maximum outreach	9.60 m
Breakout force with bucket	8400 daN
Weight and dimensions	
Overall length to carriage	l11 6.16 m
ength to face of forks	l2 6.27 m
Overall width	b1 2.42 m
Overall height	h17 2.45 m
Vheelbase	y 3.07 m
Ground clearance	m4 0.37 m
Overall cab width	b4 0.89 m
Filt-up angle	a4 12 °
ilt-down angle	a5 114°
External turning radius (over tyres)	Wa1 3.94 m
Overall weight	12560 kg
Jnladen weight (with man basket)	12560 kg
ires type	Pneumatic
Standard tires	Alliance 400/80 - 24 - 162A8
orks length / width / section	I / e / s 1200 mm x 125 mm x 50 mm
Performances	1, 2, 3
ifting	18 s
owering	14.40 s
Extension	17.90 s
Retraction	16.50 s
Crowd	5.10 s
Dump	4 s
Engine	
Engine brand	Perkins
Engine norm	Stage IIIA
Max. fuel sulphur content	5000 ppm
Engine model	1104D-44TA
Number of cylinders / Capacity of cylinders	4 - 4400 cm <sup>3</sup>
.C. Engine power rating - Power	101 Hp / 74.50 kW
Max. torque / Engine rotation	400 Nm @ 1400 rpm
Orawbar pull (Laden)	10000 daN
Transmission	10000 duit
Fransmission type	Torque converter
Number of gears (forward / reverse)	4 / 4
Max. travel speed	24.90 km/h
Parking brake	Automatic Negative Hand-brake
•	Oil-immersed multi-discs braking on front & re
Service brake	axles
-lydraulics	
lydraulic pump type	Gear pump
Hydraulic flow / Pressure	167 l/min-265 bar
Fank capacities	
Engine oil	11.40
lydraulic oil	135 l
Hydraulic tank capacity	175
uel tank	140 l
Voise and vibration	
Noise at driving position (LpA)	82 dB
Noise to environment (LwA)	105 dB
/ibration on hands/arms	< 2.50 m/s²
Compatible platform	
Platform capacity	Q 1000 kg
Number of people	3
Platform dimensions (length x width)	lp / ep 5000 m x 1200 m
Platform weight*	1150 kg
Miscellaneous	
Steering wheels (front / rear)	2/2
Orive wheels (front / rear)	2/2
Cab certification	Cabin ROPS - FOPS level 2

## MT-X 1840 A - Dimensional drawing





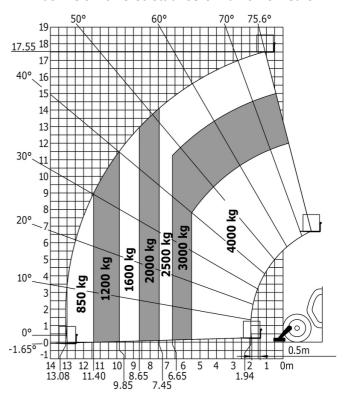


### MT-X 1840 A - Load chart

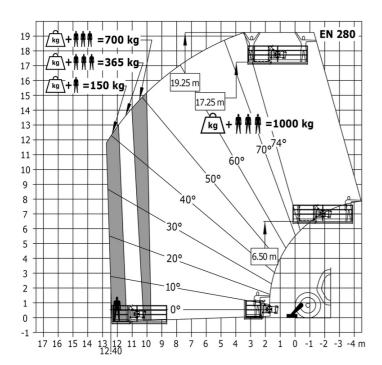
Machine on tires with forks - with levelling device Metric

### 14 40° 13 12 11 10 30° 9 8 7 20° 6 4 10° 3 2 0° 0 10° 3 2 0° 0 10° 3 2 0° 0 10° 3 2 0° 0 10° 3 2 0° 0 10° 3 2 10° 0

### Machine on lowered stabilisers with forks Metric



## Machine on stabilisers with Man basket Metric







### **Head Office**

B.P. 249 - 430 rue de l'Aubinière 44150 Ancenis Cedex - France Tel: +33 (0)2 40 09 10 11 - Fax: +33 (0)2 40 09 10 97 www.manitou.com



This publication provides a description of the configuration versions and options for Manitou products, which may differ for equipment. The equipment presented in this brochure may be part of a series, as an option, or it may not be available, depending on the versions. Manitou reserves the right, at any time and without notice, to amend the specifications described and represented. The specifications provided do not bind the manufacturer. For more details, please contact your Manitou agent. This is not a contractually binding document. The presentation of the products is not contractually binding. List of specifications non-exhaustive. The logos as well as the visual identity of the company are owned by Manitou and cannot be used without authorisation. All rights reserved. The photos and diagrams contained in this brochure are only provided for consultation and information purposes.

MANITOU BF SA - Limited company with board of directors - Share capital: 39,668,399 euros - 857 802 508 RCS Nantes