Technical sheet :

MT-X 1840 A

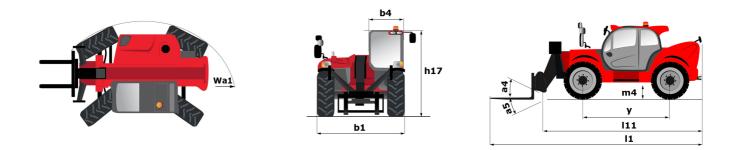




17-x 1840 a Cr	eated on	August 2.	2025 at	1:30	AM I	υιι
-----------------------	----------	-----------	---------	------	------	-----

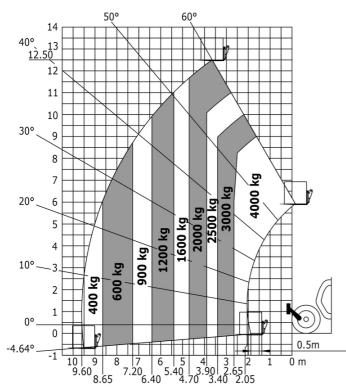
Capacities	Metric
Aax. capacity	4000 kg
Aax. lifting height	17.55 m
Aaximum outreach	9.60 m
Breakout force with bucket	8400 daN
Veight and dimensions	
Overall length to carriage	l11 6.16 m
ength to face of forks	l2 6.27 m
)verall width	b1 2.42 m
Overall height	h17 2.45 m
Vheelbase	y 3.07 m
Sround clearance	m4 0.37 m
)verall cab width	b4 0.89 m
ïlt-up angle	a4 12 °
ïlt-down angle	a5 114 °
ixternal turning radius (over tyres)	Wa1 3.94 m
)verall weight	12560 kg
Inladen weight (with man basket)	12560 kg
ïres type	Pneumatic
tandard tires	Alliance 400/80 - 24 - 162A8
orks length / width / section	l / e / s 1200 mm x 125 mm x 50 mm
Performances	
ifting	18 s
owering	14.40 s
ixtension	17.90 s
Retraction	16.50 s
Crowd	5.10 s
Dump	4 s
Engine	
Engine brand	Perkins
Engine norm	Stage IIIA
Max. fuel sulphur content	5000 ppm
ngine model	1104D-44TA
Number of cylinders / Capacity of cylinders	4 - 4400 cm³
.C. Engine power rating - Power	101 Hp / 74.50 kW
Max. torque / Engine rotation	400 Nm @ 1400 pm
Drawbar pull (Laden)	10000 daN
Fransmission	
Fransmission type	Torque converter
	4 / 4
Number of gears (forward / reverse)	
Max. travel speed	24.90 km/h
Parking brake	Automatic Negative Hand-brake
Service brake	Oil-immersed multi-discs braking on front & re axles
lydraulics	
łydraulic pump type	Gear pump
lydraulic flow / Pressure	167 l/min-265 bar
ank capacities	
ingine oil	11.40
lydraulic oil	135 I
łydraulic tank capacity	175 I
uel tank	140 l
loise and vibration	
loise at driving position (LpA)	82 dB
Noise to environment (LWA)	105 dB
fibration on hands/arms	< 2.50 m/s²
Compatible platform	
latform capacity	Q 1000 kg
lumber of people	3
Platform dimensions (length x width)	lp / ep 5000 m x 1200 m
Platform weight*	1150 kg
Miscellaneous	
Steering wheels (front / rear)	2/2
Drive wheels (front / rear)	2/2
Cab certification	Cabin ROPS - FOPS level 2
Controls	JSM

MT-X 1840 A - Dimensional drawing

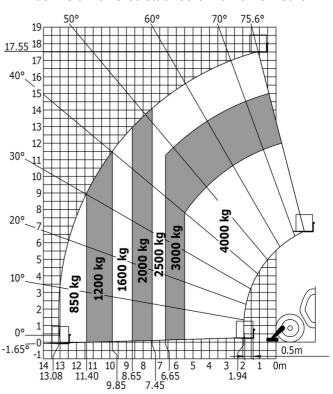


MT-X 1840 A - Load chart

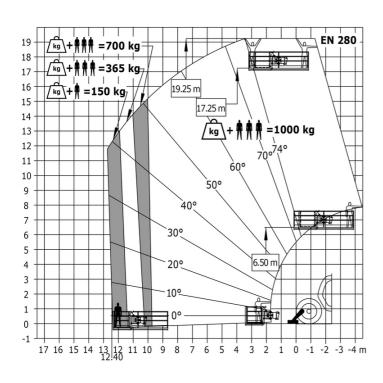
Machine on tires with forks - with levelling device Metric



Machine on lowered stabilisers with forks Metric



Machine on stabilisers with Man basket Metric





Head Office B.P. 249 - 430 rue de l'Aubinière 44150 Ancenis Cedex - France Tel: +33 (0)2 40 09 10 11 - Fax: +33 (0)2 40 09 10 97 www.manitou.com



This publication provides a description of the configuration versions and options for Manitou products, which may differ for equipment. The equipment presented in this brochure may be part of a series, as an option, or it may not be available, depending on the versions. Manitou reserves the right, at any time and without notice, to amend the specifications described and represented. The specifications provided do not bind the manufacturer. For more details, please contact your Manitou agent. This is not a contractually binding document. The presentation of the products is not contractually binding. List of specifications non-exhaustive. The logos as well as the visual identity of the company are owned by Manitou and cannot be used without authorisation. All rights reserved. The photos and diagrams contained in this brochure are only provided for consultation and information purposes.

MANITOU BF SA - Limited company with board of directors - Share capital: 39,668,399 euros - 857 802 508 RCS Nantes