Technical sheet:

MT-X 1840 A



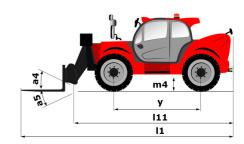


	мт-х 1840 А Created on May 20, 2024 at 3:27:46 РМ L
Capacities	Metric
Max. capacity	4000 kg
Max. lifting height	17.55 m
Max. outreach	9.60 m
Breakout force with bucket	8400 daN
Weight and dimensions	
Overall length to carriage	l11 6.16 m
ength to face of forks	l2 6.27 m
Overall width	b1 2.42 m
Overall height	h17 2.45 m
Wheelbase	y 3.07 m
Ground clearance	m4 0.37 m
Overall cab width	b4 0.89 m
ïlt-up angle	a4 12°
ilt-down angle	a5 114°
external turning radius (over tyres)	Wa1 3.94 m
Overall weight	12560 kg
nladen weight (with man basket)	12560 kg
ires type	Pneumatic
tandard tires	Alliance 400/80 - 24 - 162A8
orks length / width / section	I / e / s 1200 mm x 125 mm / 50 mm
Performances	
ifting	18 s
owering	14.40 s
xtension	17.90 s
letraction	16.50 s
Crowd	5.10 s
ump	4 s
ingine	
ngine brand	Perkins
ingine norm	Stage IIIA
Max. fuel sulphur content	5000 ppm
ingine model	1104D-44TA
lumber of cylinders / Capacity of cylinders	4 - 4400 cm ³
C. Engine power rating - Power	101 Hp / 74.50 kW
Max. torque / Engine rotation	400 Nm @ 1400 mm
Irawbar pull (Laden)	10000 daN
ransmission	Towns connector
ransmission type	Torque converter
lumber of gears (forward / reverse)	4/4
fax. travel speed	24.90 km/h
Parking brake	Automatic Negative Hand-brake
ervice brake	Oil-immersed multi-discs braking on front & rea axles
lydraulics	
lydraulic pump type	Gear pump
ydraulic flow / Pressure	167 I/min-265 bar
ank capacities	107 (11111 200 001
ngine oil	11.40
ydraulic oil	1351
uel tank	140 I
loise and vibration	1401
	02.40
oise at driving position (LpA)	82 dB
loise to environment (LwA)	105 dB
ibration on hands/arms	< 2.50 m/s²
ompatible platform	
latform capacity	Q 1000 kg
umber of people	3
latform dimensions (length x width)	lp / ep 5000 m x 1200 m
latform weight*	1150 kg
fiscellaneous	
teering wheels (front / rear)	2/2
rive wheels (front / rear)	2/2
Safety cab homologation	ROPS - FOPS level 2 cab

MT-X 1840 A - Dimensional drawing

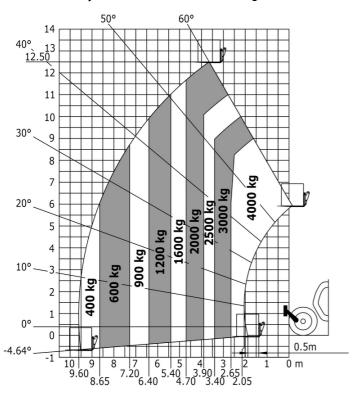




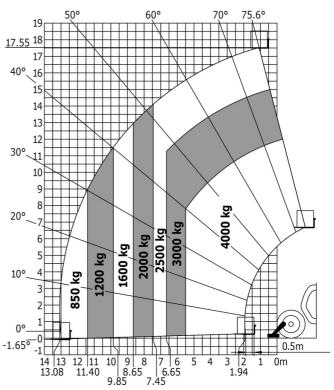


MT-X 1840 A - Load chart

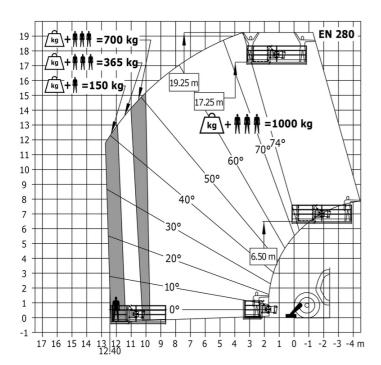
Machine on tyres with forks - with levelling device Metric



Machine on lowered stabilisers with forks Metric



Machine on stabilisers with Man basket Metric







Head Office

B.P. 249 - 430 rue de l'Aubinière 44150 Ancenis Cedex - France Tel: +33 (0)2 40 09 10 11 - Fax: +33 (0)2 40 09 10 97 www.manitou.com



This publication provides a description of the configuration versions and options for Manitou products, which may differ for equipment. The equipment presented in this brochure may be part of a series, as an option, or it may not be available, depending on the versions. Manitou reserves the right, at any time and without notice, to amend the specifications described and represented. The specifications provided do not bind the manufacturer. For more details, please contact your Manitou agent. This is not a contractually binding document. The presentation of the products is not contractually binding. List of specifications non-exhaustive. The logos as well as the visual identity of the company are owned by Manitou and cannot be used without authorisation. All rights reserved. The photos and diagrams contained in this brochure are only provided for consultation and information purposes.

MANITOU BF SA - Limited company with board of directors - Share capital: 39,668,399 euros - 857 802 508 RCS Nantes