Technical sheet :

MT-X 1840 A

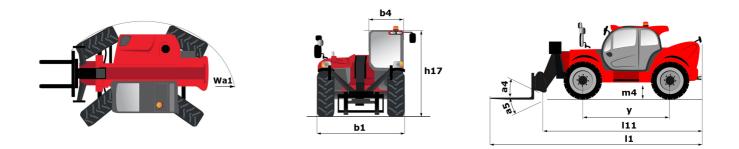




IT-X 1840 А (Created on A	April 30,	2024 at	12:38:02	AM UTC
----------------------	--------------	-----------	---------	----------	--------

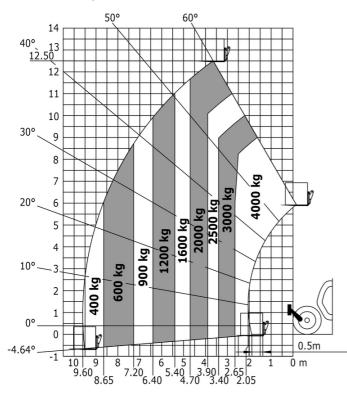
Capacities	Metric
Aax. capacity	4000 kg
/lax. lifting height	17.55 m
lax. outreach	9.60 m
reakout force with bucket	8400 daN
leight and dimensions	
verall length to carriage	l11 6.16 m
ength to face of forks	l2 6.27 m
verall width	b1 2.42 m
verall height	h17 2.45 m
heelbase	y 3.07 m
round clearance	,
verall cab width	b4 0.89 m
It-up angle	a4 12 °
It-down angle	a5 114 °
cternal turning radius (over tyres)	Wa1 3.94 m
verall weight	12560 kg
nladen weight (with man basket)	12560 kg
ires type	Pneumatic
andard tires	Alliance 400/80 - 24 - 162A8
orks length / width / section	I / e / s 1200 mm x 125 mm / 50 mm
erformances	
	18 s
fting	
owering	14.40 s
xtension	17.90 s
etraction	16.50 s
rowd	5.10 s
ump	4 s
ngine	
ngine brand	Perkins
ngine norm	Stage IIIA
ax. fuel sulphur content	5000 ppm
ngine model	1104D-44TA
umber of cylinders / Capacity of cylinders	4 - 4400 cm ³
C. Engine power rating - Power	101 Hp / 74.50 kW
fax. torque / Engine rotation	400 Nm @ 1400 rpm
rawbar pull (Laden)	10000 daN
ransmission	
ransmission type	Torque converter
umber of gears (forward / reverse)	4 / 4
lax. travel speed	24.90 km/h
arking brake	Automatic Negative Hand-brake
	Oil-immersed multi-discs braking on front & re
ervice brake	axles
lydraulics	
ydraulic pump type	Gear pump
ydraulic flow / Pressure	167 l/min-265 bar
ank capacities	
ngine oil	11.40
ydraulic oil	135 I
uel tank	140
oise and vibration	
oise at driving position (LpA)	82 dB
oise to environment (LwA)	105 dB
bration on hands/arms	< 2.50 m/s ²
ompatible platform	
atform capacity	Q 1000 kg
umber of people	3
latform dimensions (length x width)	lp / ep 5000 m x 1200 m
latform weight*	1150 kg
liscellaneous	
teering wheels (front / rear)	2/2
rive wheels (front / rear)	2/2
afety cab homologation	ROPS - FOPS level 2 cab

MT-X 1840 A - Dimensional drawing

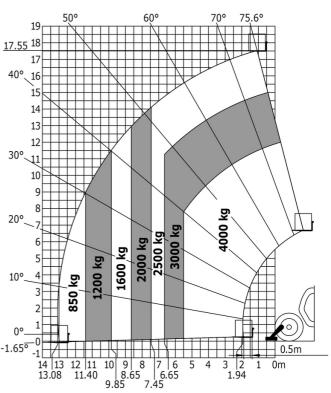


MT-X 1840 A - Load chart

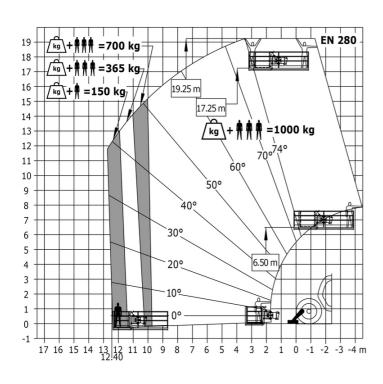
Machine on tyres with forks - with levelling device Metric



Machine on lowered stabilisers with forks Metric



Machine on stabilisers with Man basket Metric





Head Office B.P. 249 - 430 rue de l'Aubinière 44150 Ancenis Cedex - France Tel: +33 (0)2 40 09 10 11 - Fax: +33 (0)2 40 09 10 97 www.manitou.com



This publication provides a description of the configuration versions and options for Manitou products, which may differ for equipment. The equipment presented in this brochure may be part of a series, as an option, or it may not be available, depending on the versions. Manitou reserves the right, at any time and without notice, to amend the specifications described and represented. The specifications provided do not bind the manufacturer. For more details, please contact your Manitou agent. This is not a contractually binding document. The presentation of the products is not contractually binding. List of specifications non-exhaustive. The logos as well as the visual identity of the company are owned by Manitou and cannot be used without authorisation. All rights reserved. The photos and diagrams contained in this brochure are only provided for consultation and information purposes.

MANITOU BF SA - Limited company with board of directors - Share capital: 39,668,399 euros - 857 802 508 RCS Nantes