Technical sheet:

# MT-X 1440

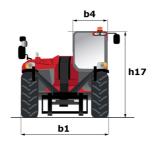


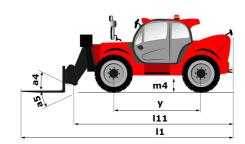


	MT-x 1440 Created on August 1, 2025 at 11:40 PM UT		
Capacities		<b>Netric</b>	
Max. capacity	4(	)00 kg	
Max. lifting height	1;	3.53 m	
Maximum outreach	9	.46 m	
Breakout force with bucket	80	00 daN	
Weight and dimensions			
Overall length to carriage	l11 6	.02 m	
ength to face of forks	12 6	.13 m	
Overall width	b1 2	.42 m	
Overall height	h17 2	.45 m	
Wheelbase	у 3	.07 m	
Ground clearance		.37 m	
Overall cab width	b4 0	.89 m	
ilt-up angle	a4	12 °	
Filt-down angle		114°	
External turning radius (over tyres)		.94 m	
Jnladen weight (with forks)		115 kg	
Overall weight		115 kg	
Fires type		eumatic	
Standard tires		0/80 - 24 - 162A8	
Forks length / width / section		125 mm x 50 mm	
Performances	17676	20 11111 X 00 11111	
Lifting	1	5.50 s	
Lowering		1.60 s	
Extension		6.50 s	
Retraction		1.90 s	
Crowd		1.90 s	
Dump		4 s	
Engine Control of the		4.0	
Engine brand	P	erkins	
Engine norm		ige IIIA	
Engine model		4D-44TA	
Number of cylinders / Capacity of cylinders		400 cm <sup>3</sup>	
I.C. Engine power rating - Power		/ 74.50 kW	
Max. torque / Engine rotation		@ 1400 rpm	
Drawbar pull (Laden)		8250 daN	
Transmission	02	30 dain	
Transmission type	Torque	e converter	
Number of gears (forward / reverse)		4 / 4	
Max. travel speed		24.90 km/h	
Max. travel speed (may vary according to applicable regulations)		24.90 km/h	
Parking brake		Automatic Negative Hand-brake	
raikilig ulake			
Service brake		scs braking on front & rear	
Hydraulics			
Hydraulic pump type	Ge	ar pump	
Hydraulic flow / Pressure		nin-270 bar	
Tank capacities			
Engine oil	1	1.40 l	
Hydraulic oil		135 I	
Hydraulic tank capacity		175 I	
Fuel tank		140 I	
Noise and vibration			
Noise at driving position (LpA)		32 dB	
Noise to environment (LwA)	105 dB		
/ibration on hands/arms		< 2.50 m/s <sup>2</sup>	
Miscellaneous	× 2.	JU// U	
Steering wheels (front / rear)		2 / 2	
Drive wheels (front / rear)		2/2	
Cab certification	Cabin ROPS - FOPS level 2		
Jab octanication	Cabin ROP	J I OF S IEVEL Z	

## MT-X 1440 - Dimensional drawing

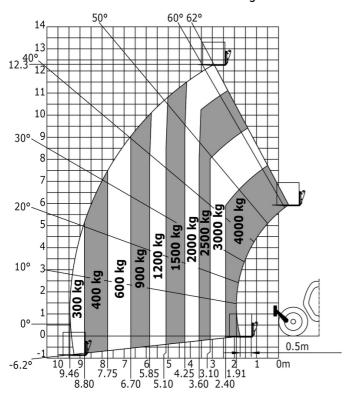




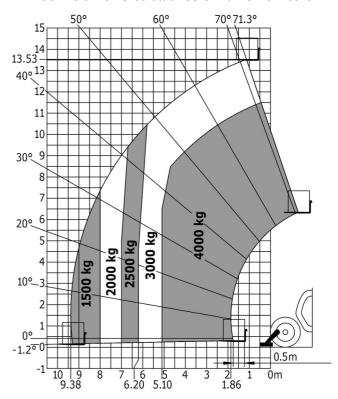


### MT-X 1440 - Load chart

Machine on tires with forks - with levelling device Metric



#### Machine on lowered stabilisers with forks Metric







#### **Head Office**

B.P. 249 - 430 rue de l'Aubinière 44150 Ancenis Cedex - France Tel: +33 (0)2 40 09 10 11 - Fax: +33 (0)2 40 09 10 97 www.manitou.com



This publication provides a description of the configuration versions and options for Manitou products, which may differ for equipment. The equipment presented in this brochure may be part of a series, as an option, or it may not be available, depending on the versions. Manitou reserves the right, at any time and without notice, to amend the specifications described and represented. The specifications provided do not bind the manufacturer. For more details, please contact your Manitou agent. This is not a contractually binding document. The presentation of the products is not contractually binding. List of specifications non-exhaustive. The logos as well as the visual identity of the company are owned by Manitou and cannot be used without authorisation. All rights reserved. The photos and diagrams contained in this brochure are only provided for consultation and information purposes.

MANITOU BF SA - Limited company with board of directors - Share capital: 39,668,399 euros - 857 802 508 RCS Nantes