Technical sheet:

MT-X 1440

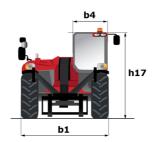


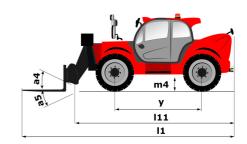


	MT-X 1440 Created on August 2, 2025 at	4T-x 1440 Created on August 2, 2025 at 1:22 AM UTC	
Capacities	Metric		
Max. capacity	4000 kg		
Max. lifting height	13.53 m		
Maximum outreach	9.46 m		
Breakout force with bucket	8000 daN		
Weight and dimensions			
Overall length to carriage	l11 6.02 m		
Length to face of forks	l2 6.13 m		
Overall width	b1 2.42 m		
Overall height	h17 2.45 m		
Wheelbase	y 3.07 m		
Ground clearance	m4 0.37 m		
Overall cab width	b4 0.89 m		
Tilt-up angle	a4 12 °		
Tilt-down angle	a5 114 °		
External turning radius (over tyres)	Wa1 3.94 m		
Unladen weight (with forks)	11115 kg		
Overall weight	11115 kg		
Tires type	Pneumatic		
Standard tires	Alliance 400/80 - 24 - 10	52A8	
Forks length / width / section	I / e / s 1200 mm x 125 mm x 50		
Performances	17 C 7 S	, , , , , , , , , , , , , , , , , , , ,	
Lifting	15.50 s		
Lowering	11.60 s		
Extension	16.50 s		
Retraction	11.90 s		
Crowd	3.90 s		
Dump	4 s		
Engine	+ 5		
Engine brand	Perkins		
Engine norm	Stage IIIA		
Engine model	1104D-44TA		
Number of cylinders / Capacity of cylinders	4 - 4400 cm ³		
I.C. Engine power rating - Power	101 Hp / 74.50 kW		
Max. torque / Engine rotation	400 Nm @ 1400 rpm	1	
Drawbar pull (Laden)	8250 daN		
Transmission	0250 ddi1		
Transmission type	Torque converter		
Number of gears (forward / reverse)	4 / 4		
Max. travel speed	24.90 km/h		
Max. travel speed (may vary according to applicable regulations)	25 km/h		
Parking brake	Automatic Negative Hand	-brake	
	Oil-immersed multi-discs braking		
Service brake	axles		
Hydraulics			
Hydraulic pump type	Gear pump		
Hydraulic flow / Pressure	167 I/min-270 bar		
Tank capacities			
Engine oil	11.40		
Hydraulic oil	135 I		
Hydraulic tank capacity	175		
Fuel tank	140 l		
Noise and vibration			
Noise at driving position (LpA)	82 dB		
Noise to environment (LwA)	105 dB		
Vibration on hands/arms	< 2.50 m/s ²		
Miscellaneous			
Steering wheels (front / rear)	2/2		
Drive wheels (front / rear)	2/2		
Cab certification	Cabin ROPS - FOPS lev	el 2	
Controls	JSM		

MT-X 1440 - Dimensional drawing

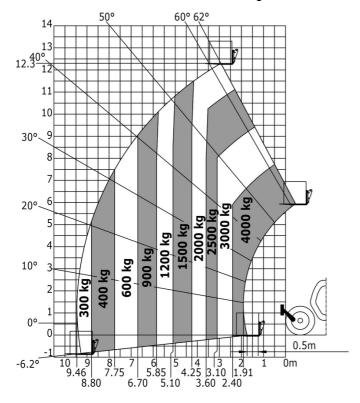




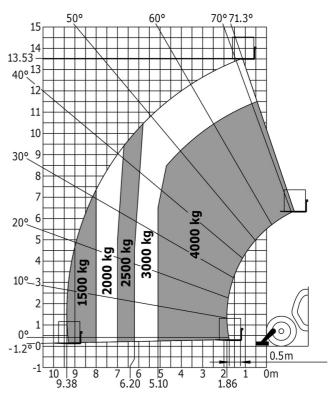


MT-X 1440 - Load chart

Machine on tires with forks - with levelling device Metric



Machine on lowered stabilisers with forks Metric







Head Office

B.P. 249 - 430 rue de l'Aubinière 44150 Ancenis Cedex - France Tel: +33 (0)2 40 09 10 11 - Fax: +33 (0)2 40 09 10 97 www.manitou.com



This publication provides a description of the configuration versions and options for Manitou products, which may differ for equipment. The equipment presented in this brochure may be part of a series, as an option, or it may not be available, depending on the versions. Manitou reserves the right, at any time and without notice, to amend the specifications described and represented. The specifications provided do not bind the manufacturer. For more details, please contact your Manitou agent. This is not a contractually binding document. The presentation of the products is not contractually binding. List of specifications non-exhaustive. The logos as well as the visual identity of the company are owned by Manitou and cannot be used without authorisation. All rights reserved. The photos and diagrams contained in this brochure are only provided for consultation and information purposes.

MANITOU BF SA - Limited company with board of directors - Share capital: 39,668,399 euros - 857 802 508 RCS Nantes