Technical sheet:

MT-X 1440

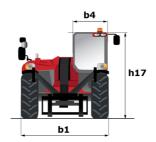


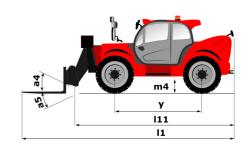


Capacities		Metric
Max. capacity		4000 kg
lax. lifting height		13.53 m
aximum outreach		9.46 m
reakout force with bucket		8000 daN
leight and dimensions		
verall length to carriage	l11	6.02 m
ength to face of forks	12	6.13 m
verall width	b1	2.42 m
verall height	h17	2.45 m
/heelbase	у	3.07 m
round clearance	m4	0.37 m
verall cab width	b4	0.89 m
ilt-up angle	a4	12 °
ilt-down angle	a5	114 °
xternal turning radius (over tyres)	Wa1	3.94 m
nladen weight (with forks)		11115 kg
verall weight		11115 kg
ires type		Pneumatic
tandard tires		Alliance 400/80 - 24 - 162A8
orks length / width / section	I / e / s	1200 mm x 125 mm x 50 mm
erformances		
ifting		15.50 s
owering		11.60 s
xtension		16.50 s
etraction		11.90 s
rowd		3.90 s
Dump		4 s
ingine		
ingine brand		Perkins
ingine norm		Stage IIIA
ingine model		1104D-44TA
lumber of cylinders / Capacity of cylinders		4 - 4400 cm ³
C. Engine power rating - Power		101 Hp / 74.50 kW
Max. torque / Engine rotation		400 Nm @ 1400 rpm
Prawbar pull (Laden)		8250 daN
ransmission		
ransmission type		Torque converter
lumber of gears (forward / reverse)		4 / 4
Max. travel speed		24.90 km/h
lax. travel speed (may vary according to applicable regulations)		25 km/h
Parking brake		Automatic Negative Hand-brake
	Oil-imn	nersed multi-discs braking on front & rea
ervice brake		axles
lydraulics		
lydraulic pump type		Gear pump
lydraulic flow / Pressure		167 l/min-270 bar
ank capacities		
ngine oil		11.40 l
ydraulic oil		135 I
ydraulic tank capacity		175 I
uel tank		140 l
loise and vibration		
oise at driving position (LpA)		82 dB
oise to environment (LwA)		105 dB
ibration on hands/arms		< 2.50 m/s ²
/iscellaneous		
teering wheels (front / rear)		2/2
Drive wheels (front / rear)		2/2
Cab certification		Cabin ROPS - FOPS level 2

MT-X 1440 - Dimensional drawing

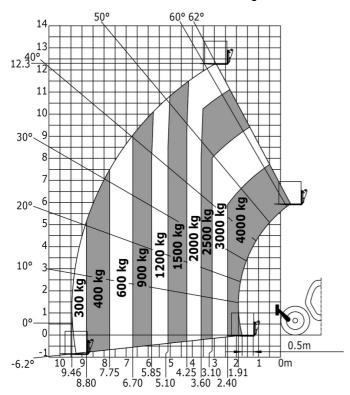




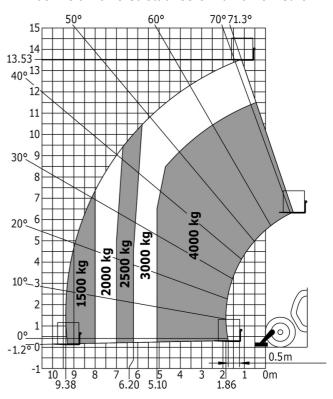


MT-X 1440 - Load chart

Machine on tires with forks - with levelling device Metric



Machine on lowered stabilisers with forks Metric







Head Office

B.P. 249 - 430 rue de l'Aubinière 44150 Ancenis Cedex - France Tel: +33 (0)2 40 09 10 11 - Fax: +33 (0)2 40 09 10 97 www.manitou.com



This publication provides a description of the configuration versions and options for Manitou products, which may differ for equipment. The equipment presented in this brochure may be part of a series, as an option, or it may not be available, depending on the versions. Manitou reserves the right, at any time and without notice, to amend the specifications described and represented. The specifications provided do not bind the manufacturer. For more details, please contact your Manitou agent. This is not a contractually binding document. The presentation of the products is not contractually binding. List of specifications non-exhaustive. The logos as well as the visual identity of the company are owned by Manitou and cannot be used without authorisation. All rights reserved. The photos and diagrams contained in this brochure are only provided for consultation and information purposes.

MANITOU BF SA - Limited company with board of directors - Share capital: 39,668,399 euros - 857 802 508 RCS Nantes