Technical sheet:

MT-X 1440

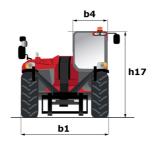


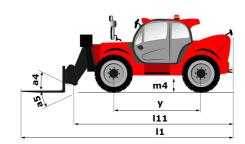


Capacities		Metric
fax. capacity		4000 kg
fax. lifting height		13.53 m
faximum outreach		9.46 m
reakout force with bucket		8000 daN
/eight and dimensions		
verall length to carriage	l11	6.02 m
ength to face of forks	12	6.13 m
verall width	b1	2.42 m
verall height	h17	2.45 m
/heelbase	у	3.07 m
round clearance	m4	0.37 m
verall cab width	b4	0.89 m
ïlt-up angle	a4	12 °
ilt-down angle	a5	114 °
external turning radius (over tyres)	Wa1	3.94 m
Inladen weight (with forks)		11115 kg
Overall weight		11115 kg
Tires type		Pneumatic
itandard tires		Alliance 400/80 - 24 - 162A8
orks length / width / section	1/e/s	1200 mm x 125 mm x 50 mm
orks rengin / widin / section	1/6/5	1200 HIIII X 123 HIIII X 30 HIIII
		15.50 s
ifting overing		
owering		11.60 s
extension		16.50 s
Retraction		11.90 s
Prowd		3.90 s
Oump		4 s
ingine		
ingine brand		Perkins
ngine norm		Stage IIIA
ngine model		1104D-44TA
lumber of cylinders / Capacity of cylinders		4 - 4400 cm³
C. Engine power rating - Power		101 Hp / 74.50 kW
Max. torque / Engine rotation		400 Nm @ 1400 rpm
Prawbar pull (Laden)		8250 daN
Transmission Transmission		
ransmission type		Torque converter
lumber of gears (forward / reverse)		4 / 4
fax. travel speed		24.90 km/h
fax. travel speed (may vary according to applicable regulations)		25 km/h
Parking brake		Automatic Negative Hand-brake
Service brake	Oil-	immersed multi-discs braking on front & rea
		axles
lydraulics		
lydraulic pump type		Gear pump
Hydraulic flow / Pressure		167 l/min-270 bar
ank capacities		
ngine oil		11.40 l
lydraulic oil		135 I
lydraulic tank capacity		175 l
uel tank		140 l
loise and vibration		
loise at driving position (LpA)		82 dB
loise to environment (LwA)		105 dB
fibration on hands/arms		< 2.50 m/s ²
Miscellaneous		
Steering wheels (front / rear)		2/2
Drive wheels (front / rear)		2/2
Cab certification		Cabin ROPS - FOPS level 2

MT-X 1440 - Dimensional drawing

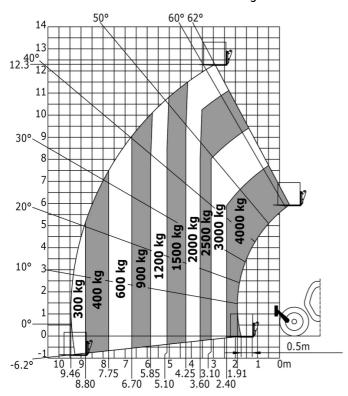




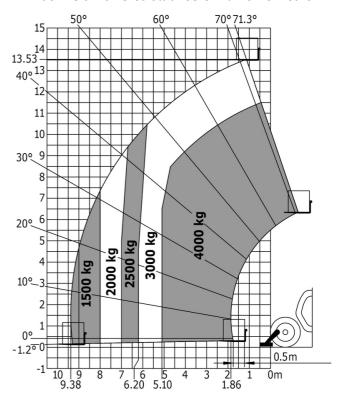


MT-X 1440 - Load chart

Machine on tires with forks - with levelling device Metric



Machine on lowered stabilisers with forks Metric







Head Office

B.P. 249 - 430 rue de l'Aubinière 44150 Ancenis Cedex - France Tel: +33 (0)2 40 09 10 11 - Fax: +33 (0)2 40 09 10 97 www.manitou.com



This publication provides a description of the configuration versions and options for Manitou products, which may differ for equipment. The equipment presented in this brochure may be part of a series, as an option, or it may not be available, depending on the versions. Manitou reserves the right, at any time and without notice, to amend the specifications described and represented. The specifications provided do not bind the manufacturer. For more details, please contact your Manitou agent. This is not a contractually binding document. The presentation of the products is not contractually binding. List of specifications non-exhaustive. The logos as well as the visual identity of the company are owned by Manitou and cannot be used without authorisation. All rights reserved. The photos and diagrams contained in this brochure are only provided for consultation and information purposes.

MANITOU BF SA - Limited company with board of directors - Share capital: 39,668,399 euros - 857 802 508 RCS Nantes