Technical sheet :

MT-X 1440



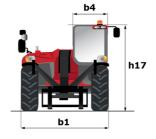


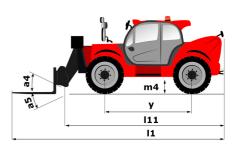
мт-х 1440	Created on	May 20	, 2024	at 4:15	i:31	PM U	ТС
-----------	------------	--------	--------	---------	------	------	----

	мт-х 1440 Created on May 20, 2024 at 4:15:31 PM UT				
Capacities	Metric				
Max. capacity	4000 kg				
Max. lifting height	13.53 m				
Max. outreach	9.46 m				
Breakout force with bucket	8000 daN				
Weight and dimensions					
Overall length to carriage	l11 6.02 m				
Length to face of forks	l2 6.13 m				
Overall width	b1 2.42 m				
Overall height	h17 2.45 m				
Wheelbase	y 3.07 m				
Ground clearance	m4 0.37 m				
Overall cab width	b4 0.89 m				
Tilt-up angle	a4 12 °				
Tilt-down angle	a5 114 °				
External turning radius (over tyres)	Wa1 3.94 m				
Unladen weight (with forks)	11115 kg				
Overall weight	11115 kg				
	Pneumatic				
Tires type Standard tires	Alliance 400/80 - 24 - 162A8				
	I / e / s 1200 mm x 125 mm / 50 mm				
Forks length / width / section					
Performances	15.50 -				
Lifting	15.50 s				
Lowering	11.60 s				
Extension	16.50 s				
Retraction	11.90 s				
Crowd	3.90 s				
Dump	4 s				
Engine					
Engine brand	Perkins				
Engine norm	Stage IIIA				
Engine model	1104D-44TA				
Number of cylinders / Capacity of cylinders	4 - 4400 cm ³				
I.C. Engine power rating - Power	101 Hp / 74.50 kW				
Max. torque / Engine rotation	400 Nm @ 1400 rpm				
Drawbar pull (Laden)	8250 daN				
Transmission					
Transmission type	Torque converter				
Number of gears (forward / reverse)	4 / 4				
Max. travel speed	24.90 km/h				
Parking brake	Automatic Negative Hand-brake				
Service brake	Oil-immersed multi-discs braking on front & rear				
	axles				
Hydraulics					
Hydraulic pump type	Gear pump				
Hydraulic flow / Pressure	167 l/min-270 bar				
Tank capacities					
Engine oil	11.40 l				
Hydraulic oil	135				
Fuel tank	140				
Noise and vibration					
Noise at driving position (LpA)	82 dB				
Noise to environment (LwA)	105 dB				
Vibration on hands/arms	< 2.50 m/s ²				
Miscellaneous					
Steering wheels (front / rear)	2/2				
Drive wheels (front / rear)	2 / 2				
Safety cab homologation	ROPS - FOPS level 2 cab				
Controls	JSM				

MT-X 1440 - Dimensional drawing

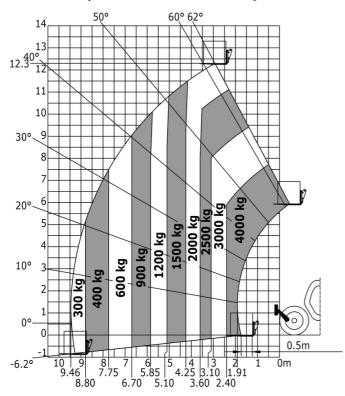




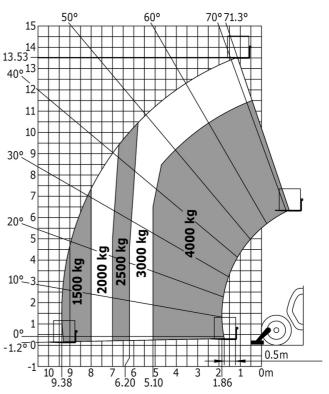


MT-X 1440 - Load chart

Machine on tyres with forks - with levelling device Metric









Head Office B.P. 249 - 430 rue de l'Aubinière 44150 Ancenis Cedex - France Tel: +33 (0)2 40 09 10 11 - Fax: +33 (0)2 40 09 10 97 www.manitou.com



This publication provides a description of the configuration versions and options for Manitou products, which may differ for equipment. The equipment presented in this brochure may be part of a series, as an option, or it may not be available, depending on the versions. Manitou reserves the right, at any time and without notice, to amend the specifications described and represented. The specifications provided do not bind the manufacturer. For more details, please contact your Manitou agent. This is not a contractually binding document. The presentation of the products is not contractually binding. List of specifications non-exhaustive. The logos as well as the visual identity of the company are owned by Manitou and cannot be used without authorisation. All rights reserved. The photos and diagrams contained in this brochure are only provided for consultation and information purposes.

MANITOU BF SA - Limited company with board of directors - Share capital: 39,668,399 euros - 857 802 508 RCS Nantes