Technical sheet :

MT-X 1440

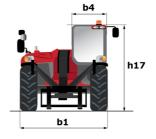


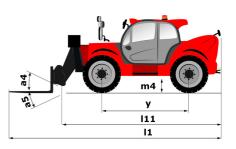


		001
Capacities	Metric	
Max. capacity	4000 kg	
Max. lifting height	13.53 m	
Max. outreach	9.46 m	
Breakout force with bucket	8000 daN	
Weight and dimensions		
Overall length to carriage	l11 6.02 m	
Length to face of forks	l2 6.13 m	
Overall width	b1 2.42 m	
Overall height	h17 2.45 m	
Wheelbase	y 3.07 m	
Ground clearance	m4 0.37 m	
Overall cab width	b4 0.89 m	
Tilt-up angle	a4 12 °	
Tilt-down angle	a5 114 °	
External turning radius (over tyres)	Wa1 3.94 m	
	11115 kg	
Unladen weight (with forks)		
Overall weight	11115 kg	
Tires type	Pneumatic	
Standard tires	Alliance 400/80 - 24 - 162A8	
Forks length / width / section	l / e / s 1200 mm x 125 mm / 50 mm	_
Performances		
Lifting	15.50 s	
Lowering	11.60 s	
Extension	16.50 s	
Retraction	11.90 s	
Crowd	3.90 s	
Dump	4 s	
Engine		
Engine brand	Perkins	
Engine norm	Stage IIIA	
Engine model	1104D-44TA	
Number of cylinders / Capacity of cylinders	4 - 4400 cm ³	
I.C. Engine power rating - Power	101 Hp / 74.50 kW	
Max. torque / Engine rotation	400 Nm @ 1400 rpm	
Drawbar pull (Laden)	8250 daN	
Transmission		
Transmission type	Torque converter	
Number of gears (forward / reverse)	4 / 4	
Max. travel speed	24.90 km/h	
Parking brake	Automatic Negative Hand-brake	
	Oil-immersed multi-discs braking on front &	rear
Service brake	axles	
Hydraulics		
Hydraulic pump type	Gear pump	
Hydraulic flow / Pressure	167 l/min-270 bar	
Tank capacities		
Engine oil	11.40	
Hydraulic oil	135 I	
Fuel tank	140 I	
Noise and vibration		
Noise at driving position (LpA)	82 dB	
Noise to environment (LwA)	105 dB	
Vibration on hands/arms	< 2.50 m/s ²	
Miscellaneous	* 2.00 m/3	
Steering wheels (front / rear)	2/2	
Drive wheels (front / rear)	2/2	
Safety cab homologation	ROPS - FOPS level 2 cab	
Controls	JSM	

MT-X 1440 - Dimensional drawing



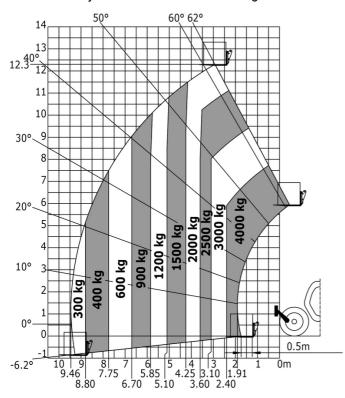




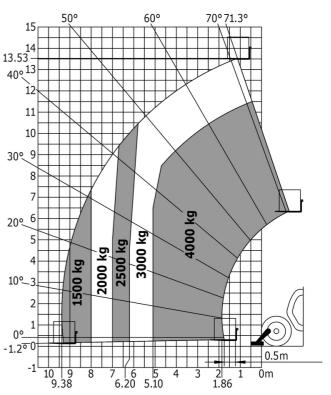
мт-х 1440 Created on 4 May 2024 at 00:27:28 UTC

MT-X 1440 - Load chart

Machine on tyres with forks - with levelling device Metric



Machine on lowered stabilisers with forks Metric





Head Office B.P. 249 - 430 rue de l'Aubinière 44150 Ancenis Cedex - France Tel: +33 (0)2 40 09 10 11 - Fax: +33 (0)2 40 09 10 97 www.manitou.com



This publication provides a description of the configuration versions and options for Manitou products, which may differ for equipment. The equipment presented in this brochure may be part of a series, as an option, or it may not be available, depending on the versions. Manitou reserves the right, at any time and without notice, to amend the specifications described and represented. The specifications provided do not bind the manufacturer. For more details, please contact your Manitou agent. This is not a contractually binding document. The presentation of the products is not contractually binding. List of specifications non-exhaustive. The logos as well as the visual identity of the company are owned by Manitou and cannot be used without authorisation. All rights reserved. The photos and diagrams contained in this brochure are only provided for consultation and information purposes.

MANITOU BF SA - Limited company with board of directors - Share capital: 39,668,399 euros - 857 802 508 RCS Nantes