Technical sheet:

MT-X 1440 A

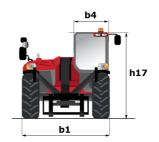


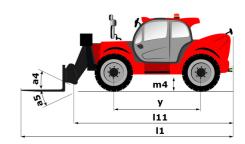


	MT-X 1440 A Created on August 15, 2025 at 2:10 PM
Capacities	Metric
Max. capacity	4000 kg
Max. lifting height	13.53 m
Maximum outreach	9.46 m
Breakout force with bucket	8800 daN
Weight and dimensions	
Overall length to carriage	l11 6.02 m
Overall width	b1 2.42 m
Dverall height	h17 2.45 m
Vheelbase	y 3.07 m
Ground clearance	m4 0.37 m
verall cab width	b4 0.89 m
ilt-up angle	a4 12 °
ilt-down angle	a5 114°
external turning radius (over tyres)	Wa1 3.94 m
Overall weight	11755 kg
Inladen weight (with man basket)	11755 kg
ires type	Pneumatic
tandard tires	Alliance 400/80 - 24 - 162A8
orks length / width / section	I / e / s 1200 mm x 125 mm x 45 mm
erformances	
ifting	15.70 s
owering	13.30 s
xtension	19.20 s
etraction	14.80 s
rowd	4 s
ump	4 s
ngine	
ngine brand	Perkins
ngine norm	Stage IIIA
fax. fuel sulphur content	5000 ppm
ingine model	11040-44ТА
umber of cylinders / Capacity of cylinders	4 - 4400 cm ³
C. Engine power rating - Power	101 Hp / 74.50 kW
Aax. torque / Engine rotation	
	400 Nm @ 1400 rpm 8250 daN
Orawbar pull (Laden)	6230 dain
ransmission	T
ransmission type	Torque converter
lumber of gears (forward / reverse)	4 / 4
flax. travel speed	24.90 km/h
fax. travel speed (may vary according to applicable regulations)	25 km/h
arking brake	Automatic Negative Hand-brake
ervice brake	Oil-immersed multi-discs braking on front & n
	axles
lydraulics	
ydraulic pump type	Gear pump
lydraulic flow / Pressure	167 l/min-265 bar
ank capacities	
ngine oil	11.40
ydraulic oil	135 I
ydraulic tank capacity	175 I
uel tank	140 l
oise and vibration	
oise at driving position (LpA)	82 dB
oise to environment (LwA)	105 dB
ibration on hands/arms	< 2.50 m/s²
ompatible platform	
latform capacity	Q 1000 kg
umber of people	3
Platform dimensions (length x width)	lp / ep 5000 m x 1200 m
latform weight*	1150 kg
discellaneous	Troo ng
teering wheels (front / rear)	2/2
	2/2
rive wheels (front / rear)	
Cab certification	Cabin ROPS - FOPS level 2

MT-X 1440 A - Dimensional drawing

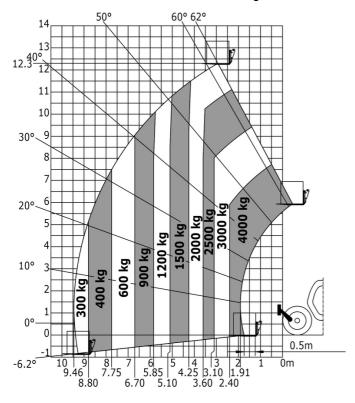




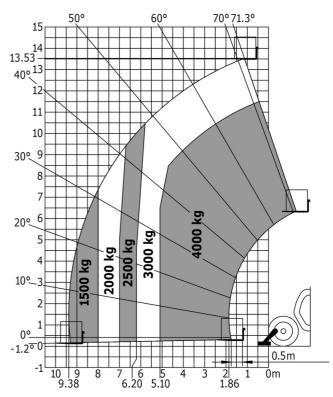


MT-X 1440 A - Load chart

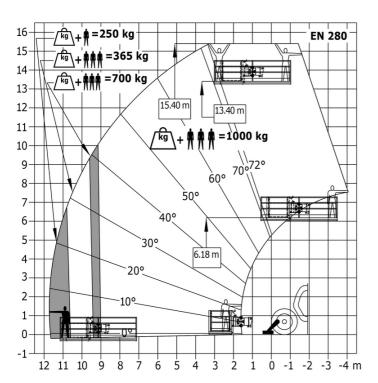
Machine on tires with forks - with levelling device Metric



Machine on lowered stabilisers with forks Metric



Machine on stabilisers with Man basket Metric







Head Office

B.P. 249 - 430 rue de l'Aubinière 44150 Ancenis Cedex - France Tel: +33 (0)2 40 09 10 11 - Fax: +33 (0)2 40 09 10 97 www.manitou.com



This publication provides a description of the configuration versions and options for Manitou products, which may differ for equipment. The equipment presented in this brochure may be part of a series, as an option, or it may not be available, depending on the versions. Manitou reserves the right, at any time and without notice, to amend the specifications described and represented. The specifications provided do not bind the manufacturer. For more details, please contact your Manitou agent. This is not a contractually binding document. The presentation of the products is not contractually binding. List of specifications non-exhaustive. The logos as well as the visual identity of the company are owned by Manitou and cannot be used without authorisation. All rights reserved. The photos and diagrams contained in this brochure are only provided for consultation and information purposes.

MANITOU BF SA - Limited company with board of directors - Share capital: 39,668,399 euros - 857 802 508 RCS Nantes