Technical sheet:

MT-X 1440 A



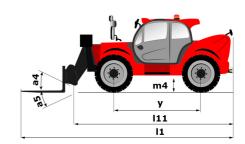


	MT-X 1440 A Created on August 1, 2025 at 6:17	PM (
Capacities	Metric	
Max. capacity	4000 kg	
Max. lifting height	13.53 m	
Maximum outreach	9.46 m	
Breakout force with bucket	8800 daN	
Weight and dimensions		
Overall length to carriage	l11 6.02 m	
Overall width	b1 2.42 m	
Overall height	h17 2.45 m	
Vheelbase	y 3.07 m	
Ground clearance	m4 0.37 m	
overall cab width	b4 0.89 m	
ïlt-up angle	a4 12 °	
Filt-down angle	a5 114 °	
external turning radius (over tyres)	Wa1 3.94 m	
Overall weight	11755 kg	
Inladen weight (with man basket)	11755 kg	
ires type	Pneumatic	
tandard tires	Alliance 400/80 - 24 - 162A8	
orks length / width / section	I / e / s 1200 mm x 125 mm x 45 mm	
Performances	46.70	
ifting .	15.70 s	
owering	13.30 s	
extension	19.20 s	
Retraction	14.80 s	
crowd	4 s	
lump	4 s	
ingine Company of the		
ingine brand	Perkins	
ingine norm	Stage IIIA	
Max. fuel sulphur content	5000 ppm	
Engine model	1104D-44TA	
Number of cylinders / Capacity of cylinders	4 - 4400 cm³	
.C. Engine power rating - Power	101 Hp / 74.50 kW	
Max. torque / Engine rotation	400 Nm @ 1400 rpm	
Drawbar pull (Laden)	8250 daN	
Transmission Control of the Control		
Fransmission type	Torque converter	
Number of gears (forward / reverse)	4 / 4	
Max. travel speed	24.90 km/h	
Max. travel speed (may vary according to applicable regulations)	25 km/h	
Parking brake	Automatic Negative Hand-brake	
•	Oil-immersed multi-discs braking on fron	t & rea
Service brake	axles	
lydraulics		
lydraulic pump type	Gear pump	
Hydraulic flow / Pressure	167 l/min-265 bar	
Tank capacities		
ingine oil	11.40	
lydraulic oil	1351	
lydraulic tank capacity	175 I	
Fuel tank	140 I	
loise and vibration	1701	
loise at driving position (LpA)	82 dB	
loise to environment (LwA)	105 dB	
ibration on hands/arms	< 2.50 m/s ²	
compatible platform	× 2.00 III/S	
	1000 1:	
latform capacity	Q 1000 kg	
lumber of people	3	
Platform dimensions (length x width)	lp / ep 5000 m x 1200 m	
Platform weight*	1150 kg	
Miscellaneous		
Steering wheels (front / rear)	2/2	
rive wheels (front / rear)	2/2	
Cab certification	Cabin ROPS - FOPS level 2	
Controls	JSM	

MT-X 1440 A - Dimensional drawing

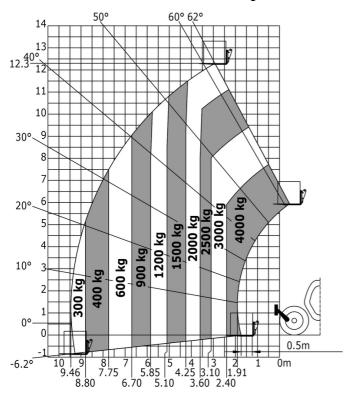




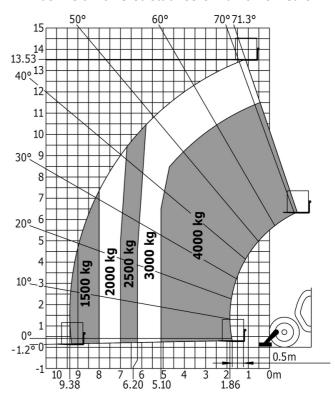


MT-X 1440 A - Load chart

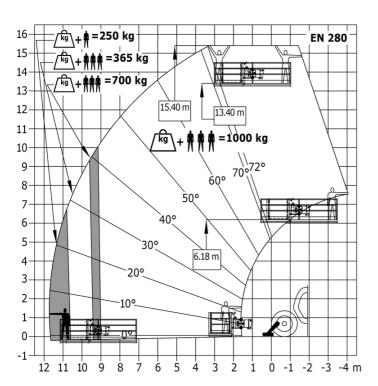
Machine on tires with forks - with levelling device Metric



Machine on lowered stabilisers with forks Metric



Machine on stabilisers with Man basket Metric







Head Office

B.P. 249 - 430 rue de l'Aubinière 44150 Ancenis Cedex - France Tel: +33 (0)2 40 09 10 11 - Fax: +33 (0)2 40 09 10 97 www.manitou.com



This publication provides a description of the configuration versions and options for Manitou products, which may differ for equipment. The equipment presented in this brochure may be part of a series, as an option, or it may not be available, depending on the versions. Manitou reserves the right, at any time and without notice, to amend the specifications described and represented. The specifications provided do not bind the manufacturer. For more details, please contact your Manitou agent. This is not a contractually binding document. The presentation of the products is not contractually binding. List of specifications non-exhaustive. The logos as well as the visual identity of the company are owned by Manitou and cannot be used without authorisation. All rights reserved. The photos and diagrams contained in this brochure are only provided for consultation and information purposes.

MANITOU BF SA - Limited company with board of directors - Share capital: 39,668,399 euros - 857 802 508 RCS Nantes