Technical sheet :

MT-X 1440 A

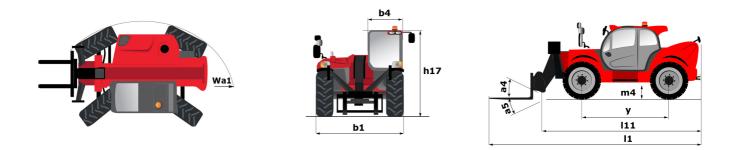




	MI-X 1440 A Gleated off July 31, 2023 at 12.411
Capacities	Metric
Max. capacity	4000 kg
Max. lifting height	13.53 m
Maximum outreach	9.46 m
Breakout force with bucket	8800 daN
Weight and dimensions	
Dverall length to carriage	l11 6.02 m
Dverall width	b1 2.42 m
Dverall height	h17 2.45 m
Vheelbase	y 3.07 m
Sround clearance	m4 0.37 m
Overall cab width	b4 0.89 m
Tilt-up angle	a4 12 °
ïlt-down angle	a5 114 °
External turning radius (over tyres)	Wa1 3.94 m
Dverall weight	11755 kg
Jnladen weight (with man basket)	11755 kg
ires type	Pneumatic
itandard tires	Alliance 400/80 - 24 - 162A8
orks length / width / section	l / e / s 1200 mm x 125 mm x 45 mm
Performances	
ifting	15.70 s
owering	13.30 s
Extension	19.20 s
Retraction	14.80 s
Crowd	4 s
)ump	4 s
ingine	
Engine brand	Perkins
Engine norm	Stage IIIA
Max. fuel sulphur content	5000 ppm
Engine model	1104D-44TA
Number of cylinders / Capacity of cylinders	4 - 4400 cm ³
.C. Engine power rating - Power	101 Hp / 74.50 kW
Max. torque / Engine rotation	400 Nm @ 1400 rpm
Drawbar pull (Laden)	8250 daN
Transmission	
Fransmission type	Torque converter
Number of gears (forward / reverse)	4 / 4
Max. travel speed	24.90 km/h
Max. travel speed (may vary according to applicable regulations)	25 km/h
Parking brake	Automatic Negative Hand-brake
	Oil-immersed multi-discs braking on front
Service brake	axles
lydraulics	
łydraulic pump type	Gear pump
łydraulic flow / Pressure	167 I/min-265 bar
Fank capacities	
	11.40
ingine oil	11.40
lydraulic oil	135
Hydraulic tank capacity	175
Fuel tank	140 l
loise and vibration	
loise at driving position (LpA)	82 dB
loise to environment (LwA)	105 dB
/ibration on hands/arms	< 2.50 m/s²
Compatible platform	
Patform capacity	Q 1000 kg
lumber of people	3
Platform dimensions (length x width)	lp / ep 5000 m x 1200 m
Platform weight*	1150 kg
Viscellaneous	
Steering wheels (front / rear)	2 / 2
	2.42
Drive wheels (front / rear)	2/2
Drive wheels (front / rear) Cab certification	Cabin ROPS - FOPS level 2

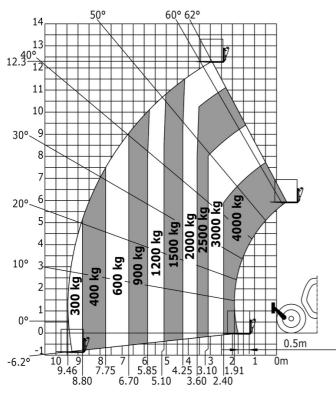
мт-х 1440 A Created on July 31, 2025 at 12:41 PM UTC

MT-X 1440 A - Dimensional drawing

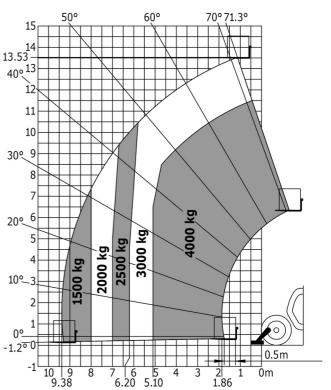


MT-X 1440 A - Load chart

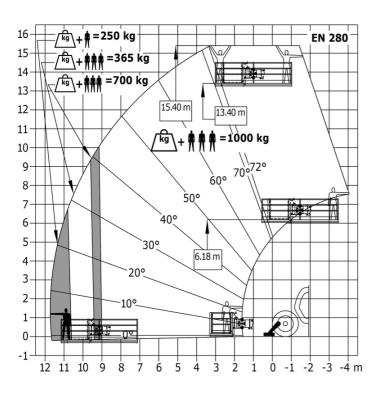
Machine on tires with forks - with levelling device Metric



Machine on lowered stabilisers with forks Metric



Machine on stabilisers with Man basket Metric





Head Office B.P. 249 - 430 rue de l'Aubinière 44150 Ancenis Cedex - France Tel: +33 (0)2 40 09 10 11 - Fax: +33 (0)2 40 09 10 97 www.manitou.com



This publication provides a description of the configuration versions and options for Manitou products, which may differ for equipment. The equipment presented in this brochure may be part of a series, as an option, or it may not be available, depending on the versions. Manitou reserves the right, at any time and without notice, to amend the specifications described and represented. The specifications provided do not bind the manufacturer. For more details, please contact your Manitou agent. This is not a contractually binding document. The presentation of the products is not contractually binding. List of specifications non-exhaustive. The logos as well as the visual identity of the company are owned by Manitou and cannot be used without authorisation. All rights reserved. The photos and diagrams contained in this brochure are only provided for consultation and information purposes.

MANITOU BF SA - Limited company with board of directors - Share capital: 39,668,399 euros - 857 802 508 RCS Nantes