Technical sheet:

# MT-X 1440 A

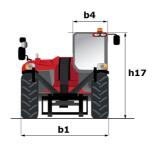


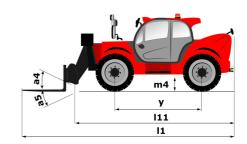


	<b>MT-X 1440 A</b> Created on August 13, 2025 at 12:25 AM U
Capacities	Metric
Max. capacity	4000 kg
Max. lifting height	13.53 m
Maximum outreach	9.46 m
Breakout force with bucket	8800 daN
Weight and dimensions	0000 4411
Overall length to carriage	l11 6.02 m
Overall width	b1 2.42 m
Overall height	h17 2.45 m
Wheelbase	y 3.07 m
Ground clearance	m4 0.37 m
Overall cab width	b4 0.89 m
Tilt-up angle	a4 12 °
Tilt-down angle	a5 114 °
External turning radius (over tyres)	Wa1 3.94 m
	3.94 III 11755 kg
Overall weight	
Unladen weight (with man basket)	11755 kg
Tires type	Pneumatic 400 CO
Standard tires	Alliance 400/80 - 24 - 162A8
Forks length / width / section	I / e / s 1200 mm x 125 mm x 45 mm
Performances	
Lifting	15.70 s
Lowering	13.30 s
Extension	19.20 s
Retraction	14.80 s
Crowd	4 s
Dump	4 s
Engine	
Engine brand	Perkins
Engine norm	Stage IIIA
Max. fuel sulphur content	5000 ppm
Engine model	1104D-44TA
Number of cylinders / Capacity of cylinders	4 - 4400 cm³
I.C. Engine power rating - Power	101 Hp / 74.50 kW
Max. torque / Engine rotation	400 Nm @ 1400 rpm
Drawbar pull (Laden)	8250 daN
Transmission	
Transmission type	Torque converter
Number of gears (forward / reverse)	4 / 4
Max. travel speed	24.90 km/h
Max. travel speed (may vary according to applicable regulations)	25 km/h
Parking brake	Automatic Negative Hand-brake
Service brake	Oil-immersed multi-discs braking on front & rear
Hydraulics	axles
Hydraulic pump type	Gear pump
	167 I/min-265 bar
Hydraulic flow / Pressure Tank capacities	107 I/IIIII-203 Dai
Engine oil	11.40 l
Hydraulic oil	135
Hydraulic tank capacity	175
Fuel tank	140
Noise and vibration	00.40
Noise at driving position (LpA)	82 dB
Noise to environment (LwA)	105 dB
Vibration on hands/arms	< 2.50 m/s <sup>2</sup>
Compatible platform	0 1000 km
Platform capacity	Q 1000 kg
Number of people	3 5000 m v 1200 m
Platform dimensions (length x width)	lp / ep 5000 m x 1200 m
Platform weight*	1150 kg
Miscellaneous Steering wheele (front / ree)	0.10
Steering wheels (front / rear)	2/2 2/2
Drive wheels (front / rear)  Cab certification	Cabin ROPS - FOPS level 2
Controls	JSM
Controls	Jaw

# MT-X 1440 A - Dimensional drawing

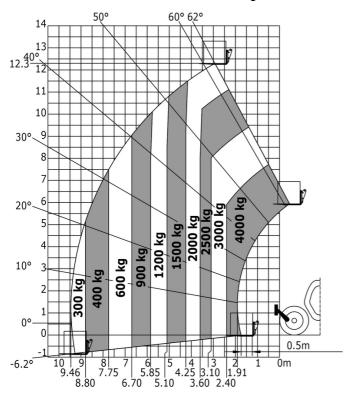




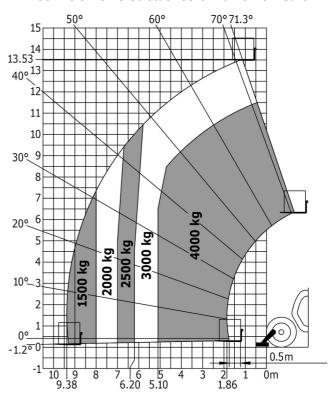


#### MT-X 1440 A - Load chart

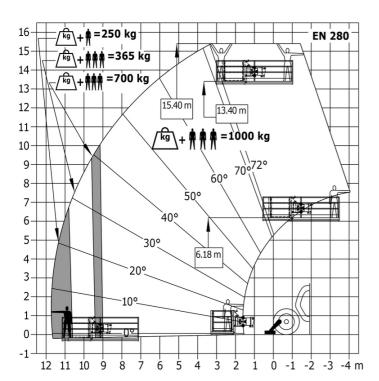
Machine on tires with forks - with levelling device Metric



### Machine on lowered stabilisers with forks Metric



# Machine on stabilisers with Man basket Metric







#### **Head Office**

B.P. 249 - 430 rue de l'Aubinière 44150 Ancenis Cedex - France Tel: +33 (0)2 40 09 10 11 - Fax: +33 (0)2 40 09 10 97 www.manitou.com



This publication provides a description of the configuration versions and options for Manitou products, which may differ for equipment. The equipment presented in this brochure may be part of a series, as an option, or it may not be available, depending on the versions. Manitou reserves the right, at any time and without notice, to amend the specifications described and represented. The specifications provided do not bind the manufacturer. For more details, please contact your Manitou agent. This is not a contractually binding document. The presentation of the products is not contractually binding. List of specifications non-exhaustive. The logos as well as the visual identity of the company are owned by Manitou and cannot be used without authorisation. All rights reserved. The photos and diagrams contained in this brochure are only provided for consultation and information purposes.

MANITOU BF SA - Limited company with board of directors - Share capital: 39,668,399 euros - 857 802 508 RCS Nantes