Technical sheet:

# MT-X 1440 A



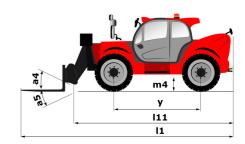


	MT-X 1440 A Created on May 19, 2024 at 11:38:39 PM	JTC
Capacities	Metric	
Max. capacity	4000 kg	
Max. lifting height	13.53 m	
Max. outreach	9.46 m	
Breakout force with bucket	8800 daN	
Weight and dimensions		
Overall length to carriage	l11 6.02 m	
Overall width	b1 2.42 m	
Overall height	h17 2.45 m	
Wheelbase	y 3.07 m	
Ground clearance	m4 0.37 m	
Overall cab width	b4 0.89 m	
Tilt-up angle	a4 12 °	
Tilt-down angle	a5 114°	
External turning radius (over tyres)	Wa1 3.94 m	
Overall weight	11755 kg	
Unladen weight (with man basket)	11755 kg	
Tires type	Pneumatic	
Standard tires	Alliance 400/80 - 24 - 162A8	
Forks length / width / section	I / e / s 1200 mm x 125 mm / 45 mm	
Performances		
Lifting	15.70 s	
Lowering	13.30 s	
Extension	19.20 s	
Retraction	14.80 s	
Crowd	4 s	
Dump	4 s	
Engine		
Engine brand	Perkins	
Engine norm	Stage IIIA	
Max. fuel sulphur content	5000 ppm	
Engine model	1104D-44TA	
Number of cylinders / Capacity of cylinders	4 - 4400 cm³	
I.C. Engine power rating - Power	101 Hp / 74.50 kW	
Max. torque / Engine rotation	400 Nm @ 1400 rpm	
Drawbar pull (Laden)	8250 daN	
Transmission		
Transmission type	Torque converter	
Number of gears (forward / reverse)	4 / 4	
Max. travel speed	24.90 km/h	
Parking brake	Automatic Negative Hand-brake	
Service brake	Oil-immersed multi-discs braking on front & rea	ar
	axles	
Hydraulics		
Hydraulic pump type	Gear pump	
Hydraulic flow / Pressure	167 l/min-265 bar	
Tank capacities	11.40	
Engine oil	11.40	
Hydraulic oil Fuel tank	135 l 140 l	
Noise and vibration	1401	
	82 dB	
Noise at driving position (LpA)	105 dB	
Noise to environment (LwA)  Vibration on hands/arms		
Compatible platform	< 2.50 m/s²	
	0 1000 kg	
Platform capacity	Q 1000 kg 3	
Number of people		
Platform dimensions (length x width)		
Platform weight*	1150 kg	
Miscellaneous  Storing whools (front / ross)	2/2	
Steering wheels (front / rear)	2/2	
Drive wheels (front / rear) Safety cab homologation	ROPS - FOPS level 2 cab	
Sarety can nomologation  Controls	KUPS - FUPS level 2 cab	
Outrois	J5M	

# MT-X 1440 A - Dimensional drawing

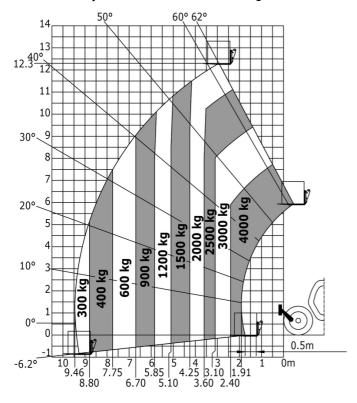




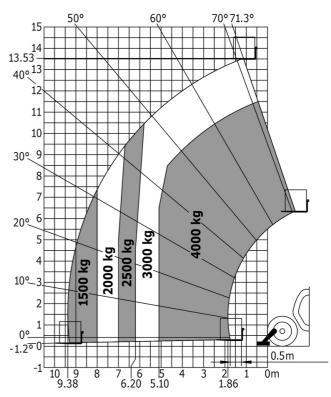


### MT-X 1440 A - Load chart

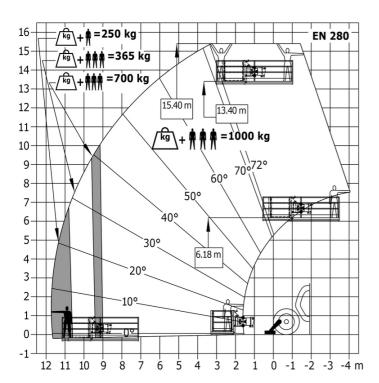
Machine on tyres with forks - with levelling device Metric



### Machine on lowered stabilisers with forks Metric



# Machine on stabilisers with Man basket Metric







#### **Head Office**

B.P. 249 - 430 rue de l'Aubinière 44150 Ancenis Cedex - France Tel: +33 (0)2 40 09 10 11 - Fax: +33 (0)2 40 09 10 97 www.manitou.com



This publication provides a description of the configuration versions and options for Manitou products, which may differ for equipment. The equipment presented in this brochure may be part of a series, as an option, or it may not be available, depending on the versions. Manitou reserves the right, at any time and without notice, to amend the specifications described and represented. The specifications provided do not bind the manufacturer. For more details, please contact your Manitou agent. This is not a contractually binding document. The presentation of the products is not contractually binding. List of specifications non-exhaustive. The logos as well as the visual identity of the company are owned by Manitou and cannot be used without authorisation. All rights reserved. The photos and diagrams contained in this brochure are only provided for consultation and information purposes.

MANITOU BF SA - Limited company with board of directors - Share capital: 39,668,399 euros - 857 802 508 RCS Nantes