Technical sheet:

# MT-X 1440 A

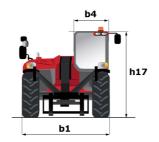


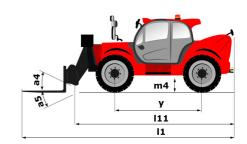


	<b>MT-X 1440 A</b> Created on April 29, 2024 at 2:43:59 AM UT
Capacities	Metric
Max. capacity	4000 kg
Max. lifting height	13.53 m
Max. outreach	9.46 m
Breakout force with bucket	8800 daN
Weight and dimensions	
Overall length to carriage	l11 6.02 m
Overall width	b1 2.42 m
Overall height	h17 2.45 m
Vheelbase	y 3.07 m
Ground clearance	m4 0.37 m
Overall cab width	b4 0.89 m
Tilt-up angle	a4 12°
ilt-down angle	a5 114°
	Wa1 3.94 m
xternal turning radius (over tyres)	
Overall weight	11755 kg
Inladen weight (with man basket)	11755 kg
ires type	Pneumatic
Standard tires	Alliance 400/80 - 24 - 162A8
orks length / width / section	I / e / s 1200 mm x 125 mm / 45 mm
erformances	
ifting	15.70 s
owering	13.30 s
extension	19.20 s
Retraction	14.80 s
Crowd	4 s
Dump	4 s
ingine	
ingine brand	Perkins
ingine norm	Stage IIIA
Max. fuel sulphur content	5000 ppm
ingine model	1104D-44TA
Number of cylinders / Capacity of cylinders	4 - 4400 cm <sup>3</sup>
C. Engine power rating - Power	101 Hp / 74.50 kW
Aax. torque / Engine rotation	400 Nm @ 1400 rpm
Drawbar pull (Laden)	8250 daN
ransmission	0200 duit
ransmission type	Torque converter
lumber of gears (forward / reverse)	4 / 4
Max. travel speed	24.90 km/h
Parking brake	Automatic Negative Hand-brake
aiking blake	
ervice brake	Oil-immersed multi-discs braking on front & rear axles
lydraulics	
lydraulic pump type	Gear pump
lydraulic flow / Pressure	167 l/min-265 bar
ank capacities	107 I/IIIII 200 BUI
ingine oil	11.40
lydraulic oil	1351
uel tank	140
	1401
Noise and vibration	00 dD
loise at driving position (LpA)	82 dB
loise to environment (LwA)	105 dB
ibration on hands/arms	< 2.50 m/s²
ompatible platform	
Platform capacity	Q 1000 kg
lumber of people	3
Platform dimensions (length x width)	lp / ep 5000 m x 1200 m
Platform weight*	1150 kg
Miscellaneous	
Steering wheels (front / rear)	2/2
Orive wheels (front / rear)	2/2
Safety cab homologation	ROPS - FOPS level 2 cab
Controls	JSM

# MT-X 1440 A - Dimensional drawing

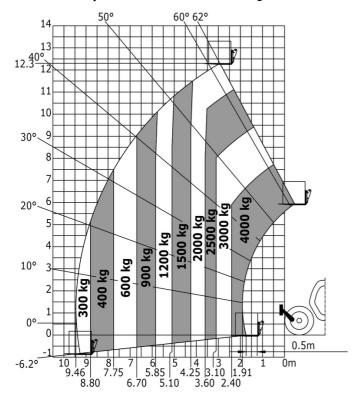




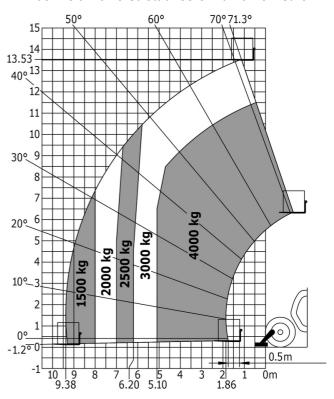


### MT-X 1440 A - Load chart

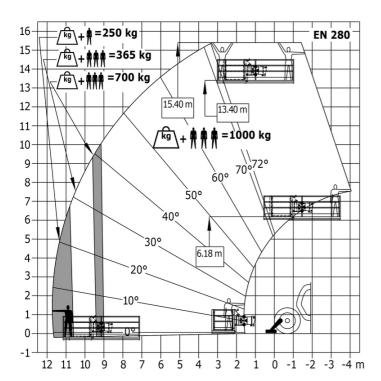
Machine on tyres with forks - with levelling device Metric



### Machine on lowered stabilisers with forks Metric



# Machine on stabilisers with Man basket Metric







#### **Head Office**

B.P. 249 - 430 rue de l'Aubinière 44150 Ancenis Cedex - France Tel: +33 (0)2 40 09 10 11 - Fax: +33 (0)2 40 09 10 97 www.manitou.com



This publication provides a description of the configuration versions and options for Manitou products, which may differ for equipment. The equipment presented in this brochure may be part of a series, as an option, or it may not be available, depending on the versions. Manitou reserves the right, at any time and without notice, to amend the specifications described and represented. The specifications provided do not bind the manufacturer. For more details, please contact your Manitou agent. This is not a contractually binding document. The presentation of the products is not contractually binding. List of specifications non-exhaustive. The logos as well as the visual identity of the company are owned by Manitou and cannot be used without authorisation. All rights reserved. The photos and diagrams contained in this brochure are only provided for consultation and information purposes.

MANITOU BF SA - Limited company with board of directors - Share capital: 39,668,399 euros - 857 802 508 RCS Nantes