Technical sheet:

# MT-X 1440 A

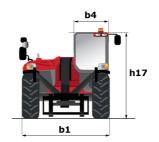


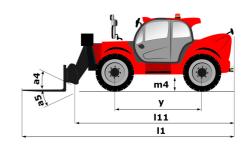


	MT-X 1440 A Created on May	6, 2024 at 3:14:25 PM UT
Capacities		Metric
Max. capacity		4000 kg
Max. lifting height		13.53 m
Max. outreach		9.46 m
Breakout force with bucket		8800 daN
Weight and dimensions		
Overall length to carriage	I11	6.02 m
Overall width	b1	2.42 m
Overall height	h17	2.45 m
Wheelbase	y	3.07 m
Ground clearance	m4	0.37 m
Overall cab width	b4	0.89 m
	a4	12 °
Filt-tup angle		
Filt-down angle	a5	114 °
External turning radius (over tyres)	Wa1	3.94 m
Overall weight		11755 kg
Jnladen weight (with man basket)		11755 kg
ires type		Pneumatic
Standard tires		e 400/80 - 24 - 162A8
orks length / width / section	I / e / s 1200 m	m x 125 mm / 45 mm
Performances		15.70
Lifting		15.70 s
owering		13.30 s
Extension		19.20 s
Retraction		14.80 s
Crowd		4 s
Dump		4 s
Engine Control of the		
ingine brand		Perkins
Engine norm		Stage IIIA
Max. fuel sulphur content		5000 ppm
Engine model		1104D-44TA
Number of cylinders / Capacity of cylinders		4 - 4400 cm <sup>3</sup>
.C. Engine power rating - Power	10	1 Hp / 74.50 kW
Max. torque / Engine rotation	400	Nm @ 1400 rpm
Drawbar pull (Laden)		8250 daN
Fransmission		
Fransmission type	Т	orque converter
Number of gears (forward / reverse)		4 / 4
Max. travel speed		24.90 km/h
Parking brake	Automati	c Negative Hand-brake
		Iti-discs braking on front & rear
Service brake		axles
Hydraulics		
łydraulic pump type		Gear pump
Hydraulic flow / Pressure	16	7 I/min-265 bar
Tank capacities		
ingine oil		11.40 l
lydraulic oil		135 I
iuel tank		140 l
loise and vibration		
loise at driving position (LpA)		82 dB
loise to environment (LwA)		105 dB
fibration on hands/arms		< 2.50 m/s <sup>2</sup>
Compatible platform		50, 0
Platform capacity	Q	1000 kg
lumber of people	Ų	3
• •	In / cm	
Platform dimensions (length x width)	lp / ep 50	000 m x 1200 m
latform weight*		1150 kg
Para Haranana -		
teering wheels (front / rear)		2/2
Miscellaneous Steering wheels (front / rear) Drive wheels (front / rear) Safety cab homologation		2 / 2 2 / 2 - FOPS level 2 cab

# MT-X 1440 A - Dimensional drawing

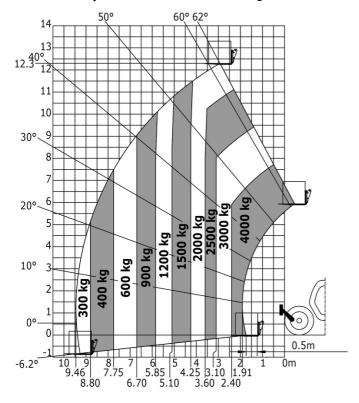




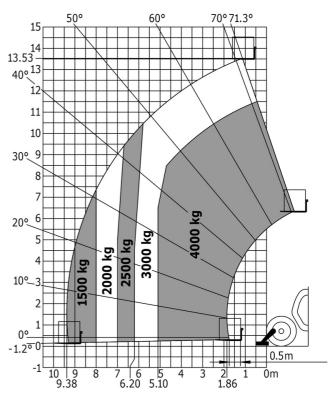


### MT-X 1440 A - Load chart

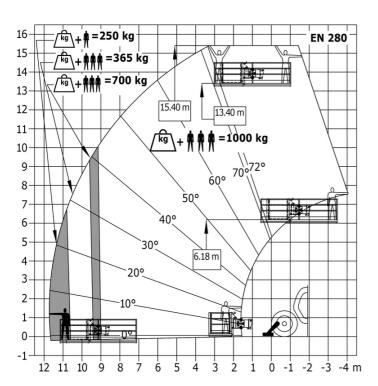
Machine on tyres with forks - with levelling device Metric



### Machine on lowered stabilisers with forks Metric



# Machine on stabilisers with Man basket Metric







#### **Head Office**

B.P. 249 - 430 rue de l'Aubinière 44150 Ancenis Cedex - France Tel: +33 (0)2 40 09 10 11 - Fax: +33 (0)2 40 09 10 97 www.manitou.com



This publication provides a description of the configuration versions and options for Manitou products, which may differ for equipment. The equipment presented in this brochure may be part of a series, as an option, or it may not be available, depending on the versions. Manitou reserves the right, at any time and without notice, to amend the specifications described and represented. The specifications provided do not bind the manufacturer. For more details, please contact your Manitou agent. This is not a contractually binding document. The presentation of the products is not contractually binding. List of specifications non-exhaustive. The logos as well as the visual identity of the company are owned by Manitou and cannot be used without authorisation. All rights reserved. The photos and diagrams contained in this brochure are only provided for consultation and information purposes.

MANITOU BF SA - Limited company with board of directors - Share capital: 39,668,399 euros - 857 802 508 RCS Nantes