Technical sheet :

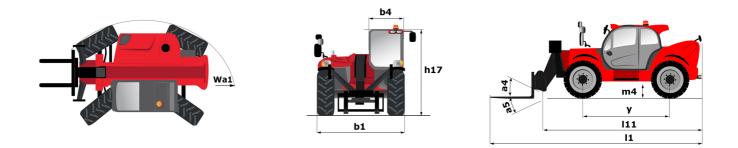
## **MT-X 1840**





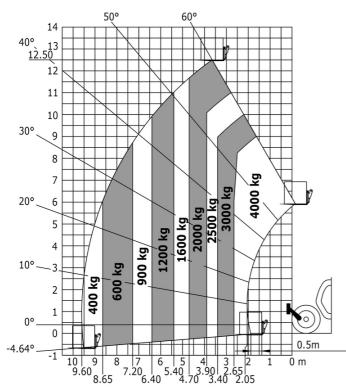
	<b>мт-х 1840</b> Created on	<b>мт-х 1840</b> Created on September 11, 2025 at 11:07 AM U	
Capacities		Metric	
lax. capacity		4000 kg	
lax. lifting height		17.55 m	
laximum outreach		13.08 m	
Breakout force with bucket		7500 daN	
Neight and dimensions			
Overall length to carriage	l11	6.16 m	
ength to face of forks	12	6.27 m	
Overall width	b1	2.42 m	
Overall height	h17	2.45 m	
Wheelbase	у	3.07 m	
Ground clearance	m4	0.37 m	
Overall cab width	b4	0.89 m	
Tilt-up angle	a4	12 °	
Tilt-down angle	a5	114 °	
External turning radius (over tyres)	Wa1	3.94 m	
Unladen weight (with forks)	Wal	11630 kg	
Overall weight		11600 kg	
Tires type		Pneumatic	
Standard tires	11.1.	Alliance 400/80 - 24 -162A8	
Forks length / width / section	l / e / s	1200 mm x 125 mm x 50 mm	
Performances			
Lifting		17.30 s	
Lowering		12.70 s	
Extension		16.10 s	
Retraction		15.60 s	
Crowd		5 s	
Dump		4 s	
Engine			
Engine brand		Perkins	
Engine norm		Stage IIIA	
Engine model		1104D-44TA	
Number of cylinders / Capacity of cylinders		4 - 4400 cm <sup>3</sup>	
I.C. Engine power rating - Power		101 Hp / 74.50 kW	
Max. torque / Engine rotation		400 Nm @ 1400 rpm	
Drawbar pull (Laden)		10000 daN	
Transmission			
Transmission type		Torque converter	
Number of gears (forward / reverse)		4 / 4	
Max. travel speed		24.90 km/h	
Max. travel speed (may vary according to applicable regulations)		24.90 km/h	
Parking brake		Automatic Negative Hand-brake	
Oracia - hasha	Oi	l-immersed multi-discs braking on front & rea	
Service brake		axles	
Hydraulics			
Hydraulic pump type		Gear pump	
Hydraulic flow / Pressure		167 l/min-270 bar	
Tank capacities			
Engine oil		11.40 l	
Hydraulic oil		135 I	
Hydraulic tank capacity		175 I	
Fuel tank		140 I	
Noise and vibration			
Noise at driving position (LpA)		82 dB	
Noise to environment (LwA)		105 dB	
Vibration on hands/arms		< 2.50 m/s <sup>2</sup>	
Miscellaneous		- 2.00 11/3	
Steering wheels (front / rear)		2/2	
Steering wheels (HUIL/ Heal)		2/2	
Drive wheels (front / roor)			
Drive wheels (front / rear) Cab certification		Cabin ROPS - FOPS level 2	

## MT-X 1840 - Dimensional drawing

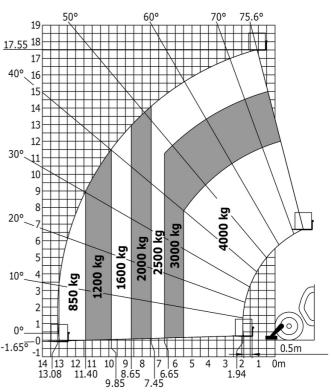


MT-X 1840 - Load chart

Machine on tires with forks - with levelling device Metric



Machine on lowered stabilisers with forks Metric





Head Office B.P. 249 - 430 rue de l'Aubinière 44150 Ancenis Cedex - France Tel: +33 (0)2 40 09 10 11 - Fax: +33 (0)2 40 09 10 97 www.manitou.com



This publication provides a description of the configuration versions and options for Manitou products, which may differ for equipment. The equipment presented in this brochure may be part of a series, as an option, or it may not be available, depending on the versions. Manitou reserves the right, at any time and without notice, to amend the specifications described and represented. The specifications provided do not bind the manufacturer. For more details, please contact your Manitou agent. This is not a contractually binding document. The presentation of the products is not contractually binding. List of specifications non-exhaustive. The logos as well as the visual identity of the company are owned by Manitou and cannot be used without authorisation. All rights reserved. The photos and diagrams contained in this brochure are only provided for consultation and information purposes.

MANITOU BF SA - Limited company with board of directors - Share capital: 39,668,399 euros - 857 802 508 RCS Nantes