Technical sheet :

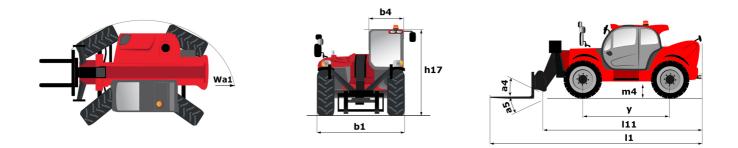
MT-X 1840





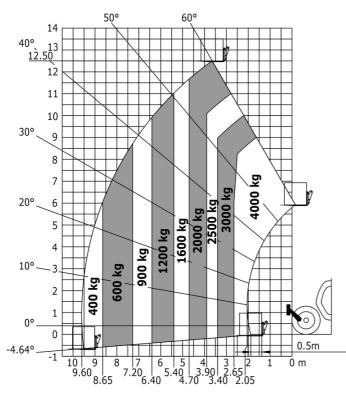
	MT-X 1840 Created on September 9, 2025 at 6:	мт-х 1840 Created on September 9, 2025 at 6:52 PM U	
Capacities	Metric		
Max. capacity	4000 kg		
Max. lifting height	17.55 m		
faximum outreach	13.08 m		
Breakout force with bucket	7500 daN		
Neight and dimensions			
Dverall length to carriage	l11 6.16 m		
ength to face of forks	l2 6.27 m		
Dverall width	b1 2.42 m		
Dverall height	h17 2.45 m		
Vheelbase	y 3.07 m		
Ground clearance	m4 0.37 m		
Dverall cab width	b4 0.89 m		
Tilt-up angle	a4 12 °		
iilt-down angle	a4 12 a5 114 °		
External turning radius (over tyres)	Wa1 3.94 m		
Jnladen weight (with forks)	11630 kg		
Dverall weight	11600 kg		
Fires type	Pneumatic	0	
Standard tires	Alliance 400/80 - 24 - 162A		
Forks length / width / section	l / e / s 1200 mm x 125 mm x 50 m		
Performances			
ifting .	17.30 s		
owering	12.70 s		
Extension	16.10 s		
Retraction	15.60 s		
Crowd	5 s		
Dump	4 s		
Engine			
Engine brand	Perkins		
Engine norm	Stage IIIA		
Engine model	1104D-44TA		
Number of cylinders / Capacity of cylinders	4 - 4400 cm³		
.C. Engine power rating - Power	101 Hp / 74.50 kW		
Max. torque / Engine rotation	400 Nm @ 1400 rpm		
Drawbar pull (Laden)	10000 daN		
Transmission			
Fransmission type	Torque converter		
Number of gears (forward / reverse)	4 / 4		
Max. travel speed	24.90 km/h		
Max. travel speed (may vary according to applicable regulations)	24.90 km/h		
Parking brake	Automatic Negative Hand-bra	ike	
Service brake	Oil-immersed multi-discs braking on	front & rea	
	axles		
lydraulics			
Hydraulic pump type	Gear pump		
lydraulic flow / Pressure	167 l/min-270 bar		
Fank capacities			
ingine oil	11.40 l		
łydraulic oil	135		
łydraulic tank capacity	175		
uel tank	140		
Noise and vibration			
loise at driving position (LpA)	82 dB		
loise to environment (LwA)	105 dB		
/ibration on hands/arms	< 2.50 m/s²		
Viscellaneous			
Steering wheels (front / rear)	2/2		
Drive wheels (front / rear)	2/2		
Cab certification	Cabin ROPS - FOPS level 2		
Controls	JSM		

MT-X 1840 - Dimensional drawing

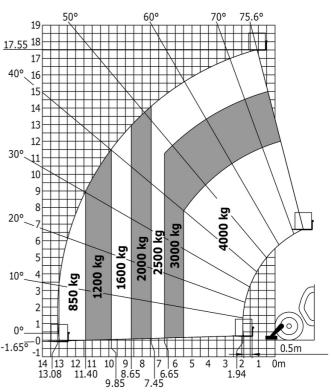


MT-X 1840 - Load chart

Machine on tires with forks - with levelling device Metric



Machine on lowered stabilisers with forks Metric





Head Office B.P. 249 - 430 rue de l'Aubinière 44150 Ancenis Cedex - France Tel: +33 (0)2 40 09 10 11 - Fax: +33 (0)2 40 09 10 97 www.manitou.com



This publication provides a description of the configuration versions and options for Manitou products, which may differ for equipment. The equipment presented in this brochure may be part of a series, as an option, or it may not be available, depending on the versions. Manitou reserves the right, at any time and without notice, to amend the specifications described and represented. The specifications provided do not bind the manufacturer. For more details, please contact your Manitou agent. This is not a contractually binding document. The presentation of the products is not contractually binding. List of specifications non-exhaustive. The logos as well as the visual identity of the company are owned by Manitou and cannot be used without authorisation. All rights reserved. The photos and diagrams contained in this brochure are only provided for consultation and information purposes.

MANITOU BF SA - Limited company with board of directors - Share capital: 39,668,399 euros - 857 802 508 RCS Nantes