Technical sheet :

MT-X 1840

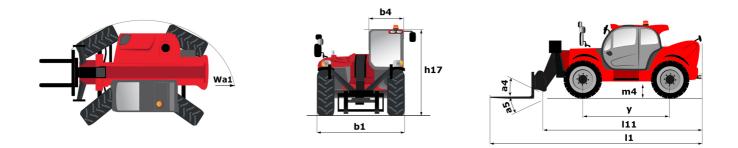




	1T-X 1840	Created	on August	1. 2025	at 1	1:19	PM I	UTC
--	-----------	---------	-----------	---------	------	------	------	-----

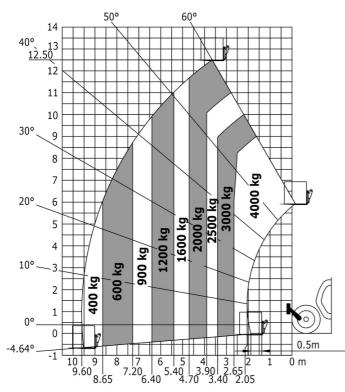
	мт-х 1840 Created on A	-
Capacities		Metric
Max. capacity		4000 kg
Aax. lifting height		17.55 m
Maximum outreach		13.08 m
Breakout force with bucket		7500 daN
Neight and dimensions		
Overall length to carriage	111	6.16 m
ength to face of forks	12	6.27 m
Overall width	b1	2.42 m
Overall height	h17	2.45 m
Nheelbase	у	3.07 m
Ground clearance	m4	0.37 m
Overall cab width	b4	0.89 m
Tilt-up angle	a4	12 °
Tilt-down angle	a5	114 °
External turning radius (over tyres)	Wa1	3.94 m
Jnladen weight (with forks)		11630 kg
Dverall weight		11600 kg
Tires type		Pneumatic
Standard tires		Alliance 400/80 - 24 -162A8
Forks length / width / section Performances	l/e/s 1	200 mm x 125 mm x 50 mm
		47.00
Lifting		17.30 s
Lowering		12.70 s
Extension		16.10 s
Retraction		15.60 s
Crowd		5 s
Dump		4 s
Engine		
Engine brand		Perkins
Engine norm		Stage IIIA
Engine model		1104D-44TA
Number of cylinders / Capacity of cylinders		4 - 4400 cm ³
I.C. Engine power rating - Power		101 Hp / 74.50 kW
Max. torque / Engine rotation		400 Nm @ 1400 rpm
Drawbar pull (Laden)		10000 daN
Transmission		
Transmission type		Torque converter
Number of gears (forward / reverse)		4 / 4
Max. travel speed		24.90 km/h
		24.90 km/h
Max. travel speed (may vary according to applicable regulations)		
Parking brake		tomatic Negative Hand-brake
Service brake	Oil-immers	ed multi-discs braking on front & rea axles
Hydraulics		
Hydraulic pump type		Gear pump
Hydraulic flow / Pressure		167 I/min-270 bar
Tank capacities		
Engine oil		11.40 l
Hydraulic oil		1351
		1351
Hydraulic tank capacity		
Fuel tank		140 l
Noise and vibration		
Noise at driving position (LpA)		82 dB
Noise to environment (LwA)		105 dB
Vibration on hands/arms		< 2.50 m/s²
Miscellaneous		
Steering wheels (front / rear)		2 / 2
Drive wheels (front / rear)		2/2
Cab certification		Cabin ROPS - FOPS level 2
Controls		JSM

MT-X 1840 - Dimensional drawing

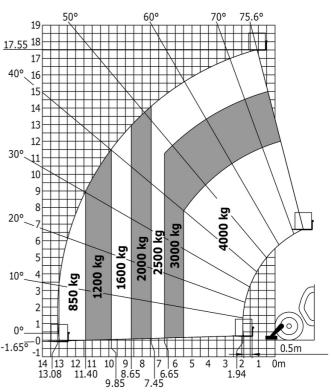


MT-X 1840 - Load chart

Machine on tires with forks - with levelling device Metric



Machine on lowered stabilisers with forks Metric





Head Office B.P. 249 - 430 rue de l'Aubinière 44150 Ancenis Cedex - France Tel: +33 (0)2 40 09 10 11 - Fax: +33 (0)2 40 09 10 97 www.manitou.com



This publication provides a description of the configuration versions and options for Manitou products, which may differ for equipment. The equipment presented in this brochure may be part of a series, as an option, or it may not be available, depending on the versions. Manitou reserves the right, at any time and without notice, to amend the specifications described and represented. The specifications provided do not bind the manufacturer. For more details, please contact your Manitou agent. This is not a contractually binding document. The presentation of the products is not contractually binding. List of specifications non-exhaustive. The logos as well as the visual identity of the company are owned by Manitou and cannot be used without authorisation. All rights reserved. The photos and diagrams contained in this brochure are only provided for consultation and information purposes.

MANITOU BF SA - Limited company with board of directors - Share capital: 39,668,399 euros - 857 802 508 RCS Nantes