Technical sheet :

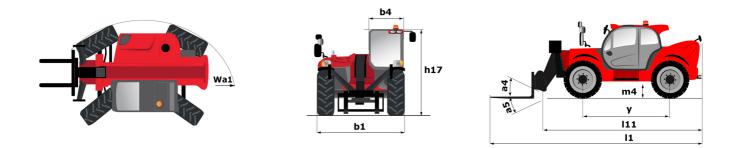
MT-X 1840





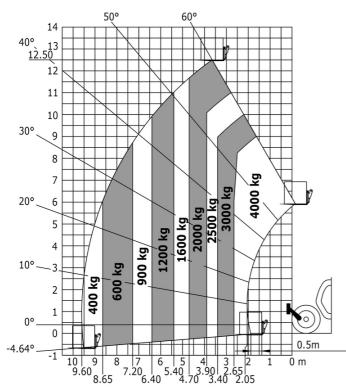
	мт-х 1840 Created on September 9, 2025 at 7:56 PM U	
Capacities	Metric	
Max. capacity	4000 kg	
Max. lifting height	17.55 m	
faximum outreach	13.08 m	
Breakout force with bucket	7500 daN	
Neight and dimensions		
Overall length to carriage	l11 6.16 m	
ength to face of forks	l2 6.27 m	
Dverall width	b1 2.42 m	
Dverall height	h17 2.45 m	
Vheelbase	y 3.07 m	
Sround clearance	m4 0.37 m	
)verall cab width	b4 0.89 m	
ïlt-up angle	a4 12 °	
iilt-down angle	a4 12 a5 114°	
External turning radius (over tyres)	Wa1 3.94 m	
Inladen weight (with forks)	11630 kg	
Dverall weight	11600 kg	
ires type	Pneumatic	
Standard tires	Alliance 400/80 - 24 - 162A8	
Forks length / width / section	l / e / s 1200 mm x 125 mm x 50 mm	
Performances		
ifting .	17.30 s	
owering	12.70 s	
Extension	16.10 s	
Retraction	15.60 s	
Crowd	5 s	
Dump	4 s	
Engine		
Engine brand	Perkins	
Engine norm	Stage IIIA	
Engine model	1104D-44TA	
Number of cylinders / Capacity of cylinders	4 - 4400 cm ³	
.C. Engine power rating - Power	101 Hp / 74.50 kW	
Max. torque / Engine rotation	400 Nm @ 1400 rpm	
Drawbar pull (Laden)	10000 daN	
Fransmission		
Fransmission type	Torque converter	
Number of gears (forward / reverse)	4 / 4	
Aax. travel speed	24.90 km/h	
Nax. travel speed (may vary according to applicable regulations)	24.90 km/h	
Parking brake	Automatic Negative Hand-brake	ż
Service brake	Oil-immersed multi-discs braking on fro	ont & rea
	axles	
lydraulics		
lydraulic pump type	Gear pump	
lydraulic flow / Pressure	167 I/min-270 bar	
fank capacities		
ingine oil	11.40 l	
łydraulic oil	135 I	
lydraulic tank capacity	175 I	
uel tank	140 l	
loise and vibration		
loise at driving position (LpA)	82 dB	
loise to environment (LwA)	105 dB	
/ibration on hands/arms	< 2.50 m/s²	
Viscellaneous		
Steering wheels (front / rear)	2/2	
Drive wheels (front / rear)	2/2	
Cab certification	Cabin ROPS - FOPS level 2	
Controls	JSM	

MT-X 1840 - Dimensional drawing

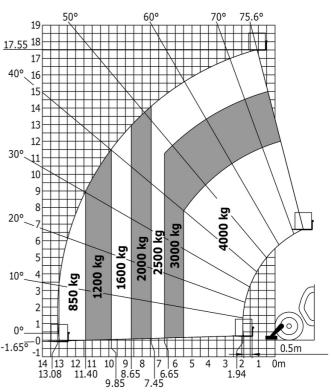


MT-X 1840 - Load chart

Machine on tires with forks - with levelling device Metric



Machine on lowered stabilisers with forks Metric





Head Office B.P. 249 - 430 rue de l'Aubinière 44150 Ancenis Cedex - France Tel: +33 (0)2 40 09 10 11 - Fax: +33 (0)2 40 09 10 97 www.manitou.com



This publication provides a description of the configuration versions and options for Manitou products, which may differ for equipment. The equipment presented in this brochure may be part of a series, as an option, or it may not be available, depending on the versions. Manitou reserves the right, at any time and without notice, to amend the specifications described and represented. The specifications provided do not bind the manufacturer. For more details, please contact your Manitou agent. This is not a contractually binding document. The presentation of the products is not contractually binding. List of specifications non-exhaustive. The logos as well as the visual identity of the company are owned by Manitou and cannot be used without authorisation. All rights reserved. The photos and diagrams contained in this brochure are only provided for consultation and information purposes.

MANITOU BF SA - Limited company with board of directors - Share capital: 39,668,399 euros - 857 802 508 RCS Nantes