Technical sheet:

# **MLT-X 625-75 H**





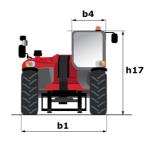
	<b>MLT-X 625-75 H</b> Created on August 2, 2025 at 9	.53 PM L
Capacities	Metric	
Max. capacity	Q 2500 kg	
Max. lifting height	h3 5.90 m	
Maximum outreach	3.30 m	
Reach at max. height	0.50 m	
Breakout force with bucket	4205 daN	
Weight and dimensions		
nladen weight (with forks)	4922 kg	
round clearance	m4 0.38 m	
Vheelbase	y 2.30 m	
verall length to carriage (with hitch)	l11 3.90 m	
verall length to carriage (without hitch)	13 3.90 m	
ront overhang	0.99 m	
Overall width	b1 1.81 m	
Overall cab width	b4 0.80 m	
Overall height	h17 2 m	
ilt-down angle	a5 117°	
ilt-up angle	a4 12°	
xternal turning radius (over tyres)	Wa1 3.31 m	14240
tandard tires	Alliance - A580 - 300/75 R18 7	4ZA6
rive wheels (front / rear)	2/2	
teering wheels (front / rear)	2/2	
erformances		
ifting	7.30 s	
owering	4.95 s	
xtension	5.20 s	
etraction	3.70 s	
Crowd	3.20 s	
Dump	3.20 s	
Engine		
ingine brand	Kubota	
ingine norm	Stage IIIA	
Max. fuel sulphur content	500 ppm	
ingine model	V3307-DI-T-E3B	
lumber of cylinders - Capacity of cylinders	4 - 3331 cm³	
C. Engine power rating / Power	75 Hp / 55.40 kW	
Max. torque / Engine rotation	265 Nm @1400 rpm	
Reversible fan	Standard	
ngine cooling system	Engine Cooling 2 radiators (water + h	ydraulic oi
ransmission		
Transmission type	Hydrostatic	
Number of gears (forward / reverse)	2/2	
Max. travel speed (may vary according to applicable regulations)	25 km/h	
Differential lock	Limited slip differential on from	ıt axle
Parking brake	Automatic Negative Hand-br	ake
Service brake	Oil-Immersed multi-discs braking on	front axle
lydraulics		
lydraulic pump type	Gear pump	
lydraulic flow - Pressure	86 l/min - 235 bar	
ank capacities		
lydraulic tank capacity	1151	
uel tank	63	
Noise and vibration		
loise at driving position (LpA) tested following NF EN 12053 norm	76 dB	
loise to environment (LwA)	104 dB	
fibration on hands/arms	< 2.50 m/s <sup>2</sup>	
Miscellaneous	· 2.00 m/3	
ractor homologation		
Cab certification	ROPS - FOPS cab (level 1	)
Controls	JSM	
Johnson	JOW	

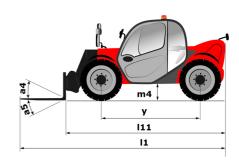
## Optional tires tab

	Overall height	Overall width
BKT - AS504 - 15/55-17 122A8	1.99 m	1.93 m
ALLIANCE - A328 - 400/55 R17.5 149A8	2.01 m	1.92 m
MICHELIN - XMCL - 280/80 R18 132A8	2.01 m	1.82 m
MICHELIN - XMCL - 280/80 R20 133A8	2.03 m	1.79 m

### MLT-X 625-75 H - Dimensional drawing

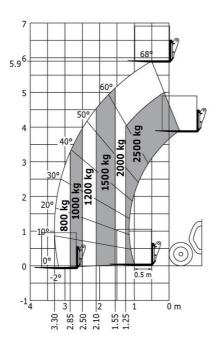






MLT-X 625-75 H - Load chart

#### Machine on tires with forks Metric







#### **Head Office**

B.P. 249 - 430 rue de l'Aubinière 44150 Ancenis Cedex - France Tel: +33 (0)2 40 09 10 11 - Fax: +33 (0)2 40 09 10 97 www.manitou.com



This publication provides a description of the configuration versions and options for Manitou products, which may differ for equipment. The equipment presented in this brochure may be part of a series, as an option, or it may not be available, depending on the versions. Manitou reserves the right, at any time and without notice, to amend the specifications described and represented. The specifications provided do not bind the manufacturer. For more details, please contact your Manitou agent. This is not a contractually binding document. The presentation of the products is not contractually binding. List of specifications non-exhaustive. The logos as well as the visual identity of the company are owned by Manitou and cannot be used without authorisation. All rights reserved. The photos and diagrams contained in this brochure are only provided for consultation and information purposes.

MANITOU BF SA - Limited company with board of directors - Share capital: 39,668,399 euros - 857 802 508 RCS Nantes