Technical sheet:

MLT-X 1035 LT LSU





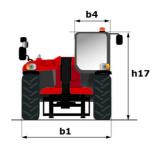
	MLT-X 1035 LT LSU Created on November 21,	2024 at 10:38 AM UT	
Capacities	N.	letric	
Max. capacity		00 kg	
Max. lifting height		60 m	
Max. outreach		06 m	
Reach at max. height		75 m	
Breakout force with bucket		00 daN	
Weight and dimensions			
Unladen weight (with forks)	83	75 kg	
Ground clearance		44 m	
Wheelbase		81 m	
Overall length to carriage (with hitch)	,	09 m	
Overall length to carriage (without hitch)		98 m	
		39 m	
Front overhang			
Overall width		40 m	
Overall cab width		98 m	
Overall height		30 m	
Tilt-down angle		19 °	
Tilt-up angle	a4	8 °	
External turning radius (over tyres)		92 m	
Standard tires	Alliance - A580	- 460/70 R24 159A8	
Drive wheels (front / rear)	<u> </u>	2 / 2	
Steering wheels (front / rear)	:	2 / 2	
Performances			
Lifting	6	.60 s	
Lowering	5	.20 s	
Extension	14	I.70 s	
Retraction	10	0.60 s	
Crowd	2	.80 s	
Dump		.50 s	
Engine			
Engine brand	Pe	erkins	
Engine norm		ge IIIA	
Max. fuel sulphur content		00 ppm	
Engine model			
Number of cylinders - Capacity of cylinders		1104D-44TA 4 - 4400 cm³	
I.C. Engine power rating / Power		4 - 4400 cm ² 101 Hp / 74.50 kW	
Max. torque / Engine rotation		410 Nm @1400 rpm	
Drawbar pull (Laden)		6680 daN Standard	
Reversible fan	Sta	indard	
Transmission			
Transmission type		converter	
Gearbox		ershuttle	
Number of gears (forward / reverse)		1 / 4	
Max. travel speed (may vary according to applicable regulations)		km/h	
Differential lock	Limited slip diffe	erential on front axle	
Parking brake	M	anual	
Service brake	Oil-immersed multi-di	scs on front & rear axles	
Hydraulics			
Hydraulic pump type	Variable disp	lacement pump	
Hydraulic flow - Pressure		in - 270 bar	
Flow sharing distributor		indard	
Tank capacities			
Hydraulic tank capacity		35 I	
Fuel tank		20 I	
Noise and vibration			
Noise at driving position (LpA) tested following NF EN 12053 norm		8 dB	
		78 dB	
Noise to environment (LwA)		104 dB < 2.50 m/s²	
Vibration on hands/arms	< 2.	OU III/S*	
Miscellaneous			
Tractor homologation			
Controls	· · · · · · · · · · · · · · · · · · ·	JSM	

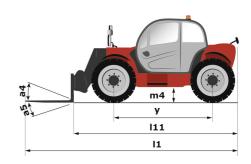
Optional tires tab

	Overall height	Overall width
ALLIANCE - A570 - 17,5 LR24		-
NOKIAN - TRI STEEL - 460/65 R24 156A8	2.27 m	2.38 m
MICHELIN - XHA - 15.5 R25		-
MICHELIN - XMCL - 460/70 R24 159A8		
MICHELIN - XMCL - 500/70 R24 P65		

MLT-X 1035 LT LSU - Dimensional drawing

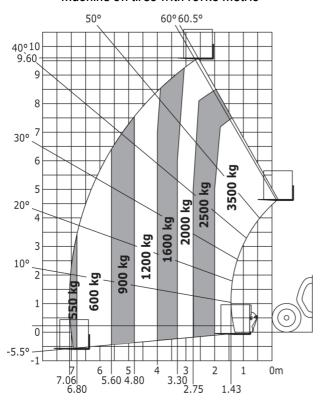






MLT-X 1035 LT LSU - Load chart

Machine on tires with forks Metric







Head Office

B.P. 249 - 430 rue de l'Aubinière 44150 Ancenis Cedex - France Tel: +33 (0)2 40 09 10 11 - Fax: +33 (0)2 40 09 10 97 www.manitou.com



This publication provides a description of the configuration versions and options for Manitou products, which may differ for equipment. The equipment presented in this brochure may be part of a series, as an option, or it may not be available, depending on the versions. Manitou reserves the right, at any time and without notice, to amend the specifications described and represented. The specifications provided do not bind the manufacturer. For more details, please contact your Manitou agent. This is not a contractually binding document. The presentation of the products is not contractually binding. List of specifications non-exhaustive. The logos as well as the visual identity of the company are owned by Manitou and cannot be used without authorisation. All rights reserved. The photos and diagrams contained in this brochure are only provided for consultation and information purposes.

MANITOU BF SA - Limited company with board of directors - Share capital: 39,668,399 euros - 857 802 508 RCS Nantes