Technical sheet:

MLT-X 1035 LT LSU





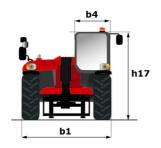
	MLT-X 1035 LT LSU Created on April 2, 2025 at 12	2:01 PM UT
Capacities	Metric	
Max. capacity	Q 3500 kg	
Max. lifting height	h3 9.60 m	
Max. outreach	7.06 m	
Reach at max. height	2.75 m	
Breakout force with bucket	6000 daN	
Weight and dimensions	0000 dan	
-	0275 km	
Unladen weight (with forks)	8375 kg	
Ground clearance	m4 0.44 m	
Wheelbase	y 2.81 m	
Overall length to carriage (with hitch)	l11 5.09 m	
Overall length to carriage (without hitch)	13 4.98 m	
Front overhang	1.39 m	
Overall width	b1 2.40 m	
Overall cab width	b4 0.98 m	
Overall height	h17 2.30 m	
Tilt-down angle	a5 119°	
Tilt-up angle	a4 8 °	
External turning radius (over tyres)	Wa1 3.92 m	
Standard tires	Alliance - A580 - 460/70 R24	159A8
Drive wheels (front / rear)	2/2	
Steering wheels (front / rear)	2/2	
Performances	LIL	
	6.60 s	
Lifting		
Lowering	5.20 s	
Extension	14.70 s	
Retraction	10.60 s	
Crowd	2.80 s	
Dump	2.50 s	
Engine		
Engine brand	Perkins	
Engine norm	Stage IIIA	
Max. fuel sulphur content	5000 ppm	
Engine model	1104D-44TA	
Number of cylinders - Capacity of cylinders	4 - 4400 cm ³	
I.C. Engine power rating / Power	101 Hp / 74.50 kW	
Max. torque / Engine rotation	410 Nm @1400 rpm	
Drawbar pull (Laden)	6680 daN	
Reversible fan	Standard	
Transmission		
Transmission type	Torque converter	
Gearbox	Powershuttle	
Number of gears (forward / reverse)		
- , ,	4/4	
Max. travel speed (may vary according to applicable regulations)	35 km/h	
Differential lock	Limited slip differential on fro	ont axle
Parking brake	Manual	
Service brake	Oil-immersed multi-discs on front	& rear axles
Hydraulics		
Hydraulic pump type	Variable displacement pu	mp
Hydraulic flow - Pressure	110 l/min - 270 bar	
Flow sharing distributor	Standard	
Tank capacities		
Hydraulic tank capacity	135	
Fuel tank	120	
Noise and vibration		
Noise at driving position (LpA) tested following NF EN 12053 norm	78 dB	
Noise to environment (LWA)	104 dB	
Vibration on hands/arms		
	< 2.50 m/s ²	
Miscellaneous		
Tractor homologation		
Controls	JSM	

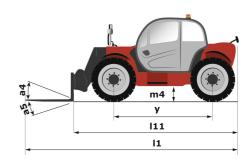
Optional tires tab

	Overall height	Overall width
ALLIANCE - A570 - 17,5 LR24	-	-
NOKIAN - TRI STEEL - 460/65 R24 156A8	2.27 m	2.38 m
MICHELIN - XHA - 15.5 R25 158A2	-	-
MICHELIN - XMCL - 500/70 R24 P65		-

MLT-X 1035 LT LSU - Dimensional drawing

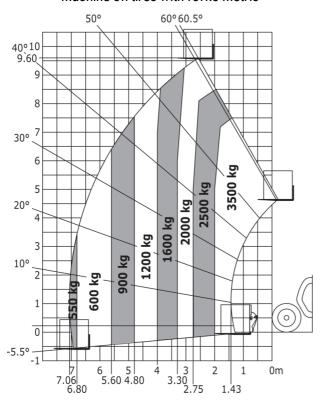






MLT-X 1035 LT LSU - Load chart

Machine on tires with forks Metric







Head Office

B.P. 249 - 430 rue de l'Aubinière 44150 Ancenis Cedex - France Tel: +33 (0)2 40 09 10 11 - Fax: +33 (0)2 40 09 10 97 www.manitou.com



This publication provides a description of the configuration versions and options for Manitou products, which may differ for equipment. The equipment presented in this brochure may be part of a series, as an option, or it may not be available, depending on the versions. Manitou reserves the right, at any time and without notice, to amend the specifications described and represented. The specifications provided do not bind the manufacturer. For more details, please contact your Manitou agent. This is not a contractually binding document. The presentation of the products is not contractually binding. List of specifications non-exhaustive. The logos as well as the visual identity of the company are owned by Manitou and cannot be used without authorisation. All rights reserved. The photos and diagrams contained in this brochure are only provided for consultation and information purposes.

MANITOU BF SA - Limited company with board of directors - Share capital: 39,668,399 euros - 857 802 508 RCS Nantes