Technical sheet:

170 AETJ-L

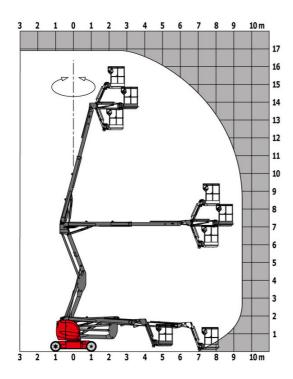


	170 AETJ-L Creat	ed on 21 November 2024 at 18:28 l
Capacities		Metric
Norking height	h21	16.90 m
Platform height	h7	14.90 m
lax. outreach		9.43 m
verhang		7 m
endular arm rotation (top / bottom)		+65 ° / -65 °
latform capacity	Q	200 kg
urret rotation		355 °
latform rotation (right / left)		66 ° / 59 °
umber of people (indoor / outdoor)		2/2
/eight and dimensions		·
latform weight*		6950 kg
latform dimensions (length x width)	lp / ep	1.20 m x 0.92 m
loor height (access)	h20	0.40 m
verall length	l1	6.84 m
verall width	b1	1.75 m
verall height	h17	1.97 m
•		
verall length (stowed)	l9	5.12 m
verall height (stowed)	h18 ***	2.04 m
ib length	l13 -	1.26 m
ounterweight offset (turret at 90Ű)	a7	0.08 m
ounterweight Oversize / Reach		0.08 m
xternal turning radius	Wa3	4.30 m
round clearance at centre of wheelbase	m2	0.14 m
Vheelbase	У	2 m
erformances		
rive speed - stowed		5 km/h
rive speed - raised		0.60 km/h
radeability		22 %
ermissible leveling		3 °
/heels		
ires type		Solid non-marking tires
tandard tires		24 x 7.5 in / 600 x 190 mm
rive wheels (front / rear)		0 / 2
teering wheels (front / rear)		2 / 0
raking wheels (front / rear)		0 / 2
ngine/Battery		
lectric engine power rating		2 x 4.50 kW
lectric lift pump		3.70 kW
attery voltage		48 V
attery nominal voltage / capacity		48 V / 240 Ah
attery energy		11 kWh
n-board charger (V / A)		48 V / 30 A
discellaneous		
umber of cycles with STD Battery (HIRD)		46
round Pressure		16.60 dan/cm2
ydraulic Pressure		210 bar
ydraulic tank capacity		15
ibration on hands/arms		< 0.66 m/s²
tandards compliance		2.23
his machine is in compliance with:		European directives: 2006/42/EC- Machinery (revised EN280:2013) - 2004/108/EC (EMC) - 2006/95/EC (Low voltage)

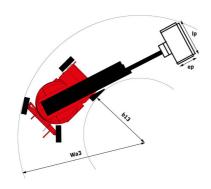
^{*}Varies according to options and standards of the country to which the machine is delivered

170 AETJ-L - Load chart

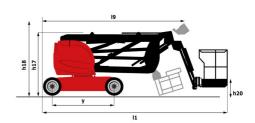
Load Chart metric



170 AETJ-L - Dimensional drawing







Equipment

230V Predisposition Audible alarm and illuminated indicator lamp (leveling, overload, lowering) Battery charge indicator lamp CAN bus technology Emergency stop button in platform and on frame Horn in the platform Hour meter Integrated diagnostic assistance Manual emergency lowering Multi-voltage integrated charger Negative-type braking on rear wheels Non-marking rubber tyres Pendular arm Platform with open-work floor Proportional controls Slinging and securing rings Tool box in platform Traction battery Travel possible at maximum height

Optional
110 or 230V plug with differential circuit breaker
Biodegradable oil
Cold weather kit
Cold weather protection oil
High capacity starting battery
LED strobe Light on the basket
LED strobe light on the turret
Lights
Maintenance-free battery
Personalized paintwork
Protective cover for control panel
SMS : Safe Man System
Safety hamess
Water predisposition
Working headlight in platform





Head Office

B.P. 249 - 430 rue de l'Aubinière 44150 Ancenis Cedex - France Tel: +33 (0)2 40 09 10 11 - Fax: +33 (0)2 40 09 10 97 www.manitou.com



This publication provides a description of the configuration versions and options for Manitou products, which may differ for equipment. The equipment presented in this brochure may be part of a series, as an option, or it may not be available, depending on the versions. Manitou reserves the right, at any time and without notice, to amend the specifications described and represented. The specifications provided do not bind the manufacturer. For more details, please contact your Manitou agent. This is not a contractually binding document. The presentation of the products is not contractually binding. List of specifications non-exhaustive. The logos as well as the visual identity of the company are owned by Manitou and cannot be used without authorisation. All rights reserved. The photos and diagrams contained in this brochure are only provided for consultation and information purposes.

MANITOU BF SA - Limited company with board of directors - Share capital: 39,668,399 euros - 857 802 508 RCS Nantes