Technical sheet:

150 AETJ-C

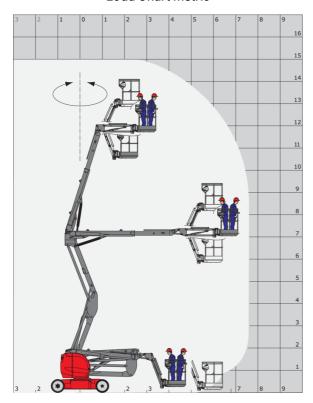


150 AETJ-C Created on November 21, 2024 at		ed on November 21, 2024 at 7:42 PM 01
Capacities		Metric
Working height	h21	15 m
Platform height	h7	12.98 m
Max. outreach		7.60 m
Overhang		7.07 m
Pendular arm rotation (top / bottom)		+65 ° / -65 °
Platform capacity	Q	200 kg
Turret rotation		355 °
Platform rotation (right / left)		66 ° / 59 °
Number of people (indoor / outdoor)		2/2
Weight and dimensions		
Platform weight*		6700 kg
Platform dimensions (length x width)	lp / ep	1.20 m x 0.92 m
Floor height (access)	h20	0.40 m
Overall length	l1	6.05 m
Overall width	b1	1.50 m
Overall height	h17	1.97 m
Overall length (stowed)	19	4.40 m
Overall height (stowed)	h18 ***	2.08 m
Jib length	l13	1.26 m
Counterweight offset (turret at 90Ű)	a7	0.12 m
Counterweight Oversize / Reach	u,	0.12 m
External turning radius	Wa3	3.96 m
Ground clearance at centre of wheelbase	m2	0.14 m
Wheelbase	V	2 m
Performances	,	2111
Drive speed - stowed		5 km/h
Drive speed - raised		0.60 km/h
Gradeability		22 %
Permissible leveling		3 °
Wheels		
Tires type		Solid non-marking tires
Standard tires		24 x 7.5 in / 600 x 190 mm
Drive wheels (front / rear)		0 / 2
Steering wheels (front / rear)		2 / 0
Braking wheels (front / rear)		0 / 2
Engine/Battery		0 / 2
Battery nominal voltage / capacity		48 V / 240 Ah
Battery energy		11 kWh
On-board charger (V / A)		48 V / 30 A
Miscellaneous		40 V / 30 A
Number of cycles with STD Battery (HIRD)		46
Ground Pressure		13.50 dan/cm2
Hydraulic Pressure		210 bar
•		210 bar 15 l
Hydraulic tank capacity		< 70 dB
Noise to environment (LwA)		< 70 aB < 0.52 m/s²
Vibration on hands/arms		< U.32 M/S²
Standards compliance This machine is in compliance with:		European directives: 2006/42/EC- Machinery (revised EN280:2013) - 2004/108/EC (EMC) - 2006/95/EC (Low voltage)

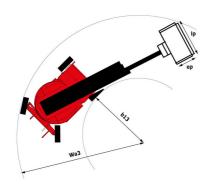
^{*}Varies according to options and standards of the country to which the machine is delivered

150 AETJ-C - Load chart

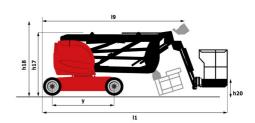
Load Chart metric



150 AETJ-C - Dimensional drawing







Equipment

230V Predisposition Audible alarm and illuminated indicator lamp (leveling, overload, lowering) Battery charge indicator lamp CAN bus technology Easy Manager Emergency stop button in platform and on frame Horn in the platform Hour meter Integrated diagnostic assistance Manual emergency lowering Multi-voltage integrated charger Negative-type braking on rear wheels Non-marking rubber tyres Platform with open-work floor Proportional controls Slinging and securing rings Tool box in platform Traction battery Travel possible at maximum height

110 or 230V plug with differential circuit breaker 3D Biodegradable oil Cold weather protection oil High capacity starting battery Lights Maintenance-free battery Personalized paintwork Protective cover for control panel SMS: Safe Man System Safety hamess Water predisposition	Optional	
Biodegradable oil Cold weather protection oil High capacity starting battery Lights Maintenance-free battery Personalized paintwork Protective cover for control panel SMS: Safe Man System Safety hamess Water predisposition	110 or 230V plug with differential circuit breaker	
Cold weather protection oil High capacity starting battery Lights Maintenance-free battery Personalized paintwork Protective cover for control panel SMS: Safe Man System Safety hamess Water predisposition	3D	
High capacity starting battery Lights Maintenance-free battery Personalized paintwork Protective cover for control panel SMS: Safe Man System Safety hamess Water predisposition	Biodegradable oil	
Lights Maintenance-free battery Personalized paintwork Protective cover for control panel SMS: Safe Man System Safety hamess Water predisposition	Cold weather protection oil	
Maintenance-free battery Personalized paintwork Protective cover for control panel SMS: Safe Man System Safety hamess Water predisposition	High capacity starting battery	
Personalized paintwork Protective cover for control panel SMS : Safe Man System Safety hamess Water predisposition	Lights	
Protective cover for control panel SMS: Safe Man System Safety hamess Water predisposition	Maintenance-free battery	
SMS : Safe Man System Safety hamess Water predisposition	Personalized paintwork	
Safety hamess Water predisposition	Protective cover for control panel	
Water predisposition	SMS : Safe Man System	
• •	Safety hamess	
With the Heater traff	Water predisposition	
working headiight in platform	Working headlight in platform	





Head Office

B.P. 249 - 430 rue de l'Aubinière 44150 Ancenis Cedex - France Tel: +33 (0)2 40 09 10 11 - Fax: +33 (0)2 40 09 10 97 www.manitou.com



This publication provides a description of the configuration versions and options for Manitou products, which may differ for equipment. The equipment presented in this brochure may be part of a series, as an option, or it may not be available, depending on the versions. Manitou reserves the right, at any time and without notice, to amend the specifications described and represented. The specifications provided do not bind the manufacturer. For more details, please contact your Manitou agent. This is not a contractually binding document. The presentation of the products is not contractually binding. List of specifications non-exhaustive. The logos as well as the visual identity of the company are owned by Manitou and cannot be used without authorisation. All rights reserved. The photos and diagrams contained in this brochure are only provided for consultation and information purposes.

MANITOU BF SA - Limited company with board of directors - Share capital: 39,668,399 euros - 857 802 508 RCS Nantes