Technical sheet :

150 AETJ-C



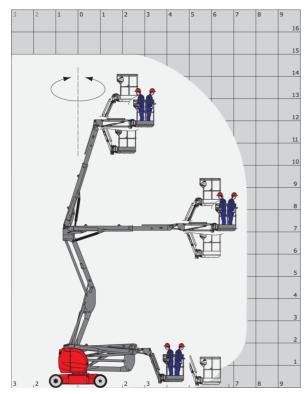
тьо аетл-с Created on November 21, 2024 at 7:18 PM UTC

h21 h7 Q Q lp / ep h20 l1 b1 h17 l9 l18 *** l13 a7 Wa3	Metric 15 m 12.98 m 7.60 m 7.07 m +65 ° / -65 ° 200 kg 355 ° 66 ° / 59 ° 2 / 2 6700 kg 1.20 m x 0.92 m 0.40 m 6.05 m 1.50 m 1.97 m 4.40 m 2.08 m 1.26 m 0.12 m
h7 Q Q h20 l1 h17 h17 h17 h18 **** l18 ****	12.98 m 7.60 m 7.07 m +65 ° / -65 ° 200 kg 355 ° 66 ° / 59 ° 2 / 2 6700 kg 1.20 m x 0.92 m 0.40 m 6.05 m 1.50 m 1.50 m 1.97 m 4.40 m 2.08 m 1.26 m
Q lp / ep h20 l1 h17 l9 l18 *** l13 a7	7.60 m 7.07 m +65 ° / -65 ° 200 kg 355 ° 66 ° / 59 ° 2 / 2 6700 kg 1.20 m x 0.92 m 0.40 m 6.05 m 1.50 m 1.50 m 1.97 m 4.40 m 2.08 m 1.26 m
lp / ep h20 l1 h17 l9 h18 *** l13 a7	7.07 m +65 ° / -65 ° 200 kg 355 ° 66 ° / 59 ° 2 / 2 6700 kg 1.20 m x 0.92 m 0.40 m 6.05 m 1.50 m 1.50 m 1.97 m 4.40 m 2.08 m 1.26 m 0.12 m
lp / ep h20 l1 h17 l9 h18 *** l13 a7	+65 ° / -65 ° 200 kg 355 ° 66 ° / 59 ° 2 / 2 6700 kg 1.20 m x 0.92 m 0.40 m 6.05 m 1.50 m 1.50 m 1.97 m 4.40 m 2.08 m 1.26 m 0.12 m
lp / ep h20 l1 h17 l9 h18 *** l13 a7	200 kg 355 ° 66 ° / 59 ° 2 / 2 6700 kg 1.20 m x 0.92 m 0.40 m 6.05 m 1.50 m 1.50 m 1.97 m 4.40 m 2.08 m 1.26 m 0.12 m
lp / ep h20 l1 h17 l9 h18 *** l13 a7	355° 66°/59° 2/2 6700 kg 1.20 m x 0.92 m 0.40 m 6.05 m 1.50 m 1.50 m 1.97 m 4.40 m 2.08 m 1.26 m 0.12 m
h20 11 b1 h17 19 118 *** 113 a7	66° / 59° 2 / 2 6700 kg 1.20 m x 0.92 m 0.40 m 6.05 m 1.50 m 1.50 m 1.97 m 4.40 m 2.08 m 1.26 m 0.12 m
h20 11 b1 h17 19 118 *** 113 a7	2 / 2 6700 kg 1.20 m x 0.92 m 0.40 m 6.05 m 1.50 m 1.50 m 1.97 m 4.40 m 2.08 m 1.26 m 0.12 m
h20 11 b1 h17 19 118 *** 113 a7	2 / 2 6700 kg 1.20 m x 0.92 m 0.40 m 6.05 m 1.50 m 1.50 m 1.97 m 4.40 m 2.08 m 1.26 m 0.12 m
h20 11 b1 h17 19 118 *** 113 a7	6700 kg 1.20 m x 0.92 m 0.40 m 6.05 m 1.50 m 1.97 m 4.40 m 2.08 m 1.26 m 0.12 m
h20 11 b1 h17 19 118 *** 113 a7	1.20 m x 0.92 m 0.40 m 6.05 m 1.50 m 1.97 m 4.40 m 2.08 m 1.26 m 0.12 m
h20 11 b1 h17 19 118 *** 113 a7	1.20 m x 0.92 m 0.40 m 6.05 m 1.50 m 1.97 m 4.40 m 2.08 m 1.26 m 0.12 m
h20 11 b1 h17 19 118 *** 113 a7	0.40 m 6.05 m 1.50 m 1.97 m 4.40 m 2.08 m 1.26 m 0.12 m
11 b1 h17 19 118 *** 113 a7	6.05 m 1.50 m 1.97 m 4.40 m 2.08 m 1.26 m 0.12 m
b1 h17 l9 l18 *** l13 a7	1.50 m 1.97 m 4.40 m 2.08 m 1.26 m 0.12 m
h17 19 118 *** 113 a7	1.97 m 4.40 m 2.08 m 1.26 m 0.12 m
19 118 *** 113 a7	4.40 m 2.08 m 1.26 m 0.12 m
n18 *** 113 a7	2.08 m 1.26 m 0.12 m
l13 a7	1.26 m 0.12 m
a7	0.12 m
Wa3	
VVd3	3.96 m
m2	0.14 m
	2 m
у	2 111
	5 km/h
	0.60 km/h
	22 %
	3°
	3
	Solid non-marking tires
	24 x 7.5 in / 600 x 190 mm
	0/2
	2/0
	0 / 2
	072
	48 V / 240 Ah
	48 V / 240 An 11 kWh
	48 V / 30 A
	48 V / 30 A
	16
	46
	13.50 dan/cm2
	210 bar
	151
	< 70 dB
	< 0.52 m/s²
	European directives: 2006/42/EC- Machinery (revised EN280:2013) - 2004/108/EC (EMC) -

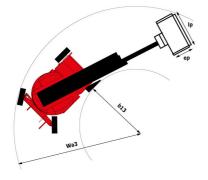
*Varies according to options and standards of the country to which the machine is delivered

150 AETJ-C - Load chart

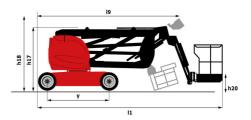
Load Chart metric



150 AETJ-C - Dimensional drawing







Equipment

Standard

Standard
230V Predisposition
Audible alarm and illuminated indicator lamp (leveling, overload, lowering)
Battery charge indicator lamp
CAN bus technology
Easy Manager
Emergency stop button in platform and on frame
Horn in the platform
Hour meter
Integrated diagnostic assistance
Manual emergency lowering
Multi-voltage integrated charger
Negative-type braking on rear wheels
Non-marking rubber tyres
Pendular arm
Platform with open-work floor
Proportional controls
Slinging and securing rings
Tool box in platform
Traction battery
Travel possible at maximum height

Optional

Optional
110 or 230V plug with differential circuit breaker
3D
Biodegradable oil
Cold weather protection oil
High capacity starting battery
Lights
Maintenance-free battery
Personalized paintwork
Protective cover for control panel
SMS : Safe Man System
Safety hamess
Water predisposition
Working headlight in platform



Head Office B.P. 249 - 430 rue de l'Aubinière 44150 Ancenis Cedex - France Tel: +33 (0)2 40 09 10 11 - Fax: +33 (0)2 40 09 10 97 www.manitou.com



This publication provides a description of the configuration versions and options for Manitou products, which may differ for equipment. The equipment presented in this brochure may be part of a series, as an option, or it may not be available, depending on the versions. Manitou reserves the right, at any time and without notice, to amend the specifications described and represented. The specifications provided do not bind the manufacturer. For more details, please contact your Manitou agent. This is not a contractually binding document. The presentation of the products is not contractually binding. List of specifications non-exhaustive. The logos as well as the visual identity of the company are owned by Manitou and cannot be used without authorisation. All rights reserved. The photos and diagrams contained in this brochure are only provided for consultation and information purposes.

MANITOU BF SA - Limited company with board of directors - Share capital: 39,668,399 euros - 857 802 508 RCS Nantes