Technical sheet :

150 AETJ-C

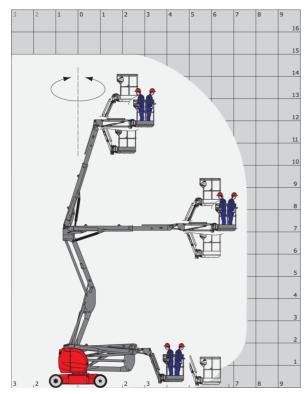


	150 AETJ-C Created	on April 29, 2024 at 1:47:47 PM L	
apacities		Metric	
orking height	h21	15 m	
por height (access)	h20	0.40 m	
tform height	h7	12.98 m	
ax. outreach		7.60 m	
erhang		7.07 m	
ndular arm rotation (top / bottom)		+65 ° / -65 °	
atform capacity	0	200 kg	
rret rotation	ų	200 kg 355 °	
		66 ° / 59 °	
atform rotation (right / left)		2/2	
imber of people (indoor / outdoor)		272	
eight and dimensions			
atform weight*		6700 kg	
atform dimensions (length x width)	lp / ep	1.20 m x 0.92 m	
erall length	11	6.05 m	
erall width	b1	1.50 m	
erall height	h17	1.97 m	
erall length (stowed)	19	4.40 m	
erall height (stowed)	h18	2.08 m	
o length	113	1.26 m	
ounterweight offset (turret at 90°)	а7	0.12 m	
unterweight Oversize / Reach		0.12 m	
ternal turning radius	Wa3	3.96 m	
ound clearance at centre of wheelbase	m2	0.14 m	
heelbase	у	2 m	
eformances			
ive speed - stowed		5 km/h	
ive speed - raised		0.60 km/h	
adeability		22 %	
rmissible leveling		3 °	
neels		č	
es type		Solid non-marking tires	
andard tires		24 x 7.5 in / 600 x 190 mm	
ve wheels (front / rear)		0/2	
· · · · ·		2/0	
eering wheels (front / rear)			
aking wheels (front / rear)		0 / 2	
gine/Battery			
ttery nominal voltage / capacity		48 V / 240 Ah	
ttery energy		11 kWh	
egrated charger / charger		48 V / 30 A	
scellaneous			
imber of cycles with STD Battery (HIRD)		46	
ound Pressure		13.50 dan/cm2	
draulic Pressure		210 bar	
draulic tank capacity		15	
ise to environment (LwA)		< 70 dB	
pration on hands/arms		< 0.52 m/s²	
andards compliance			
is machine is in compliance with:	Eu (re	ropean directives: 2006/42/EC- Machinery vised EN280:2013) - 2004/108/EC (EMC) - 2006/95/EC (Low voltage)	

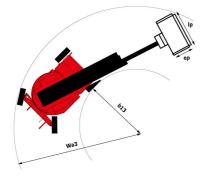
*Varies according to options and standards of the country to which the machine is delivered

150 AETJ-C - Load chart

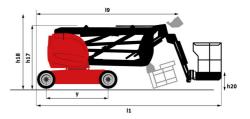
Load Chart metric



150 AETJ-C - Dimensional drawing







Equipment

Standard

230V Predisposition
A sublid a share and illumin shad in dia share and (laus line) and a set have singly
Audible alarm and illuminated indicator lamp (leveling, overload, lowering)
Battery charge indicator lamp
CAN bus technology
Easy Manager
Emergency stop button in platform and on frame
Horn in the platform
Hour meter
Integrated diagnostic assistance
Manual emergency lowering
Multi-voltage integrated charger
Negative-type braking on rear wheels
Non-marking rubber tyres
Pendular arm
Platform with open-work floor
Proportional controls
Slinging and securing rings
Tool box in platform
Traction battery
Travel possible at maximum height

Optional

Optional
110 or 230V plug with differential circuit breaker
3D
Biodegradable oil
Cold weather protection oil
Highly capacity battery
Lights
Maintenance-free battery
Personalized paintwork
Protective cover for control panel
SMS : Safe Man System
Safety harness
Water predisposition
Working headlight in platform



Head Office B.P. 249 - 430 rue de l'Aubinière 44150 Ancenis Cedex - France Tel: +33 (0)2 40 09 10 11 - Fax: +33 (0)2 40 09 10 97 www.manitou.com



This publication provides a description of the configuration versions and options for Manitou products, which may differ for equipment. The equipment presented in this brochure may be part of a series, as an option, or it may not be available, depending on the versions. Manitou reserves the right, at any time and without notice, to amend the specifications described and represented. The specifications provided do not bind the manufacturer. For more details, please contact your Manitou agent. This is not a contractually binding document. The presentation of the products is not contractually binding. List of specifications non-exhaustive. The logos as well as the visual identity of the company are owned by Manitou and cannot be used without authorisation. All rights reserved. The photos and diagrams contained in this brochure are only provided for consultation and information purposes.

MANITOU BF SA - Limited company with board of directors - Share capital: 39,668,399 euros - 857 802 508 RCS Nantes