Technical sheet:

150 AETJ-C

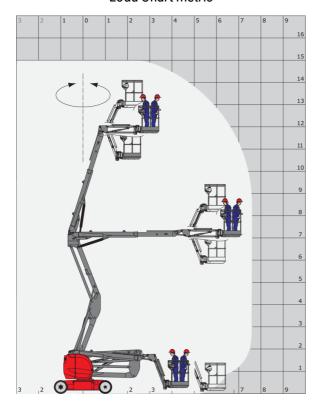


Capacities		Metric
Working height	h21	15 m
Floor height (access)	h20	0.40 m
Platform height	h7	12.98 m
Max. outreach		7.60 m
Overhang		7.07 m
Pendular arm rotation (top / bottom)		+65 ° / -65 °
Platform capacity	Q	200 kg
Turret rotation		355 °
Platform rotation (right / left)		66 ° / 59 °
Number of people (indoor/ outdoor)		2 / 2
Weight and dimensions		
Platform weight*		6700 kg
Platform dimensions (length x width)	lp / ep	1.20 m x 0.92 m
Overall length	.ργ σρ I1	6.05 m
Overall width	b1	1.50 m
Overall height	h17	1.97 m
Overall length (stowed)	19	4.40 m
Overall height (stowed)	h18	2.08 m
Jib length	l13	1.26 m
Counterweight offset (turret at 90°)	a7	0.12 m
Counterweight Oversize / Reach	a/	0.12 m
External turning radius	Wa3	3.96 m
Ground clearance at centre of wheelbase	m2	0.14 m
Wheelbase		0.14 III 2 m
Performances	У	ZIII
Drive speed - stowed		5 km/h
Drive speed - raised		0.60 km/h
·		22 %
Gradeability		3 °
Permissible leveling Wheels		3
		Calid was madeing time
Tires type		Solid non-marking tires 24 x 7.5 in / 600 x 190 mm
Standard tires		
Drive wheels (front / rear)		0 / 2 2 / 0
Steering wheels (front / rear)		
Braking wheels (front / rear)		0 / 2
Engine/Battery		40 V / 040 A h
Battery nominal voltage / capacity		48 V / 240 Ah
Battery energy		11 kWh
Integrated charger / charger		48 V / 30 A
Miscellaneous		
Number of cycles with STD Battery (HIRD)		46
Ground Pressure		13.50 dan/cm2
Hydraulic Pressure		210 bar
Hydraulic tank capacity		151
Noise to environment (LwA)		< 70 dB
Vibration on hands/arms		< 0.52 m/s ²
Standards compliance This machine is in compliance with:		European directives: 2006/42/EC- Machinery (revised EN280:2013) - 2004/108/EC (EMC) - 2006/95/EC (Low voltage)

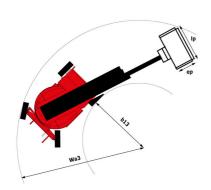
^{*}Varies according to options and standards of the country to which the machine is delivered

150 AETJ-C - Load chart

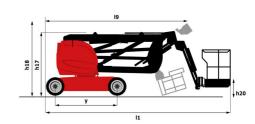
Load Chart metric



150 AETJ-C - Dimensional drawing







Equipment

230V Predisposition Audible alarm and illuminated indicator lamp (leveling, overload, lowering) Battery charge indicator lamp CAN bus technology Easy Manager Emergency stop button in platform and on frame Horn in the platform Hour meter Integrated diagnostic assistance Manual emergency lowering Multi-voltage integrated charger Negative-type braking on rear wheels Non-marking rubber tyres Platform with open-work floor Proportional controls Slinging and securing rings Tool box in platform Traction battery Travel possible at maximum height

Optional
110 or 230V plug with differential circuit breaker
3D
Biodegradable oil
Cold weather protection oil
Highly capacity battery
Lights
Maintenance-free battery
Personalized paintwork
Protective cover for control panel
SMS : Safe Man System
Safety hamess
Water predisposition
Working headlight in platform





Head Office

B.P. 249 - 430 rue de l'Aubinière 44150 Ancenis Cedex - France Tel: +33 (0)2 40 09 10 11 - Fax: +33 (0)2 40 09 10 97 www.manitou.com



This publication provides a description of the configuration versions and options for Manitou products, which may differ for equipment. The equipment presented in this brochure may be part of a series, as an option, or it may not be available, depending on the versions. Manitou reserves the right, at any time and without notice, to amend the specifications described and represented. The specifications provided do not bind the manufacturer. For more details, please contact your Manitou agent. This is not a contractually binding document. The presentation of the products is not contractually binding. List of specifications non-exhaustive. The logos as well as the visual identity of the company are owned by Manitou and cannot be used without authorisation. All rights reserved. The photos and diagrams contained in this brochure are only provided for consultation and information purposes.

MANITOU BF SA - Limited company with board of directors - Share capital: 39,668,399 euros - 857 802 508 RCS Nantes