Technical sheet:

200 ATJ ST5



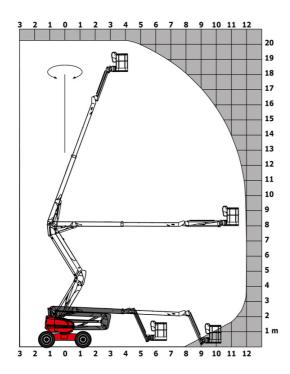


	200 ATJ ST 5 U	reated on May 3, 2024 at 6:20:55 PM U
Capacities		Metric
Working height	h21	20.35 m
Floor height (access)	h20	0.50 m
Platform height	h7	18.35 m
Max. outreach		11.97 m
Overhang		7.95 m
Pendular arm rotation (top / bottom)		+69 ° / -66 °
Platform capacity	0	230 kg
Turret rotation		355 °
Platform rotation (right / left)		90 ° / 90 °
Number of people (indoor / outdoor)		2/2
Weight and dimensions		=, =
Platform weight*		10050 kg
Platform dimensions (length x width)	lp / ep	2.10 m x 0.76 m
Overall length	ір / ер I1	8.43 m
Overall width	b1	2.40 m
Overall height	h17	2.70 m
Overall length (stowed)	19	6.24 m
Overall height (stowed)	h18	2.99 m
Counterweight offset (turret at 90°)	a7	0.11 m
Counterweight Oversize / Reach		0.11 m
external turning radius	Wa3	3.90 m
Ground clearance at centre of wheelbase	m2	0.44 m
Wheelbase	у	2.40 m
Performances		
Drive speed - stowed		4.70 km/h
Orive speed - raised		0.80 km/h
Gradeability		40 %
Permissible leveling		5°
Wheels		
Fires type		Foam-cured tires
Standard tires		1025 x 365 mm
Orive wheels (front / rear)		2/2
Steering wheels (front / rear)		2 / 2
Braking wheels (front / rear)		0 / 2
Engine/Battery		
Engine brand / model		Yanmar - 3TNV88C-KMU
Engine norm		Stage V
.C. Engine power rating / Power		34 Hp / 25.50 kW
Miscellaneous		
Ground Pressure		20.65 dan/cm2
lydraulic Pressure		340 bar
lydraulic tank capacity		80 I
Fuel tank		78.50 I
Standards compliance		70.001
This machine is in compliance with:		European directives: 2006/42/EC- Machinery (revised EN280:2013) - 2004/108/EC (EMC) - 2006/95/EC (Low voltage)

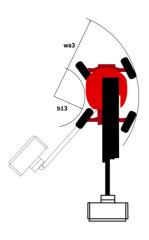
^{*}Varies according to options and standards of the country to which the machine is delivered

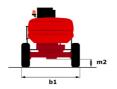
200 ATJ ST5 - Load chart

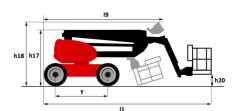
Load Chart metric



200 ATJ ST5 - Dimensional drawing







Equipment

Proportional controls Stop & Go system

230V Predisposition 4 simultaneous movements 4 wheel drive 4 wheel steer with crab mode Audible alarm and illuminated indicator lamp (leveling, overload, lowering) Backup electrical pump CAN bus technology Dead man pedal Differential locking on rear axle Easy Manager Emergency stop button in platform and on frame Engine with DPF Front axle with limited slip Fuel gauge with low level indicator Galvanized basket 2,100 mm LED rotating beacon Large color screen on turret Management via engine speed bearing Oscillating front axle

Optional 110 or 230V plug with differential circuit breaker Battery cut-off Biodegradable oil Coded anti-start Cold weather protection oil Continuous turret rotation Fuel tank locking cap Galvanized basket 2,100 mm Galvanized basket 2.100 mm / 6'11" with lateral door Highly capacity battery Key lock on turret cover Oil tank locking cap On-board generator (3,5 or 5 kW) Safety kit - Harness + helmet Screen protection on the lower box control Secondary Protection System (SPS) Socket 230 V + differential circuit breaker Water heater Working light





Head Office

B.P. 249 - 430 rue de l'Aubinière 44150 Ancenis Cedex - France Tel: +33 (0)2 40 09 10 11 - Fax: +33 (0)2 40 09 10 97 www.manitou.com



This publication provides a description of the configuration versions and options for Manitou products, which may differ for equipment. The equipment presented in this brochure may be part of a series, as an option, or it may not be available, depending on the versions. Manitou reserves the right, at any time and without notice, to amend the specifications described and represented. The specifications provided do not bind the manufacturer. For more details, please contact your Manitou agent. This is not a contractually binding document. The presentation of the products is not contractually binding. List of specifications non-exhaustive. The logos as well as the visual identity of the company are owned by Manitou and cannot be used without authorisation. All rights reserved. The photos and diagrams contained in this brochure are only provided for consultation and information purposes.

MANITOU BF SA - Limited company with board of directors - Share capital: 39,668,399 euros - 857 802 508 RCS Nantes