Technical sheet:

120 SC



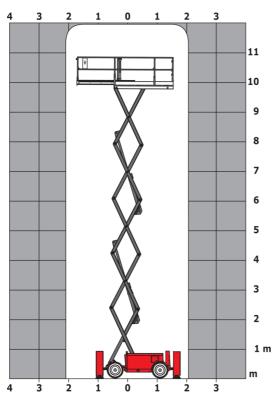


	120 SC	Created on June 15, 2025 at 9:01 PM 01C
Capacities		Metric
Working height	h21	11.75 m
Platform height	h7	9.96 m
Platform capacity	Q	454 kg
Max. capacity on the extension deck		136 kg
Number of people (indoor / outdoor)		4 / 2
Weight and dimensions		
Platform weight*		3857 kg
Platform dimensions (length x width)	lp / ep	2.79 m x 1.60 m
Platform dimensions with extension (length)		4.31 m
Overall length	l1	3.76 m
Overall width	b1	1.75 m
Overall height	h17	2.59 m
Overall height (stowed)	h18 ***	1.92 m
Overall length with platform extension	115	4.81 m
External turning radius	Wa3	4.60 m
Ground clearance at centre of wheelbase	m2	0.24 m
Wheelbase	٧	2.29 m
Performances	, and the second	
Drive speed - stowed		5.60 km/h
Drive speed - raised		0.40 km/h
Raise speed (laden) / Lower speed (laden)		42 s / 28 s
Gradeability		30 %
Max outrigger leveling front uphill / back uphill		5.30 ° / 4.20 °
Max outrigger leveling side to side		11.70 °
Indoor and outdoor max Tilt Rating (Fore and Aft / Side-to-Side)		3°/2°
Wheels		
Tires type		Foam-filled
Drive wheels (front / rear)		2 / 2
Steering wheels (front / rear)		2 / 0
Braking wheels (front / rear)		2/2
Engine/Battery Engine		·
Engine brand / model		Kubota - D1105
Engine norm		Tier 4 final
I.C. Engine power rating / Power		25 Hp / 18.50 kW
Miscellaneous		
Ground Pressure		5.44 dan/cm2
Hydraulic tank capacity		68.10 I
Fuel tank		37.90
Sound pressure level (platform work station) (LpA)		79 dB
Vibration on hands/arms		< 2.50 m/s²
Standards compliance		
This machine is in compliance with:		European directives: 2006/42/EC- Machinery (revised EN280:2013) - 2004/108/EC (EMC) - 2006/95/EC (Low voltage)

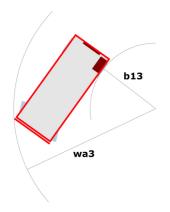
^{***} With folded guardrail

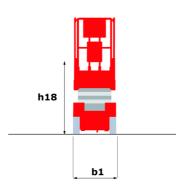
120 SC - Load chart

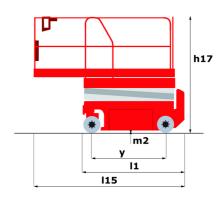
Load Chart for MEWP Metric



120 SC - Dimensional drawing








Equipment

Standard 230V Predisposition 4 wheel drive Anti-slip platform surface Audible alarm and illuminated indicator lamp (leveling, overload, lowering) CAN bus technology Emergency stop button in platform and on frame Fixed anti-shearing protection Fold-away guard rails to allow movement through the door Hom in the platform Hour meter Integrated diagnostic assistance Lowering alarm Oscillating front axle Platform access gate Proportional controls Removable control unit Stabilizers with automatic leveling Travel possible at maximum height	
4 wheel drive Anti-slip platform surface Audible alarm and illuminated indicator lamp (leveling, overload, lowering) CAN bus technology Emergency stop button in platform and on frame Fixed anti-shearing protection Fold-away guard rails to allow movement through the door Hom in the platform Hour meter Integrated diagnostic assistance Lowering alarm Oscillating front axle Platform access gate Proportional controls Removable control unit Stabilizers with automatic leveling	Standard
Anti-slip platform surface Audible alarm and illuminated indicator lamp (leveling, overload, lowering) CAN bus technology Emergency stop button in platform and on frame Fixed anti-shearing protection Fold-away guard rails to allow movement through the door Hom in the platform Hour meter Integrated diagnostic assistance Lowering alarm Oscillating front axle Platform access gate Proportional controls Removable control unit Stabilizers with automatic leveling	230V Predisposition
Audible alarm and illuminated indicator lamp (leveling, overload, lowering) CAN bus technology Emergency stop button in platform and on frame Fixed anti-shearing protection Fold-away guard rails to allow movement through the door Hom in the platform Hour meter Integrated diagnostic assistance Lowering alarm Oscillating front axle Platform access gate Proportional controls Removable control unit Stabilizers with automatic leveling	4 wheel drive
CAN bus technology Emergency stop button in platform and on frame Fixed anti-shearing protection Fold-away guard rails to allow movement through the door Hom in the platform Hour meter Integrated diagnostic assistance Lowering alarm Oscillating front axle Platform access gate Proportional controls Removable control unit Stabilizers with automatic leveling	Anti-slip platform surface
Emergency stop button in platform and on frame Fixed anti-shearing protection Fold-away guard rails to allow movement through the door Hom in the platform Hour meter Integrated diagnostic assistance Lowering alarm Oscillating front axle Platform access gate Proportional controls Removable control unit Stabilizers with automatic leveling	Audible alarm and illuminated indicator lamp (leveling, overload, lowering)
Fixed anti-shearing protection Fold-away guard rails to allow movement through the door Hom in the platform Hour meter Integrated diagnostic assistance Lowering alarm Oscillating front axle Platform access gate Proportional controls Removable control unit Stabilizers with automatic leveling	CAN bus technology
Fold-away guard rails to allow movement through the door Hom in the platform Hour meter Integrated diagnostic assistance Lowering alarm Oscillating front axle Platform access gate Proportional controls Removable control unit Stabilizers with automatic leveling	Emergency stop button in platform and on frame
Hom in the platform Hour meter Integrated diagnostic assistance Lowering alarm Oscillating front axle Platform access gate Proportional controls Removable control unit Stabilizers with automatic leveling	Fixed anti-shearing protection
Hour meter Integrated diagnostic assistance Lowering alarm Oscillating front axle Platform access gate Proportional controls Removable control unit Stabilizers with automatic leveling	Fold-away guard rails to allow movement through the door
Integrated diagnostic assistance Lowering alarm Oscillating front axle Platform access gate Proportional controls Removable control unit Stabilizers with automatic leveling	Hom in the platform
Lowering alarm Oscillating front axle Platform access gate Proportional controls Removable control unit Stabilizers with automatic leveling	Hour meter
Oscillating front axle Platform access gate Proportional controls Removable control unit Stabilizers with automatic leveling	Integrated diagnostic assistance
Platform access gate Proportional controls Removable control unit Stabilizers with automatic leveling	Lowering alarm
Proportional controls Removable control unit Stabilizers with automatic leveling	Oscillating front axle
Removable control unit Stabilizers with automatic leveling	Platform access gate
Stabilizers with automatic leveling	Proportional controls
•	Removable control unit
Travel possible at maximum height	Stabilizers with automatic leveling
	Travel possible at maximum height

Optional	
2 flashing lights on frame	
Biodegradable oil	
Initial verification report before putting into service	
Lights	
Non-marking wheels (diameter -58 mm)	
Safety hamess	
Working headlight in platform	





Head Office

B.P. 249 - 430 rue de l'Aubinière 44150 Ancenis Cedex - France Tel: +33 (0)2 40 09 10 11 - Fax: +33 (0)2 40 09 10 97 www.manitou.com



This publication provides a description of the configuration versions and options for Manitou products, which may differ for equipment. The equipment presented in this brochure may be part of a series, as an option, or it may not be available, depending on the versions. Manitou reserves the right, at any time and without notice, to amend the specifications described and represented. The specifications provided do not bind the manufacturer. For more details, please contact your Manitou agent. This is not a contractually binding document. The presentation of the products is not contractually binding. List of specifications non-exhaustive. The logos as well as the visual identity of the company are owned by Manitou and cannot be used without authorisation. All rights reserved. The photos and diagrams contained in this brochure are only provided for consultation and information purposes.

MANITOU BF SA - Limited company with board of directors - Share capital: 39,668,399 euros - 857 802 508 RCS Nantes