Technical sheet:

140 SC



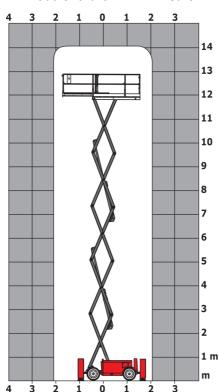


	140 SC (140 SC Created on May 5, 2024 at 9:05:26 AM U	
Capacities		Metric	
Working height	h21	14.20 m	
Platform height	h7	12.20 m	
Platform capacity	Q	363 kg	
Max. capacity on the extension deck		136 kg	
Number of people (indoor / outdoor)		3 / 2	
Weight and dimensions			
Platform weight*		5215 kg	
Platform dimensions (length x width)	lp / ep	2.79 m x 1.60 m	
Platform dimensions with extension (length)		4.31 m	
Overall length	l1	3.76 m	
Overall width	b1	1.75 m	
Overall height	h17	2.74 m	
Overall height (stowed)	h18	2.08 m	
External turning radius	Wa3	4.60 m	
Ground clearance at centre of wheelbase	m2	0.24 m	
Wheelbase	y	2.29 m	
Performances			
Drive speed - stowed		5.60 km/h	
Drive speed - raised		0.40 km/h	
Raise speed (laden) / Lower speed (laden)		69 s / 46 s	
Gradeability		30 %	
Max outrigger leveling side to side		11.70 °	
Permissible leveling (front / side)		3°/2°	
Wheels			
Tires type		Foam-filled	
Drive wheels (front / rear)		2 / 2	
Steering wheels (front / rear)		2 / 0	
Braking wheels (front / rear)		2 / 2	
Engine/Battery			
Engine brand / model		Kubota - D1105	
Engine norm		Tier 4 final	
I.C. Engine power rating / Power		25 Hp / 18.50 kW	
Miscellaneous			
Ground Pressure		6.68 dan/cm2	
Hydraulic tank capacity		68.10 I	
Fuel tank		37.90	
Sound pressure level (platform work station)		79 dB	
Noise to environment (LwA)		< 85 dB	
Vibration on hands/arms		< 2.50 m/s ²	
Standards compliance			
This machine is in compliance with:		European directives: 2006/42/EC- Machinery (revised EN280:2013) - 2004/108/EC (EMC) - 2006/95/EC (Low voltage)	

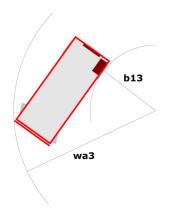
^{**} With folded guardrail

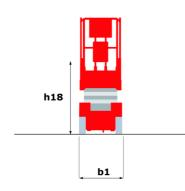
140 SC - Load chart

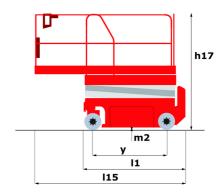
Load Chart for MEWP Metric



140 SC - Dimensional drawing







Equipment

Standard
230V Predisposition
4 wheel drive
Anti-slip platform surface
Audible alarm and illuminated indicator lamp (leveling, overload, lowering)
CAN bus technology
Emergency stop button in platform and on frame
Engine mounted on sliding platform
Fixed anti-shearing protection
Folding rails with half height swing gate
Hom in the platform
Hour meter
Integrated diagnostic assistance
Lowering alarm
Oscillating front axle
Platform access gate
Proportional controls
Removable control unit
Stabilizers with automatic leveling
Travel possible at maximum height

Optional
2 flashing lights on frame
Biodegradable oil
Lights
Non-marking tyres
Safety harness
Working headlight in platform





Head Office

B.P. 249 - 430 rue de l'Aubinière 44150 Ancenis Cedex - France Tel: +33 (0)2 40 09 10 11 - Fax: +33 (0)2 40 09 10 97 www.manitou.com



This publication provides a description of the configuration versions and options for Manitou products, which may differ for equipment. The equipment presented in this brochure may be part of a series, as an option, or it may not be available, depending on the versions. Manitou reserves the right, at any time and without notice, to amend the specifications described and represented. The specifications provided do not bind the manufacturer. For more details, please contact your Manitou agent. This is not a contractually binding document. The presentation of the products is not contractually binding. List of specifications non-exhaustive. The logos as well as the visual identity of the company are owned by Manitou and cannot be used without authorisation. All rights reserved. The photos and diagrams contained in this brochure are only provided for consultation and information purposes.

MANITOU BF SA - Limited company with board of directors - Share capital: 39,668,399 euros - 857 802 508 RCS Nantes