Technical sheet:

180 ATJ



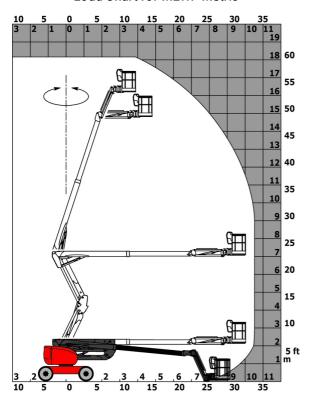


	180 ATJ Created on May 20, 2024 at 9:02:06 F	MU
Capacities	Metric	
Working height	h21 18.19 m	
Floor height (access)	h20 0.40 m	
Platform height	h7 16.19 m	
Max. outreach	10.51 m	
Overhang	7.55 m	
Pendular arm rotation (bottom)	+-59.50 °	
Platform capacity	Q 230 kg	
Turret rotation	350 °	
Platform rotation (right / left)	90 ° / 90 °	
Number of people (indoor / outdoor)	2/2	
Weight and dimensions		
Platform weight*	7430 kg	
Platform dimensions (length x width)	lp / ep 1.80 m x 0.80 m	
Overall length	11 1.80 III x 0.80 III	
•		
Overall width		
Overall height	h17 2.47 m	
Overall length (stowed)	19 5.56 m	
Overall height (stowed)	h18 2.56 m	
Counterweight offset (turret at 90°)	a7 0.22 m	
Counterweight Oversize / Reach	0.22 m	
External turning radius	Wa3 3.75 m	
Ground clearance at centre of wheelbase	m2 0.40 m	
Wheelbase	y 2.20 m	
Performances		
Drive speed - stowed	5 km/h	
Drive speed - raised	1 km/h	
Gradeability	45 %	
Permissible leveling	5°	
Wheels		
Tires type	Foam-filled	
Drive wheels (front / rear)	2/2	
Steering wheels (front / rear)	2/2	
Braking wheels (front / rear)	0/2	
Engine/Battery		
Engine brand / model	Kubota - D1105-E4B	
Engine norm	Interim Tier 4, Stage IIIA, Stage V	
I.C. Engine power rating / Power	24.80 Hp / 18.50 kW	
Miscellaneous		
Ground Pressure	10 dan/cm2	
Hydraulic Pressure	340 bar	
Hydraulic oil tank capacity	54 I	
Fuel tank	521	
Daily consumption **	4.261	
Standards compliance	7.201	
This machine is in compliance with:	European directives: 2006/42/EC- Machi (revised EN280:2013) - 2004/108/EC (EM 2006/95/EC (Low voltage)	nery IC) -

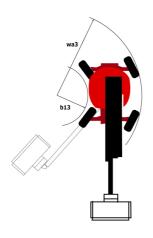
^{*}Varies according to options and standards of the country to which the machine is delivered

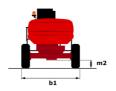
180 ATJ - Load chart

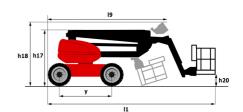
Load Chart for MEWP Metric



180 ATJ - Dimensional drawing







Equipment

220V predisposition in the platform 4 simultaneous movements 4 wheel drive 4 wheel steer with crab mode Audible alarm and illuminated indicator lamp (leveling, overload, lowering) Backup electrical pump Basket 1,800 mm CAN bus technology Differential locking on rear axle Easy Manager Emergency stop button in platform and on frame Fuel gauge with low level indicator Fully galvanized basket with demountable floor Leveling unlocking Load sensing pump Operator presence pedal Oscillating front axle Rear axle with limited slip differential Steer and rotate Stop & Go system

Optional Battery charger Battery cut-off Biodegradable oil Coded anti-start Cold weather protection oil Continuous turret rotation Exhaust line protection, spark arrestor and fume reduction system Fully galvanized basket 1800mm / 5'11" with lateral door Galvanized basket 2,100 mm Highly capacity battery Lockable fuel cap On-board generator (3,5 or 5 kW) Personalized paintwork Safety harness Secondary Protection System (SPS) Spark arrester Water heater Water predisposition Working light





Head Office

B.P. 249 - 430 rue de l'Aubinière 44150 Ancenis Cedex - France Tel: +33 (0)2 40 09 10 11 - Fax: +33 (0)2 40 09 10 97 www.manitou.com



This publication provides a description of the configuration versions and options for Manitou products, which may differ for equipment. The equipment presented in this brochure may be part of a series, as an option, or it may not be available, depending on the versions. Manitou reserves the right, at any time and without notice, to amend the specifications described and represented. The specifications provided do not bind the manufacturer. For more details, please contact your Manitou agent. This is not a contractually binding document. The presentation of the products is not contractually binding. List of specifications non-exhaustive. The logos as well as the visual identity of the company are owned by Manitou and cannot be used without authorisation. All rights reserved. The photos and diagrams contained in this brochure are only provided for consultation and information purposes.

MANITOU BF SA - Limited company with board of directors - Share capital: 39,668,399 euros - 857 802 508 RCS Nantes