Technical sheet:

# **MAN'GO 12**

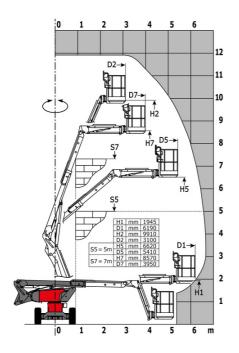




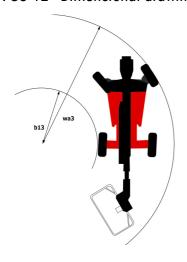
|   | MAN'GO 12 Cleateu 0 | 11 September 13, 2025 at 12.29 AM 010 |
|---|---------------------|---------------------------------------|
| Capacities  |                     | Metric                                |
| Working height                                    | h21                 | 11.91 m                               |
| Platform height                                   | h7                  | 9.90 m                                |
| Maximum outreach                                  |                     | 6.19 m                                |
| Overhang  |                     | 4.80 m                                |
| Pendular arm rotation (top / bottom)              |                     | +64 ° / -70 °                         |
| Platform capacity                                 | Q                   | 230 kg                                |
| Turret rotation                                   |                     | 350 °                                 |
| Platform rotation (right / left)                  |                     | 70 ° / 66 °                           |
| Number of people (indoor / outdoor)               |                     | 2 / 2                                 |
| Weight and dimensions                             |                     |                                       |
| Platform weight*                                  |                     | 4150 kg                               |
| Platform dimensions (length x width)              | lp / ep             | 1.50 m x 0.98 m                       |
| Floor height (access)                             | h20                 | 0.39 m                                |
| Overall length                                    | l1                  | 5.50 m                                |
| Overall width                                     | b1                  | 1.80 m                                |
| Overall height                                    | h17                 | 2.02 m                                |
| Overall length (stowed)                           | 19                  | 4.50 m                                |
| Overall height (stowed)                           | h18 ***             | 2.49 m                                |
| Jib length  | l13                 | 1.46 m                                |
| Counterweight offset (turret at 90°)              | a7                  | 0.19 m                                |
| Internal turning radius / External turning radius | Wa3                 | 1.71 m/4.11 m                         |
| Ground clearance at centre of wheelbase           | m2                  | 0.32 m                                |
| Wheelbase   | v                   | 2 m                                   |
| Performances                                      |                     | 2                                     |
| Drive speed - stowed                              |                     | 5.20 km/h                             |
| Drive speed - raised                              |                     | 1 km/h                                |
| Gradeability                                      |                     | 45 %                                  |
| Permissible leveling                              |                     | 4 °                                   |
| Wheels  |                     | ·                                     |
| Tires type  |                     | Solid Tires Cured-On                  |
| Standard tires                                    |                     | 720 x 240 mm                          |
| Drive wheels (front / rear)                       |                     | 2/2                                   |
| Steering wheels (front / rear)                    |                     | 2/0                                   |
| Braking wheels (front / rear)                     |                     | 2/2                                   |
| Engine/Battery                                    |                     | 272                                   |
| Engine brand / model                              |                     | Kubota - D1105-E4B                    |
| Engine norm                                       |                     | Stage V                               |
| I.C. Engine power rating / Power                  |                     | 24.80 Hp / 18.50 kW                   |
| Miscellaneous                                     |                     | 24.00 Hp / 10.30 KW                   |
| Hydraulic Pressure                                |                     | 400 bar                               |
| Hydraulic tank capacity                           |                     | 60 l                                  |
| Fuel tank   |                     | 53 l                                  |
|   |                     | < 100 dB                              |
| Noise to environment (LwA)                        |                     | < 0.76 m/s <sup>2</sup>               |
| Vibration on hands/arms                           |                     | < 0.70 III/S*                         |

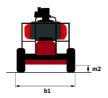
### MAN'GO 12 - Load chart

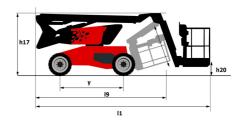
### Load Chart for MEWP Metric



MAN'GO 12 - Dimensional drawing







## **Equipment**

| Standard  |
|---|
| 3 Simultaneous movements  |
| Audible alarm and illuminated indicator lamp (leveling, overload, lowering) |
| Basket 1,500 mm   |
| CAN bus technology  |
| Dead man pedal  |
| Differential locking  |
| Easy Manager  |
| Emergency stop button in platform and on frame                              |
| Fuel gauge with low level indicator   |
| Hom in the platform   |
| Hour meter  |
| Leveling unlocking  |
| Management via engine speed bearing   |
| Manual emergency lowering   |
| Pendular arm  |
| Proportional controls   |
| Protective cover for control panel  |
| Quick access to components  |
| Simplified lift control system  |
| Stop & Go system  |

Optional 110 or 230V plug with differential circuit breaker Audio warning on all motion Battery cut-off Biodegradable oil Catalytic cleaner Coded anti-start Cold weather protection oil Engine compartment with key lock High capacity starting battery Initial verification report before putting into service Lockable fuel cap Non-marking tyres On-board generator (3,5 or 5 kW) SMS : Safe Man System Safety harness Screen protection on the lower box control Spark arrester Water heater Water predisposition Working light





#### **Head Office**

B.P. 249 - 430 rue de l'Aubinière 44150 Ancenis Cedex - France Tel: +33 (0)2 40 09 10 11 - Fax: +33 (0)2 40 09 10 97 www.manitou.com



This publication provides a description of the configuration versions and options for Manitou products, which may differ for equipment. The equipment presented in this brochure may be part of a series, as an option, or it may not be available, depending on the versions. Manitou reserves the right, at any time and without notice, to amend the specifications described and represented. The specifications provided do not bind the manufacturer. For more details, please contact your Manitou agent. This is not a contractually binding document. The presentation of the products is not contractually binding. List of specifications non-exhaustive. The logos as well as the visual identity of the company are owned by Manitou and cannot be used without authorisation. All rights reserved. The photos and diagrams contained in this brochure are only provided for consultation and information purposes.

MANITOU BF SA - Limited company with board of directors - Share capital: 39,668,399 euros - 857 802 508 RCS Nantes