Technical sheet:

MAN'GO 12



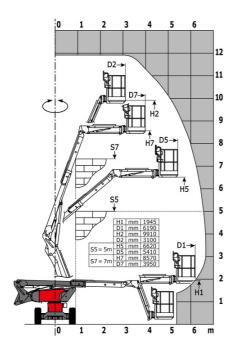


	MAN'GO 12 Cleateu	on September 11, 2025 at 4:40 PM
Capacities		Metric
Norking height	h21	11.91 m
Platform height	h7	9.90 m
Maximum outreach		6.19 m
Overhang		4.80 m
Pendular arm rotation (top / bottom)		+64 ° / -70 °
Platform capacity	Q	230 kg
urret rotation		350 °
Platform rotation (right / left)		70 ° / 66 °
lumber of people (indoor / outdoor)		2/2
Veight and dimensions		
Platform weight*		4150 kg
Platform dimensions (length x width)	lp / ep	1.50 m x 0.98 m
Floor height (access)	h20	0.39 m
Overall length	l1	5.50 m
Overall width	b1	1.80 m
Overall height	h17	2.02 m
Overall length (stowed)	19	4.50 m
Overall height (stowed)	h18 ***	2.49 m
lib length	I13	1.46 m
Counterweight offset (turret at 90Ű)	a7	0.19 m
nternal turning radius / External turning radius	Wa3	1.71 m/4.11 m
Ground clearance at centre of wheelbase	m2	0.32 m
Wheelbase	у	2 m
Performances		
Drive speed - stowed		5.20 km/h
rive speed - raised		1 km/h
Fradeability		45 %
Permissible leveling		4 °
Wheels		
ires type		Solid Tires Cured-On
Standard tires		720 x 240 mm
Prive wheels (front / rear)		2/2
Steering wheels (front / rear)		2/0
Braking wheels (front / rear)		2/2
Engine/Battery		
ingine brand / model		Kubota - D1105-E4B
Engine norm		Stage V
.C. Engine power rating / Power		24.80 Hp / 18.50 kW
Miscellaneous		
lydraulic Pressure		400 bar
lydraulic tank capacity		60 I
uel tank		53
Noise to environment (LwA)		< 100 dB
/ibration on hands/arms		< 0.76 m/s²
Daily consumption **		4.41 I

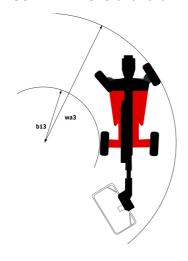
^{*}Varies according to options and standards of the country to which the machine is delivered ** According to "REDUCE cycle" $\,$

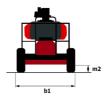
MAN'GO 12 - Load chart

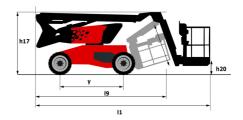
Load Chart for MEWP Metric



MAN'GO 12 - Dimensional drawing







Equipment

3 Simultaneous movements Audible alarm and illuminated indicator lamp (leveling, overload, lowering) Basket 1,500 mm CAN bus technology Dead man pedal Differential locking Easy Manager Emergency stop button in platform and on frame Fuel gauge with low level indicator Horn in the platform Hour meter Leveling unlocking Management via engine speed bearing Manual emergency lowering Pendular arm Proportional controls Protective cover for control panel Quick access to components Simplified lift control system Stop & Go system

Optional 110 or 230V plug with differential circuit breaker Audio warning on all motion Battery cut-off Biodegradable oil Catalytic cleaner Coded anti-start Cold weather protection oil Engine compartment with key lock High capacity starting battery Initial verification report before putting into service Lockable fuel cap Non-marking tyres On-board generator (3,5 or 5 kW) SMS : Safe Man System Safety harness Screen protection on the lower box control Spark arrester Water heater Water predisposition Working light





Head Office

B.P. 249 - 430 rue de l'Aubinière 44150 Ancenis Cedex - France Tel: +33 (0)2 40 09 10 11 - Fax: +33 (0)2 40 09 10 97 www.manitou.com



This publication provides a description of the configuration versions and options for Manitou products, which may differ for equipment. The equipment presented in this brochure may be part of a series, as an option, or it may not be available, depending on the versions. Manitou reserves the right, at any time and without notice, to amend the specifications described and represented. The specifications provided do not bind the manufacturer. For more details, please contact your Manitou agent. This is not a contractually binding document. The presentation of the products is not contractually binding. List of specifications non-exhaustive. The logos as well as the visual identity of the company are owned by Manitou and cannot be used without authorisation. All rights reserved. The photos and diagrams contained in this brochure are only provided for consultation and information purposes.

MANITOU BF SA - Limited company with board of directors - Share capital: 39,668,399 euros - 857 802 508 RCS Nantes