Technical sheet:

MAN'GO 12



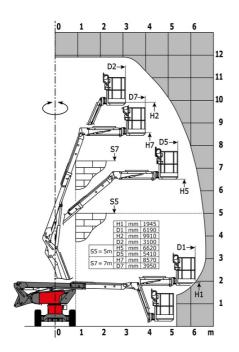


	MAN'GO 12 Create	MAN'GO 12 Created on August 21, 2025 at 7:31 AM UTC	
Capacities		Metric	
Working height	h21	11.91 m	
Platform height	h7	9.90 m	
Maximum outreach		6.19 m	
Overhang		4.80 m	
Pendular arm rotation (top / bottom)		+64 ° / -70 °	
Platform capacity	Q	230 kg	
Turret rotation		350 °	
Platform rotation (right / left)		70 ° / 66 °	
Number of people (indoor / outdoor)		2/2	
Weight and dimensions			
Platform weight*		4150 kg	
Platform dimensions (length x width)	lp / ep	1.50 m x 0.98 m	
Floor height (access)	h20	0.39 m	
Overall length	l1	5.50 m	
Overall width	b1	1.80 m	
Overall height	h17	2.02 m	
Overall length (stowed)	19	4.50 m	
Overall height (stowed)	h18 ***	2.49 m	
Jib length	l13	1.46 m	
Counterweight offset (turret at 90Ű)	a7	0.19 m	
Internal turning radius / External turning radius	Wa3	1.71 m/4.11 m	
Ground clearance at centre of wheelbase	m2	0.32 m	
Wheelbase	v	2 m	
Performances			
Drive speed - stowed		5.20 km/h	
Drive speed - raised		1 km/h	
Gradeability		45 %	
Permissible leveling		4 °	
Wheels			
Tires type		Solid Tires Cured-On	
Standard tires		720 x 240 mm	
Drive wheels (front / rear)		2/2	
Steering wheels (front / rear)		2 / 0	
Braking wheels (front / rear)		2/2	
Engine/Battery		=, =	
Engine brand / model		Kubota - D1105-E4B	
Engine norm		Stage V	
I.C. Engine power rating / Power		24.80 Hp / 18.50 kW	
Miscellaneous		2.000 n.p., 1.000 n.n.	
Hydraulic Pressure		400 bar	
Hydraulic tank capacity		60 I	
Fuel tank		53 I	
Noise to environment (LwA)		< 100 dB	
Vibration on hands/arms		< 0.76 m/s²	
Daily consumption **		4.41	

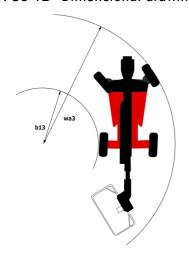
^{*}Varies according to options and standards of the country to which the machine is delivered **According to "REDUCE cycle" $\,$

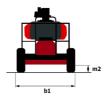
MAN'GO 12 - Load chart

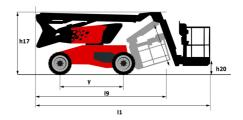
Load Chart for MEWP Metric



MAN'GO 12 - Dimensional drawing







Equipment

Standard
3 Simultaneous movements
Audible alarm and illuminated indicator lamp (leveling, overload, lowering)
Basket 1,500 mm
CAN bus technology
Dead man pedal
Differential locking
Easy Manager
Emergency stop button in platform and on frame
Fuel gauge with low level indicator
Hom in the platform
Hour meter
Leveling unlocking
Management via engine speed bearing
Manual emergency lowering
Pendular arm
Proportional controls
Protective cover for control panel
Quick access to components
Simplified lift control system
Stop & Go system

Optional 110 or 230V plug with differential circuit breaker Audio warning on all motion Battery cut-off Biodegradable oil Catalytic cleaner Coded anti-start Cold weather protection oil Engine compartment with key lock High capacity starting battery Initial verification report before putting into service Lockable fuel cap Non-marking tyres On-board generator (3,5 or 5 kW) SMS : Safe Man System Safety harness Screen protection on the lower box control Spark arrester Water heater Water predisposition Working light





Head Office

B.P. 249 - 430 rue de l'Aubinière 44150 Ancenis Cedex - France Tel: +33 (0)2 40 09 10 11 - Fax: +33 (0)2 40 09 10 97 www.manitou.com



This publication provides a description of the configuration versions and options for Manitou products, which may differ for equipment. The equipment presented in this brochure may be part of a series, as an option, or it may not be available, depending on the versions. Manitou reserves the right, at any time and without notice, to amend the specifications described and represented. The specifications provided do not bind the manufacturer. For more details, please contact your Manitou agent. This is not a contractually binding document. The presentation of the products is not contractually binding. List of specifications non-exhaustive. The logos as well as the visual identity of the company are owned by Manitou and cannot be used without authorisation. All rights reserved. The photos and diagrams contained in this brochure are only provided for consultation and information purposes.

MANITOU BF SA - Limited company with board of directors - Share capital: 39,668,399 euros - 857 802 508 RCS Nantes