Technical sheet:

MLT-X 732





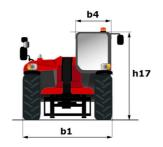
	MLT-X 732 Created on August 10, 2025	at 11.47 Alvi t	
Capacities	Metric		
Max. capacity	Q 3200 kg		
Max. lifting height	h3 6.90 m		
Maximum outreach	3.94 m		
Reach at max. height	0.90 m		
Breakout force with bucket	5770 dah	١	
Weight and dimensions			
Unladen weight (with forks)	6845 kg		
Ground clearance	m4 0.45 m		
Wheelbase	y 2.81 m		
Overall length to carriage (with hitch)	I11 4.74 m		
Overall length to carriage (without hitch)	l3 4.74 m		
Front overhang	1.19 m		
Overall width	b1 2.34 m		
Overall cab width	b4 0.89 m		
Overall height	h17 2.30 m		
Filt-down angle	a5 134°		
Filt-up angle	a4 13 °		
External turning radius (over tyres)	Wa1 3.82 m	70 D24 150A0	
Standard tires	Alliance - A580 - 460/	70 KZ4 139A8	
Drive wheels (front / rear)	2/2		
Steering wheels (front / rear)	2/2		
Performances			
ifting	7.20 s		
owering	5.50 s		
Extension	6.50 s		
Retraction	5.40 s		
Crowd	2.90 s		
Dump	2.80 s		
Engine			
Engine brand	Perkins		
Engine norm	Stage IIIA		
Max. fuel sulphur content	5000 ppn		
Engine model	1104D-44T		
Number of cylinders - Capacity of cylinders	4 - 4400 cm³		
.C. Engine power rating / Power	95 Hp / 70 kW		
Max. torque / Engine rotation	392 Nm @1400 rpm		
Drawbar pull (Laden)	9000 dat	1	
Reversible fan	Option		
Transmission Transmission			
Fransmission type	Torque conv	erter	
Gearbox	Powershut	tle	
Number of gears (forward / reverse)	4 / 4		
Max. travel speed (may vary according to applicable regulations)	27 km/h		
Differential lock	Limited slip differentia	l on front axle	
Parking brake	Manual		
Service brake	Oil-immersed multi-discs o	n front & rear axles	
-lydraulics			
lydraulic pump type	Gear pum	D	
lydraulic flow - Pressure		104 l/min - 250 bar	
Fank capacities	1041/11111 20		
Hydraulic tank capacity	128		
Fuel tank	1201		
Voise and vibration	1201		
	70.40		
loise at driving position (LpA) tested following NF EN 12053 norm	78 dB		
Noise to environment (LwA)	104 dB		
/ibration on hands/arms	< 2.50 m/s²		
Miscellaneous			
Tractor homologation			

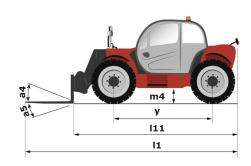
Optional tires tab

	Overall height	Overall width
ALLIANCE - A570 - 17,5 LR24	-	-
MICHELIN - XHA - 15.5 R25 158A2	2.28 m	2.32 m
MICHELIN - POWER CL - 400/80-24 162A8		-

MLT-X 732 - Dimensional drawing

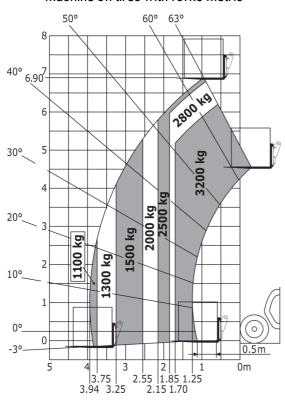






MLT-X 732 - Load chart

Machine on tires with forks Metric







Head Office

B.P. 249 - 430 rue de l'Aubinière 44150 Ancenis Cedex - France Tel: +33 (0)2 40 09 10 11 - Fax: +33 (0)2 40 09 10 97 www.manitou.com



This publication provides a description of the configuration versions and options for Manitou products, which may differ for equipment. The equipment presented in this brochure may be part of a series, as an option, or it may not be available, depending on the versions. Manitou reserves the right, at any time and without notice, to amend the specifications described and represented. The specifications provided do not bind the manufacturer. For more details, please contact your Manitou agent. This is not a contractually binding document. The presentation of the products is not contractually binding. List of specifications non-exhaustive. The logos as well as the visual identity of the company are owned by Manitou and cannot be used without authorisation. All rights reserved. The photos and diagrams contained in this brochure are only provided for consultation and information purposes.

MANITOU BF SA - Limited company with board of directors - Share capital: 39,668,399 euros - 857 802 508 RCS Nantes