Technical sheet:

220 TJ ST5



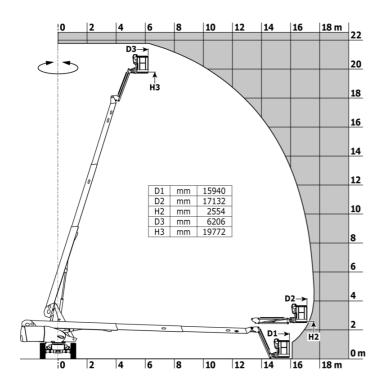


Capacities Working height Platform height	h21 h7	Metric 21.77 m
• •		21 77 m
Platform height	h7	21.77 111
	117	19.77 m
Maximum outreach		17.63 m
Pendular arm rotation (top / bottom)		+69 ° / -66 °
Platform capacity	Q	230 kg
Turret rotation		360 °
Platform rotation (right / left)		90 ° / 90 °
Number of people (indoor / outdoor)		2 / 2
Weight and dimensions		
Platform weight*		11850 kg
Platform dimensions (length x width)	lp / ep	2.10 m x 0.76 m
Floor height (access)	h20	0.39 m
Overall length	1	9.81 m
Overall width	b1	2.48 m
Overall height	h17	2.66 m
Overall length (stowed)	19	7.29 m
Overall height (stowed)	h18 ***	2.72 m
Jib length	l13	2 m
Counterweight offset (turret at 90Ű)	a7	1.35 m
External turning radius	Wa3	6.19 m
Ground clearance at centre of wheelbase	m2	0.13 m
Wheelbase	V	2.80 m
Performances	y	2.00 III
Drive speed - stowed		4.40 km/h
Drive speed - raised		1 km/h
Gradeability		40 %
Permissible leveling		4°
Wheels		4
		Solid Tires Cured-On
Tires type		2 / 2
Drive wheels (front / rear)		2 / 2
Steering wheels (front / rear)		
Braking wheels (front / rear)		0 / 2
Engine/Battery		Verree OTAN/000
Engine brand / model		Yanmar - 3TNV88C
Engine norm		Stage V
I.C. Engine power rating / Power		37 Hp / 27.50 kW
Miscellaneous		
Ground Pressure		18.20 dan/cm2
Hydraulic Pressure		340 bar
Hydraulic tank capacity		94
Fuel tank		72
Noise to environment (LwA)		< 105 dB
Standards compliance		
This machine is in compliance with:		European directives: 2006/42/EC- Machinery (revised EN280:2013) - 2004/108/EC (EMC) - 2006/95/EC (Low voltage)

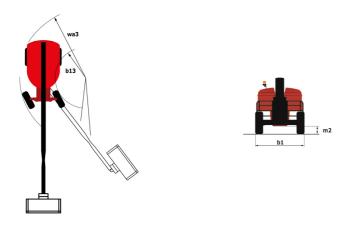
^{*}Varies according to options and standards of the country to which the machine is delivered

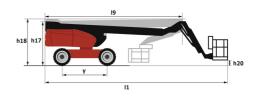
220 TJ ST5 - Load chart

Load Chart for MEWP Metric



220 TJ ST5 - Dimensional drawing






Equipment

Large color screen on turret Leveling unlocking Oscillating front axle Proportional controls Stop & Go system

230V Predisposition 4 simultaneous movements 4 wheel drive Audible alarm and illuminated indicator lamp (leveling, overload, lowering) Backup electrical pump Connected machine Continuous turret rotation Differential locking on rear axle Easy fast slinging system Electronic platform compensation Emergency stop button in platform and on frame Engine mounted on sliding platform Engine with DPF (Diesel Particulate Filter) Front axle with limited slip Fuel gauge with low level indicator Fully galvanized basket with demountable floor Hour meter Integrated diagnostic assistance LED rotating beacon LS pump

Optional 110 or 230V plug with differential circuit breaker Battery blanket Battery cut-off Biodegradable hydraulic oil - Grade 32 Engine Block Heater Engine compartment with key lock Galvanized basket 2.100 mm / 6'11" with lateral door Hydraulic oil for cold temperature Key lock on fuel tank Non marking solid tyres On-board generator (3,5 or 5 kW) Personalized paintwork Remote control for transport Safety kit - Harness + helmet Safety valve Screen protection on the lower box control Secondary Protection System (SPS) Socket 230 V + differential circuit breaker Solid tyres cured-on Spark arrester Turret orientation information Water predisposition Working light





Head Office

B.P. 249 - 430 rue de l'Aubinière 44150 Ancenis Cedex - France Tel: +33 (0)2 40 09 10 11 - Fax: +33 (0)2 40 09 10 97 www.manitou.com



This publication provides a description of the configuration versions and options for Manitou products, which may differ for equipment. The equipment presented in this brochure may be part of a series, as an option, or it may not be available, depending on the versions. Manitou reserves the right, at any time and without notice, to amend the specifications described and represented. The specifications provided do not bind the manufacturer. For more details, please contact your Manitou agent. This is not a contractually binding document. The presentation of the products is not contractually binding. List of specifications non-exhaustive. The logos as well as the visual identity of the company are owned by Manitou and cannot be used without authorisation. All rights reserved. The photos and diagrams contained in this brochure are only provided for consultation and information purposes.

MANITOU BF SA - Limited company with board of directors - Share capital: 39,668,399 euros - 857 802 508 RCS Nantes