Technical sheet:

220 TJ+



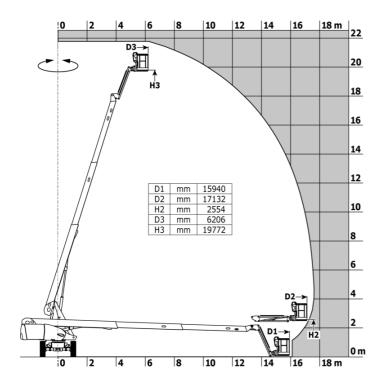


	220 TJ+ Created on May 3, 2024 at 7:07	220 TJ+ Created on May 3, 2024 at 7:07:01 AM UTC	
Capacities	Metric		
Working height	h21 21.74 m		
Floor height (access)	h20 0.39 m		
Platform height	h7 19.74 m		
Max. outreach	17.79 m		
Pendular arm rotation (top / bottom)	+70 ° / -63 °		
Platform capacity	Q 408 kg		
Turret rotation	360 °		
Platform rotation (right / left)	90 ° / 90 °		
Number of people (indoor / outdoor)	3/3		
Weight and dimensions			
Platform weight*	13600 kg		
Platform dimensions (length x width)	lp / ep 2.30 m x 0.90 m		
Overall length	I1 10.06 m		
Overall width	b1 2.48 m		
Overall height	h17 2.66 m		
Overall length (stowed)	19 7.35 m		
Overall height (stowed)	h18 3.03 m		
Jib length	l13 2 m		
Counterweight offset (turret at 90°)	a7 1.34 m		
Counterweight Oversize / Reach	1.35 m		
External turning radius	Wa3 4.40 m		
Ground clearance at centre of wheelbase	m2 0.44 m		
Wheelbase	y 2.80 m		
Performances	y 2.00 III		
Drive speed - stowed	4.90 km/h		
Drive speed - raised	1 km/h		
Gradeability	40 %		
Permissible leveling	4°		
Wheels			
Tires type	Solid Tires Cured-On		
Drive wheels (front / rear)	2 / 2		
Steering wheels (front / rear)	2/2		
Braking wheels (front / rear)	2/2		
Engine/Battery	2/2		
Engine brand / model	Yanmar - 3TNV88C		
Engine norm	Stage V		
I.C. Engine power rating / Power	36.20 Hp / 27.50 kW		
Miscellaneous	30.20 Tip / 27.30 KW		
Ground Pressure	18.20 dan/cm2		
Hydraulic Pressure	400 bar		
Hydraulic tank capacity	400 bar 94 l		
Fuel tank	721		
Noise to environment (LwA)	72 I < 106 dB		
	< 100 dB		
Standards compliance This machine is in compliance with:	European directives: 2006/42/EC- (revised EN280:2013) - 2004/108/ 2006/95/EC (Low voltage	EC (EMC) -	

^{*}Varies according to options and standards of the country to which the machine is delivered

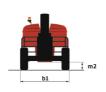
220 TJ+ - Load chart

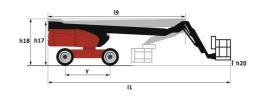
Load Chart for MEWP Metric



220 TJ+ - Dimensional drawing







Equipment

Standard

230V Predisposition

4 simultaneous movements

4 wheel drive

4 wheel steer with crab mode

Audible alarm and illuminated indicator lamp (leveling, overload, lowering)

Backup electrical pump

Basket 2,300 mm

Connected machine

Continuous turret rotation

Differential locking on rear axle

Easy fast slinging system

Electronic platform compensation

Emergency stop button in platform and on frame

Engine mounted on sliding platform

Engine with DPF

Front axle with limited slip

Fuel gauge with low level indicator

Hour meter

Integrated diagnostic assistance

LED rotating beacon

LS pump

Large color screen on turret

Leveling unlocking

Oscillating front axle

Protective cover for control panel

Remote control for transport

Stop & Go system

Turret orientation information

Optiona

110 or 230V plug with differential circuit breaker

Additional storage boxes

Basket 2,300 mm

Battery blanket Battery cut-off

Biodegradable oil

Engine Block Heater

Hydraulic oil heater

Key lock on fuel tank

Key lock on turret cover

Narrow basket 1.80m

Non marking solid tyres

On-board generator (3,5 or 5 kW)

Panel cradle

Pipe cradle

Safety kit - Harness + helmet

Safety valve

Screen protection on the lower box control

Secondary Protection System (SPS)

Socket 230 V + differential circuit breaker

Spark arrester

Special color paints

Water predisposition

Working light





Head Office

B.P. 249 - 430 rue de l'Aubinière 44150 Ancenis Cedex - France Tel: +33 (0)2 40 09 10 11 - Fax: +33 (0)2 40 09 10 97 www.manitou.com



This publication provides a description of the configuration versions and options for Manitou products, which may differ for equipment. The equipment presented in this brochure may be part of a series, as an option, or it may not be available, depending on the versions. Manitou reserves the right, at any time and without notice, to amend the specifications described and represented. The specifications provided do not bind the manufacturer. For more details, please contact your Manitou agent. This is not a contractually binding document. The presentation of the products is not contractually binding. List of specifications non-exhaustive. The logos as well as the visual identity of the company are owned by Manitou and cannot be used without authorisation. All rights reserved. The photos and diagrams contained in this brochure are only provided for consultation and information purposes.

MANITOU BF SA - Limited company with board of directors - Share capital: 39,668,399 euros - 857 802 508 RCS Nantes