Technical sheet :





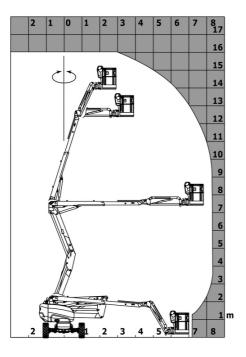


	160 ATJ Cr	тво ат Created on May 6, 2024 at 9:14:56 PM U		
Capacities		Metric		
Vorking height	h21	16.02 m		
Floor height (access)	h20	0.45 m		
Platform height	h7	14.02 m		
Max. outreach		8.30 m		
Dverhang		7.50 m		
Pendular arm rotation (top / bottom)		+65 ° / -59.50 °		
Platform capacity	0	230 kg		
Furret rotation		350 °		
Platform rotation (right / left)		90 ° / 90 °		
Number of people (indoor / outdoor)		2/2		
Weight and dimensions		-7-		
Platform weight*		6160 kg		
Platform dimensions (length x width)	lp / ep	1.80 m x 0.80 m		
Dverall length	ір / ер 1	6.68 m		
Dverall width	b1	2.32 m		
Dverall height	h17	2.32 m		
Overall length (stowed)	19	4.44 m		
Dverall height (stowed)	h18	2.63 m		
Counterweight offset (turret at 90°)	a7	0.22 m		
Counterweight Oversize / Reach	a7	0.22 m		
External turning radius	Wa3	3.75 m		
Ground clearance at centre of wheelbase	m2	0.36 m		
Wheelbase		0.30 m 2.20 m		
Performances	у	2.20 11		
Drive speed - stowed		5 km/h		
Drive speed - raised		1 km/h		
•				
Gradeability		45 % 5 °		
² ermissible leveling Wheels		5		
		From filled		
Tires type		Foam-filled		
Standard tires		834 x 298 mm		
Drive wheels (front / rear)		2/2		
Steering wheels (front / rear)		2/2		
Braking wheels (front / rear)		0 / 2		
Engine/Battery				
Engine brand / model		Kubota - D1105-E4B		
Engine norm		Interim Tier 4, Stage IIIA, Stage V		
.C. Engine power rating / Power		24.50 Hp / 18.50 kW		
Viscellaneous				
Ground Pressure		11.60 dan/cm2		
Hydraulic Pressure		340 bar		
Hydraulic tank capacity		54 I		
Fuel tank		52 I		
Sound level at platform		105 dB		
Noise to environment (LwA)		< 105 dB		
Daily consumption **		4.08 I		

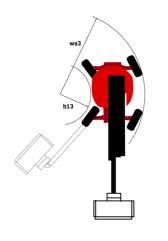
*Varies according to options and standards of the country to which the machine is delivered ** According to "REDUCE cycle" $\,$

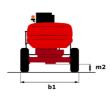
160 ATJ - Load chart

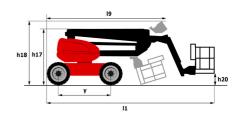
Load Chart for MEWP Metric



160 ATJ - Dimensional drawing







Equipment

	St	and	ard	1
--	----	-----	-----	---

220V predisposition in the platform
4 simultaneous movements
4 wheel drive
4 wheel steer with crab mode
Audible alarm and illuminated indicator lamp (leveling, overload, lowering)
Backup electrical pump
Basket 1,800 mm
CAN bus technology
Dead man pedal
Differential locking on rear axle
Easy Manager
Emergency stop button in platform and on frame
Front axle with limited slip
Fuel gauge with low level indicator
Fully galvanized basket with demountable floor
Hom in the platform
Hour meter
Leveling unlocking
Load sensing pump
Oscillating front axle
Steer and rotate
Stop & Go system

Optional
18" tyres
Battery charger
Battery cut-off
Biodegradable oil
Catalytic cleaner
Coded anti-start
Cold weather protection oil
Continuous turret rotation
Fully galvanized basket 1800mm / 5'11" with lateral door
Galvanized basket 2,100 mm
Highly capacity battery
Lockable fuel cap
On-board generator (3,5 or 5 kW)
Personalized paintwork
Safety hamess
Secondary Protection System (SPS)
Spark arrester
Water heater
Water predisposition
Working headlight in platform



Head Office B.P. 249 - 430 rue de l'Aubinière 44150 Ancenis Cedex - France Tel: +33 (0)2 40 09 10 11 - Fax: +33 (0)2 40 09 10 97 www.manitou.com



This publication provides a description of the configuration versions and options for Manitou products, which may differ for equipment. The equipment presented in this brochure may be part of a series, as an option, or it may not be available, depending on the versions. Manitou reserves the right, at any time and without notice, to amend the specifications described and represented. The specifications provided do not bind the manufacturer. For more details, please contact your Manitou agent. This is not a contractually binding document. The presentation of the products is not contractually binding. List of specifications non-exhaustive. The logos as well as the visual identity of the company are owned by Manitou and cannot be used without authorisation. All rights reserved. The photos and diagrams contained in this brochure are only provided for consultation and information purposes.

MANITOU BF SA - Limited company with board of directors - Share capital: 39,668,399 euros - 857 802 508 RCS Nantes