Technical sheet :





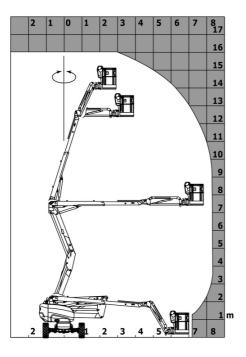


erformances Image: Store of S		160 AT J Cre	ated on 6 May 2024 at 4:47:14 AM UT
index 	Canacities		Metric
box hegin (secses)b74.45 m16/2B714.00 mface oursech8.20 msec oursech7.50 m16/17.50 m16/12.00 kg16/12.00 kg16/12.00 kg16/12.00 kg16/1016/10.00 kg16/10.00 kg16/10.00 kg16/110 kg16/110 kg16/110 kg16/110 kg16/110 kg16/110 kg16/12.20 m16/110 kg16/12.20 m16/110 kg16/12.20 m16/110 kg16/12.20 m16/12.20 m		h21	
fatom notion (by / bottom)h714.02 mfas: outracch8.00 mbeddular motion (by / bottom)92.50 mideom capacity (by / bottom)Q2.30 kgunet totationQ3.00 *ideom capacity (by // t/f)93.00 *indeom capacity (by // t/f)99.00 *indeom capacity (by // t/f)9/f e6.60 a mindeom capacity (by // t/f)106.60 a mindeom capacity (by // t/f)116.63 a mindeom capacity (by // t/f)112.32 mindeom capacity (by // t/f)112.32 mindeom capacity (by // t/f)112.32 mindeom capacity (by // t/f)122.77 mindeom capacity (by // t/f)120.22 mindeom capacity (by // t/f)1211 m/hindeom capacity (by // t/f)1211 m/hindeom capacity (by // t/f)1211 m/hindeom capacity (by // t/f)1211 m/h <td></td> <td></td> <td></td>			
fac. onesh.8.30 mwebasig			
websage7.50 mendular am retaion (top / bettom)07.50 minform capacity (top / bettom)0220 kgumet rotation0350 * 0attam metaion (tipk / if vift)07.00 mtumber of ecople (ndoor / outoo)2 / 2 n2 / 2 ninform weight*16.650 kgtafform metaion (temph x width)12.32 ntafform metaion (temph x width)12.32 nweall height (towed)116.658 nweall height (towed)102.32 nweall height (towed)132.33 nweall height (towed)132.63 nunternedity (towed)370.02 nweall height (towed)370.02 nunternedity (towed)383.75 nunternedity (towed)383.75 nunternedity (towed)383.75 nunternedity (towed)383.75 nunternedity (towed)383.75 nunternedity (towed)38	-	117	
netwishin (tep / bottom) </td <td></td> <td></td> <td></td>			
farform costorQ2020 kgJatom costor350 *Jatom costor350 *Jatom costor2 / 2Jatom costor2 / 2Jatom costor2 / 2Jatom costor10Jatom costor10Jatom costor10Jatom costor11Jatom costor12Jatom costor12 </td <td>-</td> <td></td> <td></td>	-		
unit traditionSelectionSelectionlation matision (nght /tell)90 ' 90 'lation matision (nght /tell)2 / 2 /lation matision (nght /tell)2 / 2 /lation matision (nght /tell)10lation matision (nght /tell)11lation matision (nght /tell)12verail height (nght /tell)10verail height (nght /tell)10verail height (nght /tell)12verail height (nght /tell)12lation matisity /tell12lation matisity /		0	
factor restation (right / left)90 * / 90 *lumber of people (indee / outdor)2 / 2lumber of people (indee / outdor)2 / 2laform weight*16.66 mlaform weight*116.66 mverall weight116.65 mverall weight112.32 mverall weight112.32 mverall height (stowed)194.44 mverall height (stowed)194.44 mverall height (stowed)70.22 mounterweight fortsize / Rach103.37 sverall height (stowed)870.22 mounterweight fortsize / Rach103.37 sverall weight addisWad3.75 mviound cleanance at cente of wheelbase90.36 mvite speed - taised1010vite speed - taised1010vite speed - taised1415 %weight forter all1516 % %weight speed - taised1416 % %weight speed - taised16 % %16 % %weight speed - taised<		ų	-
unubes of peeple (indear / outdoor)2 / 2klipht and (interations6klipht and (interations (length x widh)1p / epstaform dinerations (length x widh)1p / epverail length1dwerail kliphtb12.32 mverail length (stored)1pverail length (stored)1pverail length (stored)1pverail length (stored)1pverail length (stored)1pverail length (stored)1pounterweight for star / Reach2pounterweight for star / Reach2pstaf and methelese2pounterweight for star / Reach2pstaf and methelese2pstaf and methelese2pstaf and methelese2pfor star / St			
Kelph and dimensions Kelph Gild of Magnetic Mathematican Mathematim Mathmatematim Mathematican Mathematican Mathmatematican Mathem			
farform weight*file6160 kglafdrm dimensions (length x width)lp / ep1.80 m x 0.80 mvall ength consistent (length x 0.80 m, x 0.80			272
fadiom dimensions (length x width)ip / ep1.80 m x 0.80 mverall length116.68 mverall lengthbit2.32 mverall length (stowed)194.44 mverall length (stowed)1182.63 mverall length (stowed)1182.63 mconterweigh (versice / Reach70.22 mvonterweigh (versice / Reach100.22 mversite / Reach100.22 mvonterweigh (versice / Reach100.22 mversite / Reach100.22 mversite / Reach100.22 mversite / Reach100.20 mversite / Reach1010versite / Reach1010versite / Reach1010versite / Reach1011 km/hversite / Reach1011 km/hversite / Reach1011 km/hversite / Reach1021/2versite / R			6160 km
wearl leighII6.68 mwearl widhb12.22 mwearl leighb172.37 mwearl leigh (stowed)194.44 mwearl leigh (stowed)194.44 mwearl leigh (stowed)194.44 mounterweigh (stowed)192.03 mounterweigh (stowed)102.20 mounterweigh (stowed)m20.22 mounterweigh (stowed)m20.22 mounterweigh (stowed)m20.22 mounterweigh (stowed)m20.22 mounterweigh (stowed)m20.22 mounterweigh (stowed)m20.22 mwearl leighm20.22 mwearl leighm210.03 mwearl leighm210.04 m/hwearl leighm310.04 m/hwearl leighm310.04 mwearl leighm310.04 m <td></td> <td></td> <td></td>			
bitbit2.32 mweall heighth172.32 mweall height (stowed)94.44 mweall height (stowed)94.44 mweall height (stowed)h182.63 mconterweight Orset (urst a 0°)a70.22 mconterweight Orset (urst a 0°)a70.22 mconterweight Orset (urst a 0°)a70.22 mconterweight Orset (wealbasewa33.75 mconterweight Orset (area can can can can can can can can can ca			
weakh172.37 mweakip4.44 mweakip4.44 mweakip4.44 mweakh182.33 mcounterweight offset (turet at 90°)a70.22 mcounterweight Oversiz / Reachwa33.75 mcounterweight Oversiz / ReachWa33.75 mcounterweight Oversiz / Reachwa33.75 mcounterweight Oversiz / Reachwa33.75 mcounterweight Oversiz / Reachm20.36 mcounterweight Statusm20.36 mcounterweight Oversiz / Reachm20.36 mchelbasem20.36 mcounterweight Statusm20.36 mchelbaseg0.45 %emissible levelingStatus5 %helbfoot5 %helbasefoot5 %helbaseg2 / 2catadities2 / 22rise byfoot2 / 2rise byfoot2 / 2rise byg2 / 2rise bygg <td>5</td> <td></td> <td></td>	5		
weal lengh (stowed)194.44 mweall lengh (stowed)182.63 mweall heigh (stowed)a70.22 ncounterweigh for (unct at off)0.22 m0.02 mcounterweigh for (unct at off)Wa33.75 mcounterweigh for (unct at off)Wa33.75 mcounterweigh of wheelbaseWa33.75 mcounterweigh of wheelbaseWa33.75 mcounterweigh of wheelbaseMa20.06 mwheelbasey2.20 mefformanceY2.20 mwis speed - stasedS. Km/h1wis speed - stasedS1.6 M/hwis speed - stasedS1.6 M/hwheels (font / rear)S5.* Gwheels (font / rear)2.52.2 / 2reins wheels (font / rear)2.4 Min3.4 X 298 mmwheels (font / rear)2.4 Min2.2 / 2reins wheels (font / rear)2.4 Min2.2 / 2reins wheels (font / rear)S2.2 / 2reins wheels (font / rear)S2.2 / 2reins wheels (font / rear)S2.2 / 2reins wheels (font / rear)S3.4 X 298 mmreins wheels (font /			
Number Descriptionh182.63 mcounterweight offset (ture 14 90°)a70.22 mcounterweight offset (ture 14 90°)a70.22 mcounterweight offset (ture 14 90°)Wa33.75 mcounterweight offset (ture 14 90°)Ma3.75 mcounterweight offset (ture 14 90°)S.Km/h1.81 9.81 9.81 9.81 9.81 9.81 9.81 9.81	•		
aa0.22 mcounterweight Oresize / ReachWa30.22 mktemal tuning radiusWa33.75 mcound clearace at centre of wheelbaseWa33.75 my2.20 m2.20 mwheelbasey2.20 mwire speed - sisedy2.20 mrive speed - sisedy5 km/hindeebeling			
counterweight Oversize / Reach00.22 mtetmal turning radiusWa33.75 miound clearance at centre of wheelbasem20.36 mincelbasem20.36 mheelbasey2.20 mtrif wise speed - stowedsS km/hire speed - stowedsS km/hire speed - stoweds45 %ire speed - stoweds45 %ire speed - stoweds5 °thelbases5 °thelbases5 °thelbases5 °thelbases5 °thelbases834 × 298 mmtire shypes834 × 298 mmtire shypes834 × 298 mmtire shypes2 / 2 ctaking wheels (front / rear)s2 / 2 ctaking wheels (front / rear)s30 / 2 / 2taking wheels (front / rear)s1 Km/htopie power rating / Powers1 Km/htire stope power rating / Powers340 bartire stope power r			
xtenal tuning radiusWa33.75 mtoroud clearance at centre of wheelbasem20.36 mtheelbasey2.20 mtheelbasey2.20 mefformancess1trive speed - sisedS km/htrive speed - sised (from / rear)S km/htrive wheels (from / rear)S km/hngine brand / modelKubota - D1105 E48ngine normKubota - D1105 E48ngine normKubota - D1105 E48tiscell mouseS kubota - D1105 E48 <t< td=""><td></td><td>а7</td><td></td></t<>		а7	
nund clearance at centre of wheelbase m2 0.36 m wheelbase y 2.20 m efformances y 2.20 m wifewise peed - raised Skm/h Skm/h rive speed - raised Skm/h Skm/h rive speed - raised Skm/h Skm/h raideability Skm/h Skm/h remissible leveling S* S* freed Skm/h Skm/h rive speed - raised Skm/h Skm/h raideability Skm/h Skm/h remissible leveling S* S* freed Skm/h Skm/h raideability Skm/h Skm/h readeability Skm/h Skm/h			
y2.20 meffomancesIeffomancesItrive speed - stowed raisedS km/hinvise speed - raisedI km/hadaebilityItrive speed - raisedS km/hemissible levelingS *theseS *	-		
erformances Finances Simple Simple		m2	
rive sped - stowed is speed - raised -	Vheelbase	у	2.20 m
rive speel - raised in km/h iradeability in the speed - raised in	Performances		
rade billy45 %emissible leveling5°theels5°theelsFoam-filledtires type834 x 298 mmtandard tires834 x 298 mmtrive wheels (front / rear)2 / 2teering wheels (front / rear)2 / 2raking wheels (front / rear)0 / 2rgline/Mattery10 / 2ngine hord / model10 / 2ngine norm10 / 2c. Engine power rating / Power2 / 24.50 kJWtisellaneous11.60 dan/cm2tigoud Pressure340 baruoud Pressure340 baruoud Pressure340 baruoud Pressure340 baruoud Pleva Liplatform54 luoud Pleva Liplatform54 luoud Pleva Liplatform54 lto be environment (LWA)105 dB	Drive speed - stowed		5 km/h
emissible leveling 5°)rive speed - raised		1 km/h
Interesting Interm Filled tandard tires 834 x 298 mm tandard tires 834 x 298 mm trive wheels (front / rear) 2 / 2 teering wheels (front / rear) 2 / 2 raking wheels (front / rear) 0 / 2 ngine/Battey 0 / 2 ngine/Battey 10 / 2 ngine hrand / model Kubota - D1105-E4B ngine norm Kubota - D1105-E4B round Pressure 11 As tage V C. Engine power rating / Power 24.50 Hp / 18.50 kW fiseellaneous 11.60 dan/cm2 round Pressure 340 bar tydraulic tank capacity 52 l uel tank 52 l ound level at platform 52 l toise to environment (LwA) <105 dB	Gradeability		
ires type for the set of the set	Permissible leveling		5 °
tadadr tires (front / rear) (2 / 2 teering wheels (front / rear) (2 / 2 taking wheels (front / rear) (Vheels		
rive wheels (front / rear) teering wheels (front / rear) taking wheels (fr	ïres type		Foam-filled
teering wheels (front / ran) raking wheels (front / raking wheels (fro	Standard tires		834 x 298 mm
raking wheels (front / rear) ngine /Battery ngine /Battery ngine brand / model ngine norm C. Engine power rating / Power tiscellaneous round Pressure tound Pressure tydraulic Pressure tydraulic tank capacity uel tank ound level at platform t(LwA) tiscellaneous tound Pressure t(LwA) tou	rive wheels (front / rear)		2 / 2
ngine/Battery Kubota - D1105-E4B ngine brand / model Kubota - D1105-E4B ngine norm 11terim Tier 4, Stage IIIA, Stage V C. Engine power rating / Power 24.50 Hp / 18.50 kW tiscellaneous 11.60 dan/cm2 tround Pressure 340 bar tydraulic Pressure 340 bar tydraulic tank capacity 52 l uel tank 52 l ound level at platform 52 l toise to environment (LwA) <105 dB	teering wheels (front / rear)		2 / 2
ngine brand / modelKubota - D1105-E4Bngine normInterim Tier 4, Stage IIIA, Stage VC. Engine power rating / Power24.50 Hp / 18.50 kWtiscellaneous11.60 dan/cm2iround Pressure340 bartydraulic rank capacity1uel tank52 lound level at platform1toise to environment (LwA)	raking wheels (front / rear)		0 / 2
ngine norm C. Engine power rating / Power tiscellaneous tiscellaneous tound Pressure tydraulic Pressure uel tank cound level at platform tound Level a	ingine/Battery		
C. Engine power rating / Power 24.50 Hp / 18.50 kW tiscellaneous 11.60 dan/cm2 tround Pressure 340 bar tydraulic Pressure 340 bar tydraulic tank capacity 52 l ound level at platform 52 l toise to environment (LwA) <105 dB	ingine brand / model		Kubota - D1105-E4B
C. Engine power rating / Power 24.50 Hp / 18.50 kW tiscellaneous 11.60 dan/cm2 tround Pressure 340 bar tydraulic Pressure 340 bar tydraulic tank capacity 52 l ound level at platform 52 l toise to environment (LwA) <105 dB	ingine norm		Interim Tier 4, Stage IIIA, Stage V
tiscellaneous International (International (Internaticttttttttttttttttttttttttttttttttttt	C. Engine power rating / Power		24.50 Hp / 18.50 kW
invand Pressure 11.60 dan/cm2 tydraulic Pressure 340 bar tydraulic tank capacity 54 l uel tank 52 l ound level at platform 105 dB loise to environment (LwA) < 105 dB	<i>A</i> iscellaneous		
ydraulic Pressure 340 bar ydraulic tank capacity 54 l uel tank 52 l ound level at platform 105 dB loise to environment (LwA) <105 dB	Fround Pressure		11.60 dan/cm2
Vydraulic tank capacity 54 l uel tank 52 l ound level at platform 105 dB loise to environment (LwA) <105 dB			
uel tank 52 l ound level at platform 105 dB loise to environment (LwA) <105 dB			
ound level at platform 105 dB loise to environment (LwA) < 105 dB			
loise to environment (LwA) < 105 dB			
	•		
	. ,		

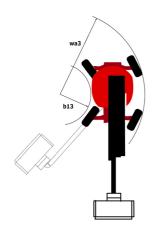
*Varies according to options and standards of the country to which the machine is delivered ** According to "REDUCE cycle" $\,$

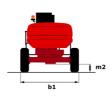
160 ATJ - Load chart

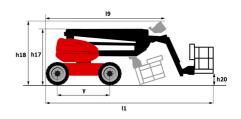
Load Chart for MEWP Metric



160 ATJ - Dimensional drawing







Equipment

	Standard
	220V predisposition in the platform
	4 simultaneous movements
	4 wheel drive
	4 wheel steer with crab mode
	Audible alarm and illuminated indica
	Backup electrical pump

	Audible alarm and illuminated indicator lamp (leveling, overload, lowering)
	Backup electrical pump
	Basket 1,800 mm
	CAN bus technology
	Dead man pedal
	Differential locking on rear axle
	Easy Manager
	Emergency stop button in platform and on frame
	Front axle with limited slip
	Fuel gauge with low level indicator
	Fully galvanized basket with demountable floor
	Hom in the platform
	Hour meter
	Leveling unlocking
	Load sensing pump
	Oscillating front axle
	Steer and rotate
	Stop & Go system

Optional
18" tyres
Battery charger
Battery cut-off
Biodegradable oil
Catalytic cleaner
Coded anti-start
Cold weather protection oil
Continuous turret rotation
Fully galvanized basket 1800mm / 5'11" with lateral door
Galvanized basket 2,100 mm
Highly capacity battery
Lockable fuel cap
On-board generator (3,5 or 5 kW)
Personalized paintwork
Safety hamess
Secondary Protection System (SPS)
Spark arrester
Water heater
Water predisposition
Working headlight in platform



Head Office B.P. 249 - 430 rue de l'Aubinière 44150 Ancenis Cedex - France Tel: +33 (0)2 40 09 10 11 - Fax: +33 (0)2 40 09 10 97 www.manitou.com



This publication provides a description of the configuration versions and options for Manitou products, which may differ for equipment. The equipment presented in this brochure may be part of a series, as an option, or it may not be available, depending on the versions. Manitou reserves the right, at any time and without notice, to amend the specifications described and represented. The specifications provided do not bind the manufacturer. For more details, please contact your Manitou agent. This is not a contractually binding document. The presentation of the products is not contractually binding. List of specifications non-exhaustive. The logos as well as the visual identity of the company are owned by Manitou and cannot be used without authorisation. All rights reserved. The photos and diagrams contained in this brochure are only provided for consultation and information purposes.

MANITOU BF SA - Limited company with board of directors - Share capital: 39,668,399 euros - 857 802 508 RCS Nantes