Technical sheet:

# 80 VJR





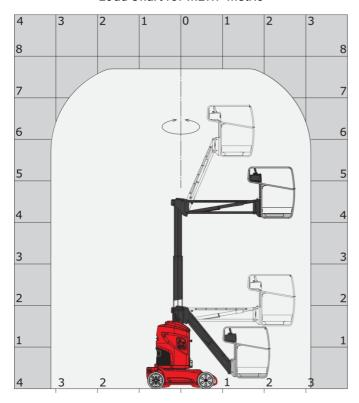


	80 VJR Created	BOVJR Created on November 21, 2024 at 6:55 PM UT	
Capacities		Metric	
Working height	h21	7.65 m	
Platform height	h7	5.65 m	
Max. outreach		3.24 m	
verhang		4.23 m	
endular arm rotation (top / bottom)		+62 ° / 51 °	
latform capacity	Q	200 kg	
urret rotation		350 °	
lumber of people (indoor / outdoor)		2/1	
Veight and dimensions		•	
latform weight*		2250 kg	
latform dimensions (length x width)	lp / ep	1.11 m x 0.93 m	
loor height (access)	h20	0.47 m	
Iverall length	I1	2.95 m	
verall width	b1	0.99 m	
Overall height	h17	1.99 m	
ib length	113	1.61 m	
Counterweight offset (turret at 90Ű)	a7	0.09 m	
	a/		
Counterweight Oversize / Reach	W-O	0.10 m	
xtemal tuming radius	Wa3	2.09 m	
round clearance with pothole guards deployed	m6	0.02 m	
round clearance under pothole protection	m6	0.03 m	
fround clearance at centre of wheelbase	m2	0.09 m	
Vheelbase	у	1.20 m	
Performances			
Trive speed - stowed		4.50 km/h	
Orive speed - raised		0.65 km/h	
Gradeability		25 %	
Permissible leveling		2 °	
Vheels			
ires type		Solid non-marking tires	
tandard tires		410 x 130 mm	
rive wheels (front / rear)		0 / 2	
teering wheels (front / rear)		2 / 0	
raking wheels (front / rear)		0 / 2	
ingine/Battery			
lectric engine power rating		2 x 1.50 kW	
lectric lift pump		3 kW	
lumber of hydraulic pump / Capacity of hydraulic pump		2 x 4.20 cm³	
attery voltage		24 V	
lattery capacity		250 Ah	
n-board charger (V / A)		24 V / 30 A	
fiscellaneous			
umber of cycles with STD Battery (HIRD)		32	
round Pressure		11.10 dan/cm2	
ydraulic Pressure		140 bar	
lydraulic tank capacity		22	
loise to environment (LwA)		< 70 dB	
fibration on hands/arms		< 0.50 m/s²	
Standards compliance		2.23 1110	
This machine is in compliance with:		European directives: 2006/42/EC- Machinery (revised EN280:2013) - 2004/108/EC (EMC) - 2006/95/EC (Low voltage)	

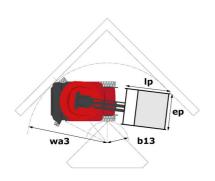
<sup>\*</sup>Varies according to options and standards of the country to which the machine is delivered

### 80 VJR - Load chart

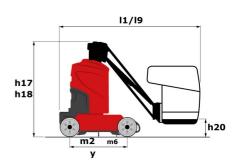
#### Load Chart for MEWP Metric



80 VJR - Dimensional drawing







## **Equipment**

Standard
Audible alarm and illuminated indicator lamp (leveling, overload, lowering)
Battery charge indicator lamp
CAN bus technology
Emergency stop button in platform and on frame
Fixed pothole protection
Fork pockets
Hour meter
Integrated charger
Integrated diagnostic assistance
Manual emergency lowering
Negative-type braking on rear wheels
Non-marking rubber tyres
Pendular arm
Proportional controls
Slinging and securing rings
Tool box in platform
Traction battery
lace floor basket

Optional
110 or 230V plug with differential circuit breaker
230V Predisposition
Biodegradable oil
Cold weather protection oil
Lights
Maintenance-free battery
Personalized paintwork
SMS : Safe Man System
Safety hamess
Working light





#### **Head Office**

B.P. 249 - 430 rue de l'Aubinière 44150 Ancenis Cedex - France Tel: +33 (0)2 40 09 10 11 - Fax: +33 (0)2 40 09 10 97 www.manitou.com



This publication provides a description of the configuration versions and options for Manitou products, which may differ for equipment. The equipment presented in this brochure may be part of a series, as an option, or it may not be available, depending on the versions. Manitou reserves the right, at any time and without notice, to amend the specifications described and represented. The specifications provided do not bind the manufacturer. For more details, please contact your Manitou agent. This is not a contractually binding document. The presentation of the products is not contractually binding. List of specifications non-exhaustive. The logos as well as the visual identity of the company are owned by Manitou and cannot be used without authorisation. All rights reserved. The photos and diagrams contained in this brochure are only provided for consultation and information purposes.

MANITOU BF SA - Limited company with board of directors - Share capital: 39,668,399 euros - 857 802 508 RCS Nantes