Technical sheet:

# 80 VJR



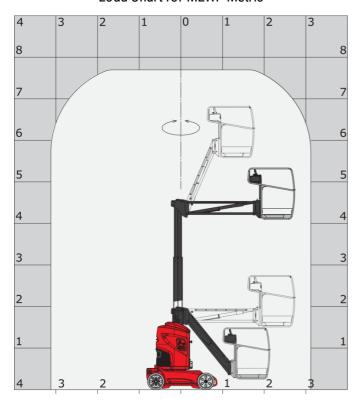


	80 VJR CI	eated on May 20, 2024 at 1:12:51 PM UTC
Capacities		Metric
Working height	h21	7.65 m
Floor height (access)	h20	0.47 m
Platform height	h7	5.65 m
Max. outreach		3.24 m
Overhang		4.23 m
Pendular arm rotation (bottom)		+-70 °
Platform capacity	Q	200 kg
Turret rotation		350 °
Number of people (indoor / outdoor)		2 / 1
Weight and dimensions		
Platform weight*		2250 kg
Platform dimensions (length x width)	lp / ep	1.11 m x 0.93 m
Overall length	l1	2.95 m
Overall width	b1	0.99 m
Overall height	h17	1.99 m
Jib length	113	1.50 m
Counterweight offset (turret at 90°)	a7	0.09 m
Counterweight Oversize / Reach	u,	0.10 m
External turning radius	Wa3	2.09 m
Ground clearance with pothole guards deployed	m6	0.02 m
Ground clearance at centre of wheelbase	m2	0.02 m
Wheelbase	У	1.20 m
Performances	y	1.20 111
Drive speed - stowed		4.50 km/h
Drive speed - raised		0.65 km/h
Gradeability		25 %
Permissible leveling		23 % 2 °
Wheels		2
Tires type		Solid non-marking tires
Standard tires		410 x 130 mm
Drive wheels (front / rear)		0 / 2
Steering wheels (front / rear)		2/0
- · · · · · · · · · · · · · · · · · · ·		0 / 2
Braking wheels (front / rear) Engine/Battery		0 / 2
Electric engine power rating		2 x 1.50 kW
Electric Pump		3 kW
·		2 x 4.20 cm <sup>3</sup>
Number of hydraulic pump / Capacity of hydraulic pump		2 x 4.20 cm²
Battery voltage		24 V 250 Ah
Battery capacity		
Integrated charger / charger		24 V / 30 A
Miscellaneous		32
Number of cycles with STD Battery (HIRD)		32 11.10 dan/cm2
Ground Pressure		
Hydraulic Pressure		140 bar
Hydraulic oil tank capacity		22
Vibration on hands/arms		< 2.50 m/s <sup>2</sup>
Standards compliance		
This machine is in compliance with:		European directives: 2006/42/EC- Machinery (revised EN280:2013) - 2004/108/EC (EMC) - 2006/95/EC (Low voltage)

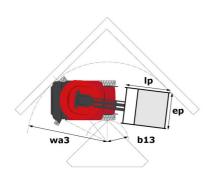
<sup>\*</sup>Varies according to options and standards of the country to which the machine is delivered

### 80 VJR - Load chart

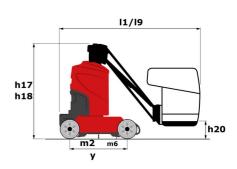
#### Load Chart for MEWP Metric



80 VJR - Dimensional drawing







## **Equipment**

Standard
Audible alarm and illuminated indicator lamp (leveling, overload, lowering)
Battery charge indicator lamp
CAN bus technology
Emergency stop button in platform and on frame
Fixed pothole protection
Fork pockets
Hour meter
Integrated charger
Integrated diagnostic assistance
Manual emergency lowering
Negative-type braking on rear wheels
Non-marking rubber tyres
Pendular arm
Proportional controls
Slinging and securing rings
Tool box in platform
Traction battery
lace floor basket

	Optional
	110 or 230V plug with differential circuit breaker
	230V Predisposition
	Biodegradable oil
	Cold weather protection oil
	Lights
	Maintenance-free battery
	Personalized paintwork
	SMS : Safe Man System
	Safety hamess
	Working light





#### **Head Office**

B.P. 249 - 430 rue de l'Aubinière 44150 Ancenis Cedex - France Tel: +33 (0)2 40 09 10 11 - Fax: +33 (0)2 40 09 10 97 www.manitou.com



This publication provides a description of the configuration versions and options for Manitou products, which may differ for equipment. The equipment presented in this brochure may be part of a series, as an option, or it may not be available, depending on the versions. Manitou reserves the right, at any time and without notice, to amend the specifications described and represented. The specifications provided do not bind the manufacturer. For more details, please contact your Manitou agent. This is not a contractually binding document. The presentation of the products is not contractually binding. List of specifications non-exhaustive. The logos as well as the visual identity of the company are owned by Manitou and cannot be used without authorisation. All rights reserved. The photos and diagrams contained in this brochure are only provided for consultation and information purposes.

MANITOU BF SA - Limited company with board of directors - Share capital: 39,668,399 euros - 857 802 508 RCS Nantes