Technical sheet:

MLA 6-65 H-Z





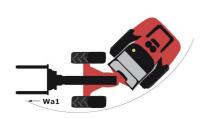
	MLA 6-65 H-Z Greated on April 30, 2024 at 4.36.14 AW (
Capacities	Metric
Static tipping load with bucket (straight)	2907 kg
Static tipping load with bucket (full turn)	2230 kg
Static tipping load with forks (straight)	2259 kg
Static tipping load with forks (full turn)	1778 kg
Max. height of bucket pivot point	h35 3.32 m
Max. lifting height (below forks)	h3 3.13 m
Breakout force with bucket	5743 daN
Weight and dimensions	07 10 dd.11
Unladen weight (with forks) with 4-post canopy	4150 kg
Unladen weight (with forks)	4309 kg
Wheelbase	y 2.01 m
Overall width of 4 posts canopy	b22 1.28 m
Overall cab width	b4 1.28 m
Overall height with FOPS removed and ROPS folded	h36 1.98 m
Overall height with 4 posts canopy	h38 2.47 m
Overall height with cab	h17 2.47 m
·	a4 45°
Filt-up angle	
Tilt-down angle	a5 45° a19 45°
Articulation angle	
Overall width less bucket	b1 1.65 m
Overall length - Less Bucket	12 4.26 m
Ground clearance	m4 0.37 m
Engine 	, and the second se
Engine brand	Yanmar
Engine model	4TNV98CT_PGWL1
Engine norm	Stage IIIB
Number of cylinders / Capacity of cylinders	4 - 3300 cm³
.C. Engine power rating / Power	65 Hp / 48.50 kW
Max. torque / Engine rotation	280 Nm / 1560 rpm
Engine cooling system	2 radiators water + hydraulic oil
Transmission Transmission	
Fransmission type	Hydrostatic
Number of gears (forward / reverse)	2/2
Max. travel speed (may vary according to applicable regulations)	30 km/h
Fravel speed (laden)	20 km/h
Differential lock	Front and rear locking of the machine
Parking brake	Manual Manual
lydraulics	
lydraulic pump type	Gear pump
lydraulic flow - Pressure	70 I/min / 200 bar
ligh-Flow Option (I/min)	100 l/min
Orive hydraulic system pressure	420 bar
ank capacities	
lydraulic oil	74
Fuel tank	95 I
Noise and vibration	
/ibration to whole hand/arm	< 2.50 m/s ²
Miscellaneous	
Safety cab homologation	ROPS - FOPS level 1 cab

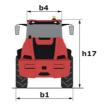
Options / Finishing

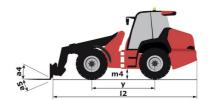
S: Standard / O: Optional / -: Not available

	Essential	Classic	Premium
Lifting function			
Attachment hydraulic line	S	S	S
Boom suspension	0	0	S
Hydraulic attachment locking	S	•	S
Operator station			
Adjustable and telescopic steering column	S	S	S
Air suspension seat		0	S
Canopy	S	-	-
Closed cab with heating	-	S	S
Floor mat	S	S	S
Tuner car radio (50 W)	<u> </u>	S	S
Motorization/Power			
Continuous flow hydraulics	S	S	S
Hand throttle	S	S	S
Self cleaning air prefilter	S	S	S
Speed control	0	0	S
Third speed	0	0	S
Lighting			
Complete road lighting	0	S	S
Flat Led Rotating Beacon	0	0	0
Front and rear LED work lights on cab (x4 : 2 front + 2 rear)	0	0	S
Front and rear work lights on cab (x4)	\$	S	-

MLA 6-65 H-Z - Dimensional drawing











Head Office

B.P. 249 - 430 rue de l'Aubinière 44150 Ancenis Cedex - France Tel: +33 (0)2 40 09 10 11 - Fax: +33 (0)2 40 09 10 97 www.manitou.com



This publication provides a description of the configuration versions and options for Manitou products, which may differ for equipment. The equipment presented in this brochure may be part of a series, as an option, or it may not be available, depending on the versions. Manitou reserves the right, at any time and without notice, to amend the specifications described and represented. The specifications provided do not bind the manufacturer. For more details, please contact your Manitou agent. This is not a contractually binding document. The presentation of the products is not contractually binding. List of specifications non-exhaustive. The logos as well as the visual identity of the company are owned by Manitou and cannot be used without authorisation. All rights reserved. The photos and diagrams contained in this brochure are only provided for consultation and information purposes.

MANITOU BF SA - Limited company with board of directors - Share capital: 39,668,399 euros - 857 802 508 RCS Nantes