Technical sheet:

MT 1033 EASY




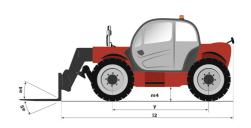


	MT 1033 EASY Created on July 3, 2025 at 9:07	PIVIL
Capacities	Metric	
Max. capacity	3300 kg	
Max. lifting height	9.98 m	
Maximum outreach	7.15 m	
Breakout force with bucket	5330 daN	
Weight and dimensions		
Overall length to carriage	l11 4.93 m	
Overall width	b1 2.33 m	
Overall height	h17 2.30 m	
Wheelbase	y 2.69 m	
Ground clearance	m4 0.45 m	
Overall cab width	b4 0.89 m	
Filt-up angle	a4 12 °	
Filt-down angle	a5 114°	
•	Wa1 3.80 m	
External turning radius (over tyres)		
Jnladen weight (with forks)	7790 kg	
Overall weight	7790 kg	
Fires type	Pneumatic	
Standard tires	Alliance 400/80 - 24 - 162A8	
Forks length / width / section	I / e / s 1200 mm x 125 mm x 45 mm	
Performances		
ifting	6.70 s	
Lowering	5.40 s	
Extension	13.60 s	
Retraction	8.70 s	
Crowd	2.70 s	
Dump	2.30 s	
Engine		
Engine brand	Deutz	
Engine norm	Stage V, Tier 4 final	
Engine model	TD 3.6 L	
Number of cylinders / Capacity of cylinders	4 - 3621 cm³	
.C. Engine power rating - Power	75 Hp / 55.40 kW	
Max. torque / Engine rotation	340 Nm @ 1600 rpm	
Drawbar pull (Laden)	8580 daN	
Transmission		
Transmission type	Torque converter	
Number of gears (forward / reverse)	4 / 4	
Max. travel speed	24.90 km/h	
Max. travel speed (may vary according to applicable regulations)	25 km/h	
Parking brake	Manual	
	Oil-immersed multi-discs braking on from	nt & roo
Service brake	axles	.ii ox ie a
-lydraulics		
	Gear pump	
Hydraulic flow / Pressure	92.70 l/min-250 bar	
Fank capacities		
Engine oil	10	
Hydraulic oil	128	
lydraulic tank capacity	10	
euel tank	120	
	1201	
Voice and vibration	70.15	
loise at driving position (LpA)	79 dB	
Noise to environment (LwA)	104 dB	
/ibration on hands/arms	< 2.50 m/s²	
Miscellaneous		
Steering wheels (front / rear)	2/2	
Drive wheels (front / rear)	2/2	
Safety / Cab certification	Standard EN 15000 / Cabin ROPS - FOPS	level 2

MT 1033 easy - Dimensional drawing

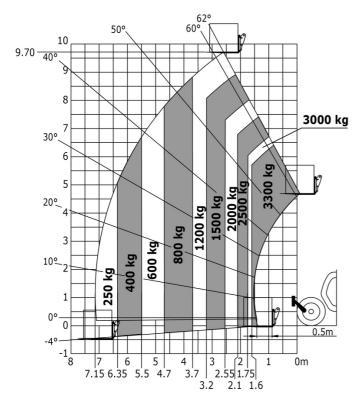




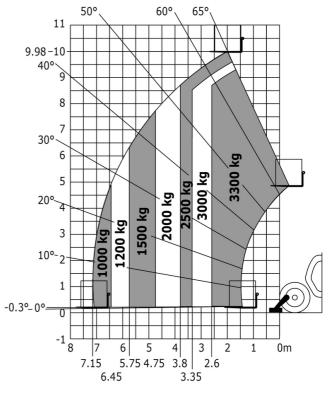


MT 1033 easy - Load chart

Machine on tires with forks Metric



Machine on lowered stabilisers with forks Metric







Head Office

B.P. 249 - 430 rue de l'Aubinière 44150 Ancenis Cedex - France Tel: +33 (0)2 40 09 10 11 - Fax: +33 (0)2 40 09 10 97 www.manitou.com



This publication provides a description of the configuration versions and options for Manitou products, which may differ for equipment. The equipment presented in this brochure may be part of a series, as an option, or it may not be available, depending on the versions. Manitou reserves the right, at any time and without notice, to amend the specifications described and represented. The specifications provided do not bind the manufacturer. For more details, please contact your Manitou agent. This is not a contractually binding document. The presentation of the products is not contractually binding. List of specifications non-exhaustive. The logos as well as the visual identity of the company are owned by Manitou and cannot be used without authorisation. All rights reserved. The photos and diagrams contained in this brochure are only provided for consultation and information purposes.

MANITOU BF SA - Limited company with board of directors - Share capital: 39,668,399 euros - 857 802 508 RCS Nantes