Technical sheet:

# 220 TJ-XP



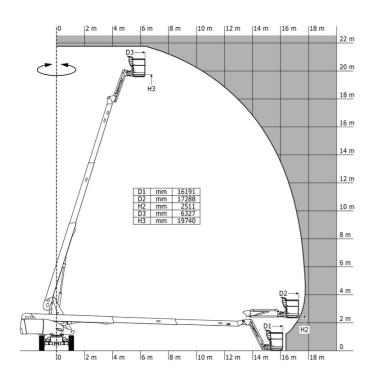


	<b>220 TJ-XP</b> Created on May 12, 2024 at 6:59:11 A	M UT
Capacities	Metric	
Working height	h21 21.74 m	
Floor height (access)	h20 0.39 m	
Platform height	h7 19.74 m	
Max. outreach	17.78 m	
Pendular arm rotation (top / bottom)	+70 ° / -63 °	
Platform capacity	Q 350 kg	
Turret rotation	360 °	
Platform rotation (right / left)	90°/90°	
Number of people (indoor / outdoor)	3/3	
Weight and dimensions		
Platform weight*	13600 kg	
Platform dimensions (length x width)	lp / ep 2.30 m x 0.90 m	
Overall length	I1 10.05 m	
Overall width	b1 2.48 m	
Overall height	h17 2.52 m	
Overall length (stowed)	19 7.35 m	
Overall height (stowed)	h18 3.03 m	
Jib length	l13 2 m	
Counterweight Oversize / Reach	1.34 m	
External turning radius	Wa3 4.40 m	
Ground clearance at centre of wheelbase	m2 0.44 m	
Wheelbase	y 2.80 m	
Performances	, <u> </u>	
Drive speed - stowed	5.40 km/h	
Drive speed - raised	1 km/h	
Gradeability	40 %	
Permissible leveling	4 °	
Wheels		
Tires type	Solid Tires Cured-On	
Drive wheels (front / rear)	2/2	
Steering wheels (front / rear)	2/2	
Braking wheels (front / rear)	2/2	
Engine/Battery		
Engine brand / model	Kubota - V1505.E3B	
Engine norm	Stage IIIA	
I.C. Engine power rating / Power	35 Hp / 26.20 kW	
Miscellaneous		
Ground Pressure	18.30 dan/cm2	
Hydraulic Pressure	400 bar	
Hydraulic tank capacity	941	
Fuel tank	721	
Noise to environment (LwA)	< 107 dB	
Vibration on hands/arms	< 0.50 m/s <sup>2</sup>	
Daily consumption **	7.981	
Standards compliance	7.301	
This machine is in compliance with:	European directives: 2006/42/EC- Machi (revised EN280:2013) - 2004/108/EC (EN 2006/95/EC (Low voltage)	

<sup>\*</sup>Varies according to options and standards of the country to which the machine is delivered \*\* According to "REDUCE cycle"

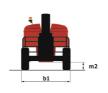
### 220 TJ-XP - Load chart

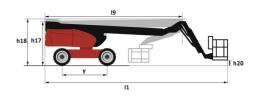
### Load Chart for MEWP Metric



## 220 TJ-XP - Dimensional drawing







# **Equipment**

#### 230V Predisposition 4 simultaneous movements 4 wheel steer with crab mode Audible alarm and illuminated indicator lamp (leveling, overload, lowering) Backup electrical pump Basket 2,300 mm Continuous turret rotation Differential locking on rear axle Electronic platform compensation Emergency stop button in platform and on frame Engine mounted on sliding platform Fuel gauge with low level indicator Integrated diagnostic assistance Oscillating front axle Protective cover for control panel Rear axle with limited slip differential Remote control for transport

Optional	
110 or 230V plug with differential circuit breaker	
Additional storage boxes	
Basket 1,800 mm	
Battery cut-off	
Biodegradable oil	
Catalytic cleaner	
Cold weather protection oil	
Key lock on fuel tank	
Key lock on turret cover	
On-board generator (3,5 or 5 kW)	
Panel support kit	
SMS : Safe Man System	
Safety hamess	
Screen protection on the lower box control	
Spark arrester	
Special color paints	
Tube support kit	
Water predisposition	
Working light	





#### **Head Office**

B.P. 249 - 430 rue de l'Aubinière 44150 Ancenis Cedex - France Tel: +33 (0)2 40 09 10 11 - Fax: +33 (0)2 40 09 10 97 www.manitou.com



This publication provides a description of the configuration versions and options for Manitou products, which may differ for equipment. The equipment presented in this brochure may be part of a series, as an option, or it may not be available, depending on the versions. Manitou reserves the right, at any time and without notice, to amend the specifications described and represented. The specifications provided do not bind the manufacturer. For more details, please contact your Manitou agent. This is not a contractually binding document. The presentation of the products is not contractually binding. List of specifications non-exhaustive. The logos as well as the visual identity of the company are owned by Manitou and cannot be used without authorisation. All rights reserved. The photos and diagrams contained in this brochure are only provided for consultation and information purposes.

MANITOU BF SA - Limited company with board of directors - Share capital: 39,668,399 euros - 857 802 508 RCS Nantes